COVID-19

ONGOING LIVING UPDATE OF COVID-19 THERAPEUTIC OPTION

Summary of Evidence Rapid Review, 6 May 2021







Ongoing Living Update of COVID-19 Therapeutic Options: Summary of Evidence. Rapid Review, 6 May 2021

PAHO/IMS/EIH/COVID-19/21-015

© Pan American Health Organization, 2021

Some rights reserved. This work is available under the Creative Commons AttributionNonCommercial-ShareAlike 3.0 IGO license (CC BY-NC-SA 3.0 IGO; https:// creativecommons.org/licenses/by-nc-sa/3.0/igo).

Under the terms of this license, this work may be copied, redistributed, and adapted for noncommercial purposes, provided the new work is issued using the same or equivalent Creative Commons license and it is appropriately cited, as indicated below. In any use of this work, there should be no suggestion that the Pan American Health Organization (PAHO) endorses any specific organization, product, or service. Use of the PAHO logo is not permitted.

All reasonable precautions have been taken by PAHO to verify the information contained in this publication. However, the published material is being distributed without warranty of any kind, either expressed or implied. The responsibility for the interpretation and use of the material lies with the reader. In no event shall PAHO be liable for damages arising from its use.

Disclaimer

This document includes the results of a rapid systematic review of current available literature. The information included in this review reflects the evidence as of the date posted in the document. In recognition of the fact that there are numerous ongoing clinical studies, PAHO will periodically update this review and corresponding recommendations as new evidence becomes available.





Contents

Executive summaryiv
Backgroundiv
Summary of evidenceiv
Key findingsxvii
Changes since previous editionxx
Concluding remarksxxi
Hallazgos clave xxii
Cambios respecto a la anterior versiónxvv
Conclusionesxxvii
Systematic review of therapeutic options for treatment of COVID-19
Background 1
Methods 1
Search strategy2
Study selection2
Inclusion criteria2
Living evidence synthesis 2
Results 4
Studies identified and included4
Risk of bias5
Main findings10
Full description of included studies
Appendix 1. Summary of findings tables165
References





Executive summary Background

The urgent need for evidence on measures to respond to the COVID-19 pandemic had led to a rapid escalation in numbers of studies testing potential therapeutic options. The vast amount of data generated by these studies must be interpreted quickly so that physicians have the information to make optimal treatment decisions and manufacturers can scale-up production and bolster supply chains. Moreover, obtaining a quick answer to the question of whether or not a particular intervention is effective can help investigators involved in the many ongoing clinical trials to change focus and pivot to more promising alternatives. Since many physicians are currently using treatments that rely on compassionate-use exemptions or off-label indications to treat patients with COVID-19, it is crucial that they have access to the most up-to-date research evidence to inform their treatment decisions.

To address this evidence gap, we compiled the following database of evidence on potential therapeutic options for COVID-19. We hope this information will help investigators, policy makers, and prescribers navigate the flood of relevant data to ensure that management of COVID-19, at both individual and population levels, is based on the best available knowledge. We will endeavor to continually update this resource as more research is released into the public space.

Summary of evidence

Tables 1 and 2, which divide the total group of identified studies into randomized (Table 1) and non-randomized (Table 2) designs, indicate the primary outcome measures used for each investigation and the level of certainty. Table 3, below, summarizes the status of evidence for the 110 potential therapeutic options for COVID-19 for which studies were identified through our systematic review.



Table 1. List of RCTs of interventions for COVID-19 with primary outcome measures and certainty (n=290)

HybridyscripterHybridyHybrid	Intervention		Overall number of studies including the intervention, n=		Invasive mechanical ventilation (n of studies)	Symptom resolution (n of studies)	Prevention of infection (n of studies)	Adverse events (n of studies)	Hospitalization (n of studies)
ChandersplaneNEW16308744Facjanar/ MaxNEW166666Facjanar/ MaxNEW16666111 <td>Hydroxychloroquine or Chloroquine</td> <td>NEW</td> <td>41</td> <td>11</td> <td>8</td> <td>7</td> <td>4 (*)</td> <td>12</td> <td>4</td>	Hydroxychloroquine or Chloroquine	NEW	41	11	8	7	4 (*)	12	4
GlaconcisheNEW1616161616Lopace RichardNEW133332333 <t< td=""><td>Ivermectin</td><td>NEW</td><td>28</td><td>4 (*)</td><td>3</td><td>2 (*)</td><td>4</td><td>4</td><td>1</td></t<>	Ivermectin	NEW	28	4 (*)	3	2 (*)	4	4	1
FixpiprimNEW1001000 <t< td=""><td>Convalecent plasma</td><td>NEW</td><td>16</td><td>3 (*)</td><td>8</td><td>7</td><td></td><td>4</td><td></td></t<>	Convalecent plasma	NEW	16	3 (*)	8	7		4	
Lapmach ColonationNEW1333211<	Glucocorticoids	NEW	15	12	6	5		6	
Toolsadowi / Oscillation indexistEWII	Favipiravir	NEW	14	5	4	1(*)		1	1
Skalaving in Linging in Lin	Lopinavir-Ritonavir	NEW	13	3	3			2	1
Additury Network BondsirtNetwork BondsirtSolution 	Tocilizumab	NEW	11	8	8	4		8	
AdditoryingNEW6666666Rendering6563000	Sofosbuvir +/- Daclatasvir or ledipasvir		9	1(*)	1(*)	5			
Muthach6211ModeRendexior621213TreeNEW621211Shrhaire Hybridish4332111Cochine433211111Cochine4333211 <td< td=""><td>Azithromycin</td><td>NEW</td><td>8</td><td>4</td><td>3</td><td>3</td><td></td><td>1</td><td></td></td<>	Azithromycin	NEW	8	4	3	3		1	
ZacNEW621211MG333 <td></td> <td></td> <td>6</td> <td>2</td> <td>1</td> <td>1</td> <td></td> <td></td> <td></td>			6	2	1	1			
ZacNEW621211MG333 <td></td> <td></td> <td>6</td> <td>5 (#)</td> <td>5</td> <td>3</td> <td></td> <td>3</td> <td></td>			6	5 (#)	5	3		3	
Underon/shoreSSS<	Zinc	NEW	6		1	2		1	
Underon/shoreSSS<	MG		5		2				
Brankenlydochode I <td></td> <td></td> <td></td> <td></td> <td></td> <td></td> <td></td> <td></td> <td></td>									
Code/secondCode/seco				2	1	2	1	1	
Index out of bal-iNEWImage and set of								1	1
NaxondeNEWIII									
Namo C444661ACEs or APBs (restment)33331ACEs or APBs (restment)333331Accagulars (funcadas or fuldos)312311 <td></td> <td>NEW</td> <td></td> <td></td> <td></td> <td></td> <td></td> <td>2</td> <td>2</td>		NEW						2	2
Vanin DII </td <td></td> <td></td> <td></td> <td></td> <td></td> <td></td> <td></td> <td>2</td> <td>2</td>								2	2
ACEla oxARDs (reatinging)33266777 <th7< th="">77777</th7<>					1	2		1	
Anicagulati (intermediate of il dec)33 <td></td> <td></td> <td></td> <td></td> <td>2</td> <td></td> <td></td> <td>-</td> <td>1</td>					2			-	1
Banknimah3102000ACEs ordingtophation2220000ACEs ordingtophationNW22000 <td></td> <td></td> <td></td> <td></td> <td>2</td> <td></td> <td></td> <td>2 (٨)</td> <td></td>					2			2 (٨)	
Mesonical discription333344						2			1
ACHe orthusionNEW222122122Discinic22112211 <t< td=""><td></td><td></td><td></td><td></td><td></td><td></td><td></td><td></td><td></td></t<>									
BandeninhNEW2212012Lettronnide200					2				
Dustorie2333333Nacot/cyteire211211<								2	
Lehnonido2366<		INC.VV		2	1			2	
Nackycyteine233333Omepa-3 faty acids2344444Onoe23414444Procalide(s)23412111						1			
Conce21111Docone2211111Procaluido22111111Sankunab2211 <t< td=""><td></td><td></td><td></td><td>4</td><td>4</td><td></td><td></td><td>4</td><td></td></t<>				4	4			4	
Ozore22234444Proskluide211 <t< td=""><td></td><td></td><td></td><td></td><td>1</td><td></td><td></td><td></td><td></td></t<>					1				
Produktion2111111Sarkunako22112111 <td></td> <td></td> <td></td> <td></td> <td></td> <td></td> <td></td> <td></td> <td></td>									
Saitunab 2 2 1 1 0 Sterick (nhaled) 2 0 1 2 0 1 Symic-MDP 1 1 1 0 0 1 Annanium chloide 1 1 1 0 0 1 Ananiana 1 1 1 0 0 1 Aprepitant 1 1 1 1 1 1 </td <td></td> <td></td> <td>-</td> <td></td> <td></td> <td></td> <td></td> <td>1</td> <td></td>			-					1	
Stenich (haled)21121119mT-MDP11					1				1
9mTr-MDP1111111Amakina11 <t< td=""><td></td><td></td><td></td><td>2</td><td>1</td><td></td><td></td><td>1</td><td></td></t<>				2	1			1	
Amonium chloride I <td></td> <td></td> <td>-</td> <td></td> <td>1</td> <td>2</td> <td></td> <td></td> <td>1</td>			-		1	2			1
Ankainra 1 1 1 1 1 1 Aprepirat 1 1 1 1 1 1 Arbenisinin 1 <			1						
ApepiantII </td <td></td> <td></td> <td>1</td> <td>1</td> <td>1</td> <td></td> <td></td> <td></td> <td></td>			1	1	1				
AtenisininIIIIIIAppiniIIIIIIIAuxoraII </td <td></td> <td></td> <td>1</td> <td>1</td> <td>1</td> <td>1</td> <td></td> <td>1</td> <td></td>			1	1	1	1		1	
Aspin111111Auvora1111111Avjptadi11111111Azvudine111			1						
AxoraII			1			1		1	
AviptadiIIIIIIAzvidneIII <t< td=""><td></td><td></td><td>1</td><td>1</td><td>1</td><td></td><td></td><td></td><td></td></t<>			1	1	1				
AzvudineII </td <td></td> <td></td> <td>1</td> <td>1</td> <td>1</td> <td></td> <td></td> <td></td> <td></td>			1	1	1				
BaloxavirImage: state of the servinabImage: state o			1	1		1		1	
Banlanivinab + etesevinab11			1						
BCG I			1						
Bioven 1 <td></td> <td></td> <td>1</td> <td></td> <td></td> <td>1</td> <td></td> <td>1</td> <td></td>			1			1		1	
Canostat mesilateNEW1111111CERC-002111111111Choroquine nasal drops111			1						
CERC-0211 <td></td> <td></td> <td></td> <td></td> <td></td> <td></td> <td></td> <td></td> <td></td>									
Chloroquine nasal drops I I I I I I Clarithromycin I I I I I I ClGa 325 I I I I I I Cofactors I I I I I I Darunari-Cobicistat I I I I I I Electrolyzed saline I I I I I I Finamium I I I I I I Febuxostat I I I I I I Fluxosamine I I I I I I Honey + Nigella sativa NEW I I I I I Honey + Nigella sativa NEW I I I I I I altitut I I I I I I I altitut I I I I I I		NEW	1		1	1			
Clarithromycin I I I I I ClG8-325 I I I I I Cofactors I I I I I Darunavir-Cobicistat I I I I I Electrolyzed saline I I I I I Finditine NEW I I I I I Febuxostat I I I I I I Fluvoxamine I I I I I I Honey + Nigella sativa NEW I I I I I Horey + Nigella sativa NEW I I I I I I catibant I I I I I I			1	1				1	
CIGB-32 1 1 1 1 1 Cofactors 1 1 1 1 1 1 Daruvir-Cobicistat 1 1 1 1 1 1 1 Electrolyzed saline 1			1						
Cofactors 1 Image: Construction of the sector of the sect			1						
Darunavir-Cobicistat I			1			1			
Electrolyzed saline 1			1			1		1	
Enisamium I I I I I Famidine NEW 1 1 I I I Febuxostat I I I I I I Fluxoxamie I I I I I I Helium (inhaled) I I I I I I Hove + Nigella sativa NEW I I I I I Hyperbaric oxygen I I I I I I I catibant I I I I I I I catibant I I I I I I	Darunavir-Cobicistat		1						
Famodidine NEW 1	Electrolyzed saline		1	1		1			1
Febuxostat I	Enisamium		1			1			
Fluvoxamine 1 1 1 1 Heium (inhaled) 1 1 1 1 Honey + Nigella sativa NEW 1 1 1 Hyperbaric oxygen 1 1 1 1 I catibant 1 1 1 1 i C1e/K 1 1 1 1	Famotidine	NEW	1	1					
Helium (inhaled) I	Febuxostat		1						1
Honey + Nigella sativa NEW 1 <td>Fluvoxamine</td> <td></td> <td>1</td> <td>1</td> <td>1</td> <td></td> <td></td> <td>1</td> <td>1</td>	Fluvoxamine		1	1	1			1	1
Hyperbaric oxygen 1 1 1 1 Icatibant 1 1 1 1 iC1e/K 1 1 1 1	Helium (inhaled)		1						
Hyperbaric oxygen 1 1 1 1 Icatibant 1 1 1 1 iC1e/K 1 1 1 1	Honey + Nigella sativa	NEW	1	1		1			
Icatibant 1			1	1	1	1			
iC1e/K 1 1 1			1	1					
			1	1					
	IFN-alpha2b + IFN-gamma		1						



IFX-1		1	1				1
INM005 (equine antibodies)		1	1	1	1		1
Interferon beta-1b		1	1	1	1		
Interferon beta-1a (inhaled)		1	1	1	1		1
Interferon gamma		1					
Interferon kappa + TFF2		1	1				1
lota-Carrageenan		2	1				2 1
Itolizumab		1	1	1			1
KB109		1	1		1		1
Lactococcus Lactis (intranasal)	NEW	1			1		1
Lenzilumab	NEW	1	1	1			1
Levamizole		1			1		1
Lincomecin		1					
Mavrilimumab		1	1	1	1		1
Melatonin		1	1		1		
Metisoprinol		1					
Molnupiravir		1					1
Nasal hypertonic saline		1			1		
Neem (Azadirachta Indica A. Juss)	NEW	1				1	
Nitric oxide	NEW	1	1	1			1
Novaferon		1					
Otilimab	NEW	1	1				1
Peg-IFN alfa		1			1		
Peg-IFN lambda		1					1
PNB001 (CCK-A antagonist)	NEW	1	1		1		
Povidone iodine	NEW	1	1				1 1
Progesterone		1	1	1			1
Prolectin-M		1	1	1			1
Propolis		1	1	1	1		
Pyridostigmine	NEW	1	1	1	1		1
Querceritin		1	1		1		
Ramipril		1	1			1	
Recombinant Super-Compound IFN		1	1		1		
REGN-COV2 (Regeneron)		1	1	1			1
Regdanvimab		1			1		1 1
Ribavirin		1					
Ribavirin + Interferon beta-1b		1					
Ruxolitinib		1			1		
rhG-CSF		1	1		1		1
Sofosbuvir/ledipasvir		1	1	1	1		1
Statins		1	1	1			
Sulodexide		1	1	1			1 1
TD-0903 (inhaled JAK-inhibitor)		1	1				1
Telmisartan		1	1	1			
Thalidomide		1	1	1			1
Triazavirin		1	1		1		1
XAV-19 (swine polyclonal antibodies)	NEW	1	1				1
			1				

a-Lippic acid 1 1 1 (*) Based on low risk of bias subgroup of studies; (#) Inconsistent results between included studies. Beigel et al. informed mortality reduction with remdesivir while WHO SOLIDARITY found no significant differences. Pooled estimates show a small non-statitically significant mortality reduction (RR 0.95, 95%Cl 0.83 - 1.08); (*) Major bleeding

	GRADE High- Moderate certainty	GRADE Low certainty
Beneficial effect		
No significant effect		
Harmfull effect		
Uncertain effect		
No evidence or no estimable effect		





Table 2. List of non-RCTs of interventions for COVID-19 with primary outcome measures and certainty (n=7)

Intervention	Overall number of studies including the intervention	Mortality (n of studies)	Mechanical ventilation (n of studies)	Symptom resolution (n of studies)	Prevention of infection (n of studies)	Adverse events (n of studies)
NSAID	7	7				
	GRADE High- Moderate certaint	y	GRADE Low certainty			
Beneficial effect						
No significant effect						
Harmfull effect						
Uncertain effect						
No evidence or no estimable effect						

Table 3. Summary of findings on potential therapeutic options for COVID-19 (n=110), as of 6 May 2021

	Intervention	Summary of findings
1	99mTc-MDP	Uncertainty in potential benefits and harms. Further research is needed.
2	Ammonium chloride	Uncertainty in potential benefits and harms. Further research is needed.
3	ACEIs or ARBs	Continuing ACEIS or ARBs in patients with COVID-19 may not increase mortality nor mechanical ventilation requirements
4	Anakinra	Anakinra may not improve time to symptom resolution. It is uncertain if it affects mortality, mechanical ventilation requirements or increases severe adverse events. Further research is needed.
5	Anticoagulants	There are specific recommendations on the use of antithrombotic agents ⁸ for thromboprophylaxis in hospitalized patients with COVID-19. Regarding the best thromboprophylactic scheme, anticoagulants in intermediate (i.e enoxaparin 1mg/kg a day) or full dose (i.e enoxaparin 1mg/kg twice a day) probably does not decrease mortality in comparison with prophylactic dose (i.e enoxaparin 40mg a day). Anticoagulants in intermediate or full dose may decrease venous thromboembolic events but increase major bleeding in comparison with prophylactic dose.
6	Aprepitant	Uncertainty in potential benefits and harms. Further research is needed.



ion KEGAN GIVE RATE Americas

	Intervention	Summary of findings
7	Artemisinin	Uncertainty in potential benefits and harms. Further research is needed.
8	Aspirin	Uncertainty in potential benefits and harms. Further research is needed.
9	Auxora	Uncertainty in potential benefits and harms. Further research is needed.
10	Aviptadil	Uncertainty in potential benefits and harms. Further research is needed.
11	Azithromycin	Azithromycin probably does not reduce mortality or mechanical ventilation and does not improve time to symptom resolution.
12	Azvudine	Uncertainty in potential benefits and harms. Further research is needed.
13	Baricitinib	Baricitinib probably reduces mortality and time to symptom resolution. Certainty of the evidence was moderate because of risk of bias.
14	Baloxavir	Uncertainty in potential benefits and harms. Further research is needed.
15	Bamlanivimab (monoclonal antibody)	Bamlanivimab probably does not significantly improve time to symptom resolution. It is uncertain if it affects mortality, mechanical ventilation requirements or increases severe adverse events. Further research is needed.
16	Bamlanivimab + etesevimab (monoclonal antibodies)	Bamlanivimab + etesevimab probably does not significantly improve time to symptom resolution. It is uncertain if it affects mortality, mechanical ventilation requirements or increases severe adverse events. Further research is needed.
17	BCG	Uncertainty in potential benefits and harms. Further research is needed.
18	Bioven	Uncertainty in potential benefits and harms. Further research is needed.



	Intervention	Summary of findings
19	Bromhexine hydrochloride	Uncertainty in potential benefits and harms. Further research is needed.
20	Camostat mesilate	Uncertainty in potential benefits and harms. Further research is needed.
21	CERC-002	Uncertainty in potential benefits and harms. Further research is needed.
22	Chloroquine nasal drops	Uncertainty in potential benefits and harms. Further research is needed.
23	CIGB-325	Uncertainty in potential benefits and harms. Further research is needed.
24	Clarithromycin	Uncertainty in potential benefits and harms. Further research is needed.
25	Cofactors (L-carnitine, N- acetylcysteine, nicotinamide, serine)	Uncertainty in potential benefits and harms. Further research is needed.
26	Colchicine	Colchicine may reduce mortality, mechanical ventilation requirements and hospitalizations in non-severe recently diagnosed patients. Certainty of the evidence was low because of imprecision.
27	Convalescent plasma	Convalescent plasma probably does not reduce mortality nor significantly reduces mechanical ventilation requirements or improves time to symptom resolution with moderate certainty of the evidence. Infusion related severe adverse events are probably exceptional.
28	Darunavir-cobicistat	Uncertainty in potential benefits and harms. Further research is needed.
29	Dutasteride	Uncertainty in potential benefits and harms. Further research is needed.
30	Electrolyzed saline	Uncertainty in potential benefits and harms. Further research is needed.



	Intervention	Summary of findings
-		
31	Enisamium	Uncertainty in potential benefits and harms. Further research is needed.
32	Famotidine	Uncertainty in potential benefits and harms. Further research is needed.
33	Favipiravir	Favipiravir may not reduce mortality nor mechanical ventilation requirements and it probably does not improve time to symptom resolution.
34	Febuxostat	Uncertainty in potential benefits and harms. Further research is needed.
35	Fluvoxamine	Uncertainty in potential benefits and harms. Further research is needed.
36	Helium (inhaled)	Uncertainty in potential benefits and harms. Further research is needed.
37	Honey + Nigella Sativa	Uncertainty in potential benefits and harms. Further research is needed.
38	Hydroxychloroquine and chloroquine	Hydroxychloroquine or chloroquine probably does not reduce mortality, invasive mechanical ventilation nor significantly improves time to symptom resolution with moderate certainty. When used prophylactically in persons exposed to COVID-19 it may not significantly reduce the risk of infection. However, certainty of the evidence is low because of risk of bias and imprecision. HCQ/CQ may also be associated with a small increase in severe adverse events.
39	Hyperbaric oxygen	Uncertainty in potential benefits and harms. Further research is needed.
40	lcatibant/iC1e/K	Uncertainty in potential benefits and harms. Further research is needed.
41	IFX-1	Uncertainty in potential benefits and harms. Further research is needed.
42	INM005 (polyclonal fragments of equine antibodies)	Uncertainty in potential benefits and harms. Further research is needed.





	Intervention	Summary of findings
43	Interferon alpha-2b and Interferon gamma	Uncertainty in potential benefits and harms. Further research is needed.
44	Interferon beta-1a	IFN beta-1a probably does not reduce mortality nor invasive mechanical ventilation requirements. Inhaled interferon beta-1a may improve time to symptom resolution.
45	Interferon beta-1b	Uncertainty in potential benefits and harms. Further research is needed.
46	Interferon gamma	Uncertainty in potential benefits and harms. Further research is needed.
47	Interferon kappa and TFF2	Uncertainty in potential benefits and harms. Further research is needed.
48	lota-Carrageenan	Uncertainty in potential benefits and harms. Further research is needed.
49	Itolizumab	Uncertainty in potential benefits and harms. Further research is needed.
50	Ivermectin	Although pooled estimates suggest significant benefits with ivermectin, included studies methodological limitations and a small overall number of events results in very low certainty of the evidence. Based on the results reported by the only four RCTs classified as low risk of bias, ivermectin may not significantly reduce mortality and probably does not improve time to symptom resolution. Further research is needed to confirm or discard those findings.
51	Intravenous immunoglobulin	Uncertainty in potential benefits and harms. Further research is needed.
52	KB109	Uncertainty in potential benefits and harms. Further research is needed.
53	Lactococcus Lactis (intranasal)	





	Intervention	Summary of findings
54	Leflunomide	Uncertainty in potential benefits and harms. Further research is needed.
55	Lenzilumab	Lenzilumab may reduce mortality and mechanical ventilation requirements in severe patients. However certainty of the evidence is low because of imprecision. Further research is needed.
56	Levamisole	Uncertainty in potential benefits and harms. Further research is needed.
57	Lincomycin	Uncertainty in potential benefits and harms. Further research is needed.
58	Lopinavir-ritonavir	Lopinavir-ritonavir probably does not reduce mortality with moderate certainty. Lopinavir-ritonavir may not be associated with a significant increase in severe adverse events. However, the certainty is low because of risk of bias and imprecision.
59	Mavrilimumab	Uncertainty in potential benefits and harms. Further research is needed.
60	Melatonin	Uncertainty in potential benefits and harms. Further research is needed.
61	Mesenchymal stem-cell transplantation	Uncertainty in potential benefits and harms. Further research is needed.
62	Molnupiravir	Uncertainty in potential benefits and harms. Further research is needed.
63	Mouthwash	Uncertainty in potential benefits and harms. Further research is needed.
64	N-acetylcysteine	Uncertainty in potential benefits and harms. Further research is needed.





	Intervention	Summary of findings
65	Nasal hypertonic saline	Uncertainty in potential benefits and harms. Further research is needed.
66	Neem (Azadirachta Indica A. Juss)	Uncertainty in potential benefits and harms. Further research is needed.
67	Nitazoxanide	Uncertainty in potential benefits and harms. Further research is needed.
68	Nitric oxide	Uncertainty in potential benefits and harms. Further research is needed.
69	Novaferon	Uncertainty in potential benefits and harms. Further research is needed.
70	Non-steroidal anti- inflammatory drugs (NSAIDs)	Current best evidence suggests no association between NSAID consumption and COVID-19 related mortality. However, certainty of the evidence is very low because of risk of bias. Further research is needed.
71	Omega-3 fatty acids	Uncertainty in potential benefits and harms. Further research is needed
72	Otilimab	Uncertainty in potential benefits and harms. Further research is needed
73	Ozone	Uncertainty in potential benefits and harms. Further research is needed.
74	Peg-interferon alfa	Uncertainty in potential benefits and harms. Further research is needed.
75	Peg-interferon lamda	Uncertainty in potential benefits and harms. Further research is needed.
76	Pentoxifylline	Uncertainty in potential benefits and harms. Further research is needed.



	Intervention	Summary of findings
77	PNB001 (CCK-A antagonist)	Uncertainty in potential benefits and harms. Further research is needed.
78	Povidone iodine (nasal spray)	Uncertainty in potential benefits and harms. Further research is needed.
79	Progesterone	Uncertainty in potential benefits and harms. Further research is needed
80	Prolectin-M	Uncertainty in potential benefits and harms. Further research is needed
81	Propolis	Uncertainty in potential benefits and harms. Further research is needed
82	Proxalutide	Proxalutide may improve time to symptom resolution. However certainty of the evidence is low because of risk of bias. Further research is needed.
83	Pyridostigmine	Uncertainty in potential benefits and harms. Further research is needed
84	Quercetin	Uncertainty in potential benefits and harms. Further research is needed
85	Ramipril	Uncertainty in potential benefits and harms. Further research is needed.
86	Recombinant super- Compound Interferon	Uncertainty in potential benefits and harms. Further research is needed.
87	REGN-COV2 (Regeneron)	Uncertainty in potential benefits and harms. Further research is needed.
88	Regdanvimab	Regdanivimab may improve time to symptom resolution in mild to moderate patients. Its effects on mortality and mechanical ventilation are uncertain. Further research is needed.



	Intervention	Summary of findings
89	Remdesivir	Remdesivir may slightly reduce mortality and improve time to symptom resolution without significantly increasing the risk of severe adverse events. However, the certainty is low because of risk of bias and imprecision.
90	rhG-CSF (in patients with lymphopenia)	Uncertainty in potential benefits and harms. Further research is needed.
91	Ribavirin	Uncertainty in potential benefits and harms. Further research is needed.
92	Ribavirin + Interferon beta-1b	Uncertainty in potential benefits and harms. Further research is needed.
93	Ruxolitinib	Uncertainty in potential benefits and harms. Further research is needed.
94	Sarilumab	Sarilumab may reduce mortality and mechanical ventilation requirements. However, the certainty is low because of imprecision and inconsistency.
95	Sofosbuvir +/- daclatasvir or ledipasvir	Sofosbuvir with or without daclatasvir or ledipasvir may not reduce mortality nor mechanical ventilation requirements and it probably does not improve time to symptom resolution. Further research is needed to confirm these findings.
96	Statins	Uncertainty in potential benefits and harms. Further research is needed.
97	Steroids	Steroids reduce mortality and probably reduce invasive mechanical ventilation requirements in patients with severe COVID-19 infection with moderate certainty. Steroids may not significantly increase the risk of severe adverse events.
98	Steroids (inhaled)	Inhaled steroids may improve time to symptom resolution and may decrease hospitalizations. Further research is needed.





	Intervention	Summary of findings
99	Sulodexide	Uncertainty in potential benefits and harms. Further research is needed.
100	TD-0903 (inhaled JAK- inhibitor)	Uncertainty in potential benefits and harms. Further research is needed.
101	Telmisartan	Uncertainty in potential benefits and harms. Further research is needed.
102	Thalidomide	Uncertainty in potential benefits and harms. Further research is needed.
103	Tocilizumab	Tocilizumab may not reduce mortality but probably reduces mechanical ventilation requirements without possibly increasing severe adverse events.
104	Triazavirin	Uncertainty in potential benefits and harms. Further research is needed.
105	Umifenovir	Uncertainty in potential benefits and harms. Further research is needed.
106	Vitamin C	Uncertainty in potential benefits and harms. Further research is needed.
107	Vitamin D	Uncertainty in potential benefits and harms. Further research is needed.
108	XAV-19 (swine glyco- humanized polyclonal antibodies)	Uncertainty in potential benefits and harms. Further research is needed.
109	Zinc	Uncertainty in potential benefits and harms. Further research is needed.
110	α-Lipoic acid	Uncertainty in potential benefits and harms. Further research is needed.



Key findings

• **Therapeutic options:** More than 200 therapeutic options or their combinations are being investigated in more than 1,700 clinical trials. In this review, we examined 110 therapeutic options.

• Steroids: The body of evidence on steroids, which includes twelve RCTs, shows that low or moderate dose treatment schemes (RECOVERY trial dose was 6 mg of oral or intravenous preparation once daily for 10 days) are probably effective in reducing mortality in patients with severe COVID-19 infection. These results remained robust after including studies in which patients with acute respiratory distress syndrome (ARDS) secondary to alternative etiologies (not COVID-19 related) were randomized to steroids or placebo/no steroids.

• **Remdesivir:** In the WHO SOLIDARITY trial, remdesivir resulted in little or no effect on overall mortality, initiation of ventilation and duration of hospital stay among hospitalized patients. When combining those findings with those from four other RCTs, remdesivir may slightly reduce mortality and invasive mechanical ventilation requirements and may improve time to symptom resolution. However, overall certainty of the evidence is low and further research is needed to confirm these findings.

• **Hydroxychloroquine, lopinavir–ritonavir and interferon beta-1a**: The body of evidence on hydroxychloroquine, lopinavir-ritonavir and interferon beta-1a, including anticipated findings from the RECOVERY and SOLIDARITY trials, showed no benefit in terms of mortality reduction, invasive mechanical ventilation requirements or time to clinical improvement. Furthermore, the analysis showed probable mortality increment in those patients treated with hydroxychloroquine. Six studies assessed hydroxychloroquine in exposed individuals and showed a non-statistically significant trend towards reduction in symptomatic infection. Further research is needed to confirm these findings.

• **Convalescent plasma:** The results of thirteen RCTs assessing convalescent plasma in COVID-19, including the RECOVERY trial with 11558 hospitalized patients, showed no mortality reduction, significant mechanical ventilation requirement reduction or time to symptom resolution improvement with moderate certainty of the evidence. Infusion related severe adverse events were exceptional. No significant differences were observed between patients treated early (<4 days since symptom onset) or with more advanced disease.

• **Tocilizumab:** The results of ten RCTs assessing tocilizumab show that, in patients with severe or critical disease, tocilizumab probably reduces mortality and mechanical ventilation requirements without significantly increasing severe adverse events.



• **Colchicine:** The results of four RCTs assessing Colchicine, including the COLCORONA study that recruited 4488 patients with recent COVID-19 diagnosis and risk factors for severe diseases, suggest that colchicine may reduce mortality, mechanical ventilation requirements and hospitalizations. These findings are mainly driven by the COLCORONA study that included outpatients with early COVID-19. Recently a press release reported that RECOVERY trial, which included hospitalized patients with COVID-19, stopped enrolment to colchicine arm because of futility. Caution should be exerted until results of RECOVERY trial and other ongoing studies are available and subgroup analysis can be performed.

• **Ivermectin:** Although 28 RCTs assessed ivermectin in patients with COVID-19, only eleven of those studies reported on clinical important outcomes. Pooled estimates suggest mortality reduction with ivermectin but the certainty of the evidence was very low because of methodological limitations and small number of events. Based on the results reported by the only four RCTs classified as low risk of bias, ivermectin may not significantly reduce mortality and probably does not improve time to symptom resolution. Further research is needed to confirm these findings.

• **Favipiravir:** Fourteen RCT assessed Favipiravir vs SOC or other interventions. Their results suggest that favipiravir may not reduce mortality nor mechanical ventilation requirements and it probably does not improve time to symptom resolution. Further research is needed to confirm these findings.

• **Sofosbuvir** +/- **daclatasvir or ledipasvir:** Nine RCT assessed sofosbuvir with or without daclatasvir or ledipasvir against standard of care or other interventions. Their results suggest that sofosbuvir alone or in combination may not reduce mortality nor mechanical ventilation requirements and it probably does not improve time to symptom resolution. Further research is needed to confirm these findings.

• **Baricitinib:** The results of two RCT show that, in patients with moderate to severe disease, baricitinib probably reduces mortality and time to symptom resolution. The certainty of the evidence was moderate because of risk of bias.

• **Regdanvimab:** The results of one RCT show that, in patients with mild to moderate disease, regdanvimab may improve time to symptom resolution. However the certainty of the evidence was low because of imprecision. It's effects on other important outcomes are uncertain. Further research is needed to confirm or discard these findings.



• **Proxalutide:** The results of one RCT show that, in patients with mild to moderate, proxalutide may reduce time to symptom resolution. However the certainty of the evidence was low because of risk of bias. Further research is needed to confirm or discard these findings.

• **Bamlinivimab:** The results of three RCTs suggest thas bamlinivimab may not significantly improve time to symptom resolution. Its effects on other relevant outcomes are uncertain. Further research is needed.

• **Inhaled steroids:** The results of two RCTs suggest that inhaled steroids may improve time to symptom resolution and may reduce hospitalizations. However the certainty of the evidence was low and its effects on other relevant outcomes are uncertain. Further research is needed.

• Lenzilumab: The results of one RCT suggest that lenziliumab may reduce mortality and invasive mechanical ventilation requirements in severe patients. However the certainty of the evidence was low because of imprecision. Further research is needed.

• **INM005 (polyclonal fragments of equine antibodies):** Currently, there is very low certainty about the effects of INM005 on clinically important outcomes.

• **Famotidine:** Currently, there is very low certainty about the effects of famotidine on clinically important outcomes.

• Anticoagulants: Thromboembolic complications in patients infected with COVID-19 are relatively frequent. As for hospitalized patients with severe medical conditions current guidelines recommend thromboprophylactic measures to be adopted for inpatients with COVID-19 infection. Regarding the best thromboprophylactic scheme, the results of three RCTs that compared anticoagulants in intermediate (i.e enoxaparin 1mg/kg a day) or full dose (i.e enoxaparin 1 mg/kg twice a day) versus prophylactic dose (i.e enoxaparin 40mg a day) showed no differences in mortality with moderate certainty.

• **NSAIDS:** No association between NSAID exposure and increased mortality was observed. However, certainty of the evidence is very low and further research is needed to confirm these findings.

• ACEIs or ARBs: Continuing ACEIs or ARBs in patients with COVID-19 may not increase mortality nor invasive mechanical ventilation requirements. However, certainty of the evidence is low and further research is needed to confirm these findings.





Changes since previous edition

• **Povidone iodine (nasal spray):** New evidence included affecting results interpretation and/or certainty of the evidence judgments.

• Zinc: New evidence included affecting results interpretation and/or certainty of the evidence judgments.

• Hydroxychloroquine: New evidence included without significant changes.

• Ivermectin: New evidence included without significant changes.

• Convalescent plasma: New evidence included without significant changes.

• Lopinavir-Ritonavir: New evidence included affecting results interpretation and/or certainty of the evidence judgments.

• Otilimab: New evidence included affecting results interpretation and/or certainty of the evidence judgments.

• Favipiravir: New evidence included without significant changes.

• XAV-19 (swine glyco-humanized polyclonal antibodies): New evidence included affecting results interpretation and/or certainty of the evidence judgments.

• Nitazoxanide: New evidence included without significant changes.

• Famotidine: New evidence included affecting results interpretation and/or certainty of the evidence judgments.

• Camostat mesilate: New evidence included affecting results interpretation and/or certainty of the evidence judgments.

• **PNB001 (CCK-A antagonist):** New evidence included affecting results interpretation and/or certainty of the evidence judgments.

• Azithromycin: New evidence included affecting results interpretation and/or certainty of the evidence judgments.

• Ammonium chloride: New evidence included affecting results interpretation and/or certainty of the evidence judgments.





• Lactococcus Lactis (intranasal): New evidence included affecting results interpretation and/or certainty of the evidence judgments.

• Neem (Azadirachta Indica A. Juss): New evidence included affecting results interpretation and/or certainty of the evidence judgments.

• **Pyridostigmine:** New evidence included affecting results interpretation and/or certainty of the evidence judgments.

• Honey + Nigella Sativa: New evidence included affecting results interpretation and/or certainty of the evidence judgments.

• Systemic steroids: New evidence included without significant changes.

• Tocilizumab: New evidence included without significant changes.

• Nitric oxide: New evidence included affecting results interpretation and/or certainty of the evidence judgments.

• Favipiravir: New evidence included without significant changes.

• **Baricitinib:** New evidence included affecting results interpretation and/or certainty of the evidence judgments.

• Lenzilumab: New evidence included affecting results interpretation and/or certainty of the evidence judgments.

Concluding remarks

• The Pan American Health Organization (PAHO) is continually monitoring ongoing research on any possible therapeutic options. As evidence emerges, then WHO/PAHO will immediately assess and update its position, particularly as it applies to any special subgroup populations such as children, expectant mothers, and those with immune conditions.

• PAHO is also mindful of the emerging differential impact of COVID-19 on ethnic and minority groups and is continuously seeking data that could help in mitigating excess risk of severe illness or death in minority sub-groups. These groups are plagued by social and structural inequities that bring to bear a disproportionate burden of COVID illness.





• The safety of the patient suffering from COVID-19 is a key priority to improve the quality of care in the provision of health services.

• There remains an urgent need for additional high-quality randomized controlled trials that include patients with COVID-19 before most therapeutic options can be administered with any confidence. Adequately designed and reported clinical trials are crucial for the practice of evidence-based medicine. Most of the research to date on COVID-19 has very poor methodology that is hidden and very difficult to validate. Greater transparency and better designed studies are urgently needed.

Hallazgos clave

Opciones terapéuticas: Se están investigando más de 200 intervenciones terapéuticas o sus combinaciones en más de 1700 estudios clínicos. En esta revisión se incluyen 110 intervenciones para el manejo de pacientes con COVID-19.

• Esteroides: El conjunto de evidencia sobre los esteroides incluye doce ensayos clínicos controlados aleatorizados (ECCA) y muestra que la administración de dosis bajas y moderadas (la dosis utilizada en el estudio RECOVERY fue dexametasona 6 mg diarios por vía oral o endovenosa durante 10 días) probablemente reducen la mortalidad en pacientes con infección grave por COVID-19. Los resultados se mantuvieron uniformes tras agregar al análisis estudios en los que pacientes con SDRA de otras etiologías recibieron corticosteroides o manejo estándar de forma aleatoria.

• **Remdesivir:** En el estudio SOLIDARITY de la OMS, el remdesivir no tuvo un efecto clínicamente relevante sobre la mortalidad global, la necesidad de ventilación mecánica invasiva o el tiempo de estadía hospitalaria. Tras combinar dichos resultados con otros cuatro ECCA, se observó que el remdesivir podría reducir la mortalidad, la necesidad de ventilación mecánica invasiva y mejorar el tiempo hasta la resolución de los síntomas. Sin embargo, la certeza en la evidencia es baja y se necesita más información procedente de estudios con un diseño adecuado para confirmar o descartar estos hallazgos.

• Hidroxicloroquina, interferón beta 1-a y lopinavir-ritonavir: El conjunto de evidencia sobre hidroxicloroquina, interferón beta 1-a y lopinavir-ritonavir, incluidos los resultados preliminares de los estudios RECOVERY y SOLIDARITY, no muestra beneficios en la reducción de la mortalidad, necesidad de ventilación mecánica invasiva o el plazo necesario para la mejoría clínica. Incluso la evidencia sobre hidroxicloroquina sugiere que su utilización probablemente genere un incremento en la mortalidad. Seis estudios que evaluaron la hidroxicloroquina en





personas expuestas a la COVID-19 mostraron una tendencia hacia una reducción en el riesgo de infección, pero esta no resulta estadísticamente significativa. Se necesita más información procedente de estudios con un diseño adecuado para confirmar o descartar estos hallazgos.

• Plasma de convalecientes: Los resultados de trece ECCA que evaluaron el uso de plasma de convalecientes en pacientes con COVID-19, incluyendo el estudio RECOVERY que reclutó 11558 pacientes, mostraron ausencia de reducción de la mortalidad, ausencia de reducción significativa en los requerimientos de ventilación mecánica invasiva y ausencia de mejoría en el tiempo a la resolución de síntomas con moderada certeza. Los eventos adversos severos relacionados a la infusión fueron excepcionales. Adicionalmente, no se observó un efecto diferencial entre aquellos pacientes tratados rápidamente (<4 días de inicio de los síntomas) y aquellos con enfermedad más avanzada al iniciar dicho tratamiento.

• **Tocilizumab:** Los resultados de diez ECCA muestran que tocilizumab probablemente reduce la mortalidad y los requerimientos de ventilación invasiva sin un incremento importante en efectos adversos severos en pacientes con enfermedad severa o crítica.

• Colchicina: Los resultados de cuatro ECCA, incluyendo al estudio COLCORONA que incluyó 4488 pacientes con diagnóstico reciente de COVID-19 y factores de riesgo para enfermedad severa, sugieren una posible reducción de la mortalidad, de los requerimientos de ventilación mecánica invasiva y de las hospitalizaciones. Estos hallazgos reflejan fundamentalmente los resultados del estudio COLCORONA que incluyó pacientes con enfermedad precoz por COVID-19. Un reporte de prensa reciente sobre el estudio RECOVERY informa que dicho estudio dejó de reclutar pacientes hospitalizados con COVID-19 en la rama de colchicina por futilidad. Los mencionados hallazgos deben ser considerados con cuidado a la espera de los resultados definitivos del estudio RECOVERY y otros estudios en marcha que permitan realizar los análisis de subgrupos correspondientes.

• **Ivermectina:** A pesar que 28 ECCA evaluaron ivemectina en pacientes con COVID-19, solo once de estos estudios reportaron sobre desenlaces clínicamente importantes. Los resultados combinados de estos estudios sugieren una reducción en la mortalidad con ivermectina, sin embargo la certeza en la evidencia resultó muy baja por limitaciones metodológicas y un número pequeño de eventos. Considerando la información aportada por los únicos cuatro estudios con bajo riesgo de sesgo, ivermectina podría no reducir significativamente la mortalidad y probablemente no se asocie a una mejoría en la velocidad de resolución de los síntomas. Se necesita más información procedente de estudios con un diseño adecuado para confirmar o descartar estas conclusiones.



• Favipiravir: Catorce ECCA evaluaron favipiravir en comparación con standard de cuidado u otras intervenciones. Sus resultados sugieren que favipiravir podría no reducir la mortalidad ni los requerimientos de ventilación invasiva mecánica, y probablemente no mejore el tiempo a la resolución de los síntomas. Se necesita más información para confirmar o descartar estas conclusiones.

• **Sofosbuvir** +/- **daclatasvir o ledipasvir:** Nueve ECCA evaluaron sofosbuvir solo o en combinación con daclatasvir o ledipasvir en comparación con standard de cuidado u otras intervenciones. Sus resultados sugieren que sofosbuvir solo o en combinacion podría no reducir la mortalidad ni los requerimientos de ventilación invasiva mecánica, y probablemente no mejore el tiempo a la resolución de los síntomas. Se necesita más información para confirmar o descartar estas conclusiones.

• **Baricitinib:** Los resultados de dos ECCA muestran que, en pacientes con enfermedad moderada a severa, baricitinib probablemente reduce la mortalidad y mejora el tiempo a resolución de los síntomas. La certeza en la evidencia resultó moderada por riesgo de sesgo.

• **Regdanvimab:** Los resultados de un ECCA muestran que, en pacientes con enfermedad leve a moderada, regdanivimab podría mejorar el tiempo a resolución de los síntomas. Sin embargo la certeza en la evidencia resultó baja por imprecisión. Sus efectos sobre otros desenlaces importantes son inciertos Se necesita más información para confirmar o descartar estas conclusiones.

• **Proxalutide:** Los resultados de un ECCA muestran que, en pacientes con enfermedad leve a moderada, proxalutide podría mejorar el tiempo a resolución de los síntomas. Sin embargo la certeza en la evidencia resultó baja por riesgo de sesgo. Se necesita más información para confirmar o descartar estas conclusiones.

• **Bamlinivimab:** Los resultados de tres ECCA sugieren que bamlinivimab podría no mejorar significativamente el tiempo a resolución de los síntomas. Sus efectos sobre otros desenlaces importantes son inciertos. Se necesita más información para confirmar o descartar estas conclusiones.

• Esteroides inhalados: Los resultados de dos ECCA sugieren que los esteroides inhalados podrían mejorar el tiempo a resolución de los síntomas y podrían reducir las hospitalizaciones. Sin embargo la certeza en la evidencia resultó baja y sus efectos sobre otros desenlaces importantes son inciertos. Se necesita más información para confirmar o descartar estas conclusiones.



• Lenzilumab: Los resultados de un ECCA sugiere que lenzilumab podría reducir la mortalidad y los requerimientos de ventilación invasiva en pacientes graves. Sin embargo la certeza en la evidencia resultó baja por imprecisión. Se necesita más información para confirmar o descartar estas conclusiones.

• **INM005 (fragmentos policionales de anticuerpos equinos):** Hasta el momento, la evidencia sobre los efectos de INM005 en desenlaces críticos es de muy baja certeza. Se necesita más información procedente de estudios con un diseño adecuado para evaluar su eficacia.

• Famotidina: Hasta el momento, la evidencia sobre los efectos de la famotidina es de muy baja certeza. Se necesita más información procedente de estudios con un diseño adecuado para evaluar su eficacia y seguridad.

• **Complicaciones tromboembólicas:** Las complicaciones tromboembólicas en pacientes con COVID-19 son frecuentes. Al igual que en pacientes hospitalizados por afecciones médicas graves, las directrices de práctica clínica vigentes indican que los pacientes hospitalizados por COVID-19 sean tratados con medidas tromboprofilácticas.

• Antiinflamatorios no esteroideos (AINES): Hasta el momento, el uso de AINES no está asociado con un incremento en la mortalidad. Sin embargo, la certeza en la evidencia es muy baja, por lo que se necesita más información procedente de estudios con un diseño adecuado para confirmar o descartar estas conclusiones.

• **IECA y ARB:** La continuación del tratamiento con IECA y ARB en pacientes con COVID-19 podría no aumentar la mortalidad ni los requerimientos de ventilación mecánica invasiva. Sin embargo, la certeza en la evidencia es baja, por lo que se necesita más información procedente de estudios con un diseño adecuado para confirmar o descartar estas conclusiones.

Cambios respecto a la anterior versión

• **Iodo povidona (spray nasal):** La nueva evidencia incluida modifica la interpretación de los resultados o la certeza de la evidencia.

• Zinc: La nueva evidencia incluida modifica la interpretación de los resultados o la certeza de la evidencia.

• Hidroxicloroquina: La nueva evidencia incluida no modifica la interpretación de los resultados ni la certeza de la evidencia.





• **Ivermectina:** La nueva evidencia incluida no modifica la interpretación de los resultados ni la certeza de la evidencia.

• **Plasma de convalecientes:** La nueva evidencia incluida no modifica la interpretación de los resultados ni la certeza de la evidencia.

• Lopinavir-Ritonavir: La nueva evidencia incluida modifica la interpretación de los resultados o la certeza de la evidencia.

• Otilimab: La nueva evidencia incluida modifica la interpretación de los resultados o la certeza de la evidencia.

• Favipiravir: La nueva evidencia incluida no modifica la interpretación de los resultados ni la certeza de la evidencia.

• XAV-19 (anticuerpos policionales de cerdo): La nueva evidencia incluida modifica la interpretación de los resultados o la certeza de la evidencia.

• Nitazoxanida: La nueva evidencia incluida no modifica la interpretación de los resultados ni la certeza de la evidencia.

• Famotidina: La nueva evidencia incluida modifica la interpretación de los resultados o la certeza de la evidencia.

• Mesilato de camostat: La nueva evidencia incluida modifica la interpretación de los resultados o la certeza de la evidencia.

• **PNB001 (antagonista CCK-A):** La nueva evidencia incluida modifica la interpretación de los resultados o la certeza de la evidencia.

• Azitromicina: La nueva evidencia incluida modifica la interpretación de los resultados o la certeza de la evidencia.

• Cloruro de amonio: La nueva evidencia incluida modifica la interpretación de los resultados o la certeza de la evidencia.

• Lactococcus Lactis (intranasal): La nueva evidencia incluida modifica la interpretación de los resultados o la certeza de la evidencia.





• Neem (Azadirachta Indica A. Juss): La nueva evidencia incluida modifica la interpretación de los resultados o la certeza de la evidencia.

• **Piridostigmina:** La nueva evidencia incluida modifica la interpretación de los resultados o la certeza de la evidencia.

• Miel + Nigella Sativa: La nueva evidencia incluida modifica la interpretación de los resultados o la certeza de la evidencia.

• Esteroides sistémicos: La nueva evidencia incluida no modifica la interpretación de los resultados ni la certeza de la evidencia.

• **Tocilizumab:** La nueva evidencia incluida no modifica la interpretación de los resultados ni la certeza de la evidencia.

• Óxido nítrico: La nueva evidencia incluida modifica la interpretación de los resultados o la certeza de la evidencia.

• Favipiravir: La nueva evidencia incluida no modifica la interpretación de los resultados ni la certeza de la evidencia.

• **Baricitinib:** La nueva evidencia incluida modifica la interpretación de los resultados o la certeza de la evidencia.

• Lenzilumab: La nueva evidencia incluida modifica la interpretación de los resultados o la certeza de la evidencia.

Conclusiones

• La Organización Panamericana de la Salud (OPS) hace seguimiento en todo momento de la evidencia en relación con cualquier posible intervención terapéutica. A medida que se disponga de nueva evidencia, la OPS la incorporará con rapidez y actualizará sus recomendaciones, especialmente si dicha evidencia se refiere a grupos en situación de vulnerabilidad como los niños, las mujeres embarazadas, adultos mayores o los pacientes inmunocomprometidos, entre otros.

• La OPS también tiene en cuenta las diferencias en el impacto de la COVID-19 sobre las minorías y los diferentes grupos étnicos. En consecuencia, la Organización recopila constantemente información que pueda servir para mitigar el exceso de riesgo de enfermedad grave o muerte de estas minorías. Estos grupos sufren inequidades sociales y estructurales que conllevan una carga de enfermedad desproporcionada.





• La seguridad de los pacientes afectados por la COVID-19 es una prioridad clave de la mejora de la calidad de la atención y los servicios de salud.

• Sigue siendo apremiante la necesidad de elaborar ensayos clínicos aleatorizados de alta calidad que incluyan pacientes con COVID-19 a fin de poder desarrollar estrategias de manejo confiables. La importancia de los ensayos clínicos controlados aleatorizados con un diseño adecuado es fundamental en la toma de decisiones basadas en evidencia. Hasta el momento, la mayoría de la investigación en el campo de la COVID-19 tiene muy baja calidad metodológica, lo que dificulta su uso y aplicación.





Systematic review of therapeutic options for treatment of COVID-19

Background

The vast amount of data generated by clinical studies of potential therapeutic options for COVID-19 presents important challenges. This new information must be interpreted quickly so that prescribers can make optimal treatment decisions with as little harm to patients as possible, and so that medicines manufacturers can scale-up production rapidly and bolster their supply chains. Interpreting new data quickly will save lives by ensuring that reportedly successful drugs can be administered to as many patients as possible as quickly as possible. Moreover, if evidence indicates that a medication is not effective, then ongoing clinical trials could change focus and pivot to more promising alternatives. Since many physicians are currently using treatments that rely on compassionate-use exemptions or off-label indications to treat patients with COVID-19,¹ it is crucial that they have access to the most up-to-date research evidence to inform their treatment decisions.

To address this evidence gap, we compiled the following database of evidence on potential therapeutic options for COVID-19. We hope this information will help investigators, policy makers, and prescribers navigate the flood of relevant data to ensure that management of COVID-19 at both individual and population levels is based on the best available knowledge. We will endeavor to continually update this resource as more research is released into the public space.

Methods

We used the Living OVerview of Evidence (L·OVE; https://iloveevidence.com) platform to identify studies for inclusion in this review. This platform is a system that maps PICO (Patient–Intervention–Comparison–Outcome) questions to a repository developed by Epistemonikos Foundation. This repository is continuously updated through searches in electronic databases, preprint servers, trial registries, and other resources relevant to COVID-19. The last version of the methods, the total number of sources screened, and a living flow diagram and report of the project is updated regularly on the L·OVE website.²





Search strategy

We systematically searched in L·OVE for COVID-19. The search terms and databases covered on the are described L·OVE search strategy methods page available at: https://app.iloveevidence.com/loves/5e6fdb9669c00e4ac072701d?question_domain=undefined& section=methods. The repository is continuously updated, and the information is transmitted in real-time to the L·OVE platform, however, it was last checked for this review on May 6, 2021. The searches covered the period from the inception date of each database, and no study design, publication status or language restriction was applied.

Study selection

The results of the searches in the individual sources were de-duplicated by an algorithm that compares unique identifiers (database identification number, digital object identifier (DOI), trial registry identification number), and citation details (i.e. author names, journal, year of publication, volume, number, pages, article title, and article abstract). Then, the information matching the search strategy was sent in real-time to the L·OVE platform where at least two authors independently screened the titles and abstracts yielded against the inclusion criteria. We obtained the full reports for all titles that appeared to meet the inclusion criteria or required further analysis and then decided about their inclusion.

Inclusion criteria

We aimed to find all available RCTs for potential therapeutic pharmacological interventions for COVID-19 with study designs that included head-to-head comparisons, or control groups with no intervention or a placebo. Target patient populations included both adults and children exposed to or with confirmed or suspected COVID-19. We focused on comparative effectiveness studies that provide evidence on outcomes of crucial importance to patients (mortality, invasive mechanical ventilation, symptom resolution or improvement, infection [prophylaxis studies] and severe adverse events).³ In addition to RCTs, we included comparative non-RCTs that report on effects of NSAID consumption on mortality. We only incorporated non-RCTs that included at least 100 patients. We presented results of RCT and non-RCT separately.⁴

Living evidence synthesis

An artificial intelligence algorithm deployed in the Coronavirus/COVID-19 topic of the L·OVE platform provides instant notification of articles with a high likelihood of being eligible. The authors review them, decide upon inclusion, and update the living web version of the review





accordingly. If meta-analytical pooling is possible from retrieved evidence, we will do this to derive more precise estimates of effect and derive additional statistical power.

The focus has been on RCTs studies for all included therapeutic pharmacological interventions (adults and children). Adults and children exposed to or with confirmed or suspected COVID-19 were and will be included. Trials that compare interventions head-to-head or against no intervention or placebo is the focus. We have focused on comparative effectiveness studies that provide evidence on patient-important outcomes (mortality, invasive mechanical ventilation, symptom resolution or improvement, infection (prophylaxis studies), hospitalization (studies that included patients with non-severe disease) and severe adverse events).³ For studies that assessed thromboprophylactic interventions we also assessed venous thromboembolic events and major bleeding. For the outcome "hospitalization" we included information from studies reporting the number of hospitalization. We did not include information from studies reporting a combination of hospitalizations and medical consultations. No electronic database search restrictions were imposed.

For any meta-analytical pooling, if and when data allow, we pool all studies and present the combined analysis with relative and absolute effect sizes. To assess interventions' absolute effects, we applied relative effects to baseline risks (risks with no intervention). We extracted mortality and invasive mechanical ventilation baseline risks from the ISARIC cohort as of December 18, 2020.^{5,6} For baseline infection risk in exposed to COVID-19 we used estimates from a SR on physical distancing and mask utilization,⁷ and for adverse events and symptom resolution/improvement we used the mean risk in the control groups from included RCTs until December 18, 2020. For venous thromboembolic events and major bleeding baseline risk we used the mean risk in the control groups from included RCTs until April 14, 2021. For mortality, there were some drug instances whereby we provide systematic-review (meta-analysis) evidence indirectly related to patients with COVID-19 e.g. corticosteroids in patients with ARDS.

For some interventions when we found significant heterogeneity, we performed subgroup analysis considering: 1) Risk of bias (high/moderate vs low risk of bias); 2) Disease severity (mild, moderate, severe or critical); 3) Intervention's characteristicas (i.e different doses or administration schemes). When we observed significant differences between subgroups, we presented individual subgroup's estimates of effect and certainty of the evidence assessment.





A risk of bias assessment was applied to RCTs focusing on randomization, allocation concealment, blinding, attrition, or other biases relevant to the estimates of effect.⁸ For non-RCTs, potential residual confounding was assumed in all cases and certainty of the evidence was downgraded twice for risk of bias. The GRADE approach was used to assess the certainty on the body of evidence for every comparison on an outcome basis (Table 5).⁹ Risk of bias judgments were compared against other similar projects (Drug treatments for covid-19: living systematic review and network meta-analysis and The COVID-NMA initiative). Significant discrepancies were discussed until a final decision was reached.

We used MAGIC authoring and publication platform (https://app.magicapp.org/) to generate the tables summarizing our findings, which are included in Appendix 1.

Results

Studies identified and included

Study identification and selection process is described in figure 1. A total of 297 studies were selected for inclusion, 290 RCT and 7 non-RCT. List of excluded studies is available upon request.



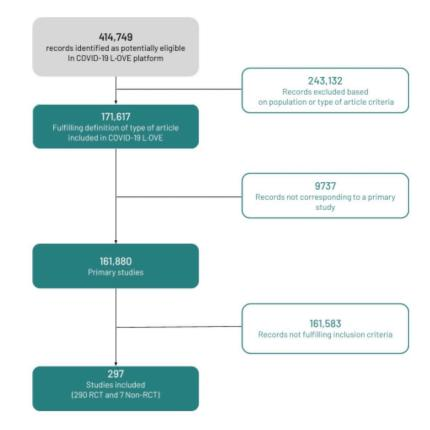


Figure 1. Study identification and selection process

Risk of bias

Overall, our risk of bias assessment for the limited reported RCTs resulted in high risk of bias due suboptimal randomization, allocation concealment, and blinding (as well as other to methodological and reporting concerns). Most RCTs were also very small in size and had small event numbers. The methods were very poor overall, and the reporting was sub-optimal. For the observational studies, we had concerns with the representativeness of study groups (selection bias) and imbalance of the known and unknown prognostic factors (confounding). Many studies are also at risk of being confounded by indication. Most are not prospective in nature and the outcome measures are mainly heterogeneous with wide variation in reporting across the included studies. In general, follow-up was short and as mentioned, confounded potentially by the severity of disease, comorbidities, and previous or concomitant COVID-19 treatment. The risk of bias assessment of each RCT is presented in table 4.





Table 4. Risk of bias of included RCTs





BE AWARE. PREPARE. ACT.

www.paho.org/coronavirus

6

	Risk-of-bias arising from randomization process	Risk-of-bias due to	Risk-of-bias due to	Risk-of-bias in	Risk-of-bias in selection	Overall Risk-of-bias judge	1 · · · · · · · · · · · · · · · · · · ·
Study	randomization process	deviations from the intended interventions	misssing outcome data	measurement of the outcome	of the reported result	Mortality and Invasive mechanical ventilation	Symptoms, infection and
RECOVERY - Dexamethasone	Low	Some Concerns	Low	Low	Low	Internation Low	adverse events Some Concerns
RECOVERY - Hydroxychloroquine	Low	Some Concerns	Low	Low	Low	Low	Some Concerns
BCN PEP CoV-2	Low	Some Concerns	Some Concerns	Some Concerns	Low	NA	Some Concerns
ACTT-1	Low	Low	Low	Some Concerns	Low	Low	Low
COVID-19 PEP	Low	Low	High	Low	Low	NA	High
Covid-19 PEP	Low	Some Concerns	Low	Some Concerns	Low	Low	High
Kamran SM et al	High	Some Concerns	Low	High	Low	NA	High
COVID-19 PET	Low	Low	Low	Low	Low	Low	Low
SIMPLE	Low	Some Concerns	Low	Some Concerns	Low	Low	High
BCN PEP CoV-2	High	Some Concerns	Low	High	Low	NA	High
Chen C et al	High	Some Concerns	Low	Some Concerns	Low	High	High
CAP-China remdesivir 2	Low	Low	Low	Low	Low	Low	Low
LOTUS China	Low	Some Concerns	Low	Some Concerns	Low	Low	High
Tang et al	Low	Some Concerns	Low	Some Concerns	Low	Low	High
Hung IF et al	Low	Some Concerns	Low	Some Concerns	Low	Low	High
GRECCO-19	Low	Some Concerns	Low	Some Concerns	Low	Low	High
LiLetal	High	Some Concerns	Low	Some Concerns	Low	High	High
RASTAVI	Low	Some Concerns	Low	High	Low	NA	High
Chen, Zeng et al	High	Some Concerns	Low	Some Concerns	Low	High	High
Zheng et al	High	Some Concerns	Low	Some Concerns	Low	High	High
ELACOI	Low	Some Concerns	Low	Some Concerns	Low	Low	High
CONCOVID	Low	Some Concerns	Low	Some Concerns	Low	Low	High
GLUCOCOVID	High	Some Concerns	Low	Low	Low	High	High
CloroCOVID19	Low	Low	Low	Some Concerns	Low	Low	Low
Davoudi-Monfared et al	High	Some Concerns	Low	Low	Low	High	High
Chen et al	High	Some Concerns	Low	Low	Low	High	High
Davoodi Letal	High	Some Concerns	Low	Low	Low	High	High
Ivashchenko AA et al	High	Some Concerns	Low	Low	Low	High	High
Rasheed AM et al	High	Some Concerns	Low	Low	Low	High	High
Chen et al	High	Some Concerns	Low	Low	Low	High	High
Cao Y et al	Low	Some Concerns	Low	Low	Low	Low	Low
Chen PC et al	High	Some Concerns	Low	Low	Low	High	High
HC-nCoV	High	Some Concerns	Low	Low	Low	High	High
Lou Y et al	High	Some Concerns	Low	Low	Low	High	High
Vlaar APJ et al	High	Some Concerns	Low	Some Concerns	Low	High	High
DC-COVID-19	High	Some Concerns	Low	Some Concerns	Low	High	High
Guvenmez O et al	High	Some Concerns	Low	Some Concerns	Low	High	High
Huang et al	High	Some Concerns	Low	Some Concerns	Low	High	High
Yuan et al	High	Some Concerns	Low	Some Concerns	Low	High	High
Ren Z et al	High	Some Concerns	Low	Some Concerns	Low	High	High
Mehboob R et al	High	Some Concerns	Low	Some Concerns	Low	High	High
Zhong et al	Low	Some Concerns	Low	Low	Low	Low	High
Sakoulas et al	High	Some Concerns	Low	Some Concerns	Low	High	High
Hu K, Wang M et al	High	Some Concerns	Low	Some Concerns	Low	High	High
ESPERANZA	High	Some Concerns	Low	Some Concerns	Low	High	High
Lopes et al	High	Low	Low	Low	Low	High	High
Duarte M et al	High	Some Concerns	Low	Some Concerns	Some Concerns	High	High
Metcovid	Low	Low	Low	Low	Low	Low	Low
Mansour E et al	Low	Low	Low	Some Concerns	Low	Low	High
Zhang J et al	High	Some Concerns	Low	Some Concerns	Low	High	High
RECOVERY - Lopinavir-ritonavir	Low	Some Concerns	Low	Low	Low	Low	Some Concerns
Miller J et al	High	Some Concerns	Low	Some Concerns	Some Concerns	High	High
Abbaspour Kasgari H et al	High	Some Concerns	Low	Some Concerns	Low	High	High
Sadeghi A et al	High	Some Concerns	Low	Low	Low	High	High
Shu L et al	High	Some Concerns	Low	Some Concerns	Low	High	High
SIMPLE 2	Low	Some Concerns	Low	Some Concerns	Low	Some Concerns	High
Abd-Elsalam S et al	High	Some Concerns	Low	Some Concerns	Low	High	High
Sekhavati E et al	High	Some Concerns	Low	Some Concerns	Low	High	High
Zagazig University	High	Some Concerns	Low	Some Concerns	Low	High	High
Rahmani H et al	High	Some Concerns	Low	Some Concerns	Low	High	High
ConPlas-19	Low	Some Concerns	Low	Some Concerns	Low	Low	High
REMAP-CAP	Low	Some Concerns	Low	Some Concerns	Low	Low	High
	Low	Some Concerns	Low	Some Concerns	Low	Low	High
	High	Some Concerns	Low	Some Concerns	Low	High	High
CAPE COVID	Low	Low	Low	Low	Low	Low	Low
	Low	Low	Low	Low	Low	Low	Low
COALITION II	Low	Some Concerns	Low	Some Concerns	Low	Low	High
LiTetal	High	Some Concerns	Low	Some Concerns	Low	High	High
Wang Detal	High	Some Concerns	Low	Some Concerns	Low	High	High
Mohiuddin ATMM et al PLACID	High	Some Concerns	Low	Some Concerns	Low	High	High
	Low High	Some Concerns	Low	Some Concerns	Low	Low Some Concerns	High Some Concerns
Gharebaghi N et al	-						Some Concerns
TX-COVID19 Cheng LL et al	High	Some Concerns	Low	Some Concerns	Low	High	High
Cheng LL et al	High	Some Concerns	Low	Some Concerns	Low	High	High
Farahani R et al	High	Some Concerns	Low	Some Concerns	Low	High	High
Kimura KS et al ATENEA-Co-300	High	Some Concerns	Low	Some Concerns	Low	High	High
	High	Some Concerns	Low	Some Concerns	Low	High	High
Wu X et al Relative ME at al (Deptificia Universidad Catalias da Chila)	Low	Low	Low	Low	Low	Low	Low
Balcells ME et al (Pontificia Universidad Catolica de Chile)	Low	Some Concerns	Low	Some Concerns	Low	Low	High
Edalatifard M et al (Tehran University of Medical Sciences)	High	Some Concerns	Low	Some Concerns	Low	High	High
COVID-19 PREP	Low	Low	Low	Low	Low	Low	Low
Wang M, Hu K et al (Renmin Hospital of Wuhan University)	High	Some Concerns	Low	Some Concerns	Low	High	High
Doi Y et al (Fujita Health University Hospital)	High	Some Concerns	Low	Some Concerns	Low	High	High
Podder CS et al	High	Some Concerns	Low	Some Concerns	Low	High	High
	Low	Some Concerns	Low	Some Concerns	Low	Low	High
		Some Concerns	Low	Some Concerns	Low	High	High
Edalatifard M et al (Tehran University of Medical Sciences)	High					-	
Edalatifard M et al (Tehran University of Medical Sciences) COVID-19 PREP	Low	Low	Low	Low	Low	Low	Low
HESACOVID Edalatifard M et al (Tehran University of Medical Sciences) COVID-19 PREP Wang M, Hu K et al (Renmin Hospital of Wuhan University) Dol Y et al (Fujita Health University Hospital)				Low Some Concerns Some Concerns	Low Low Low	Low High High	Low High High





7

	Podder CS et al	High	Some Concerns	Low	Some Concerns	Low	High	High
matrix distant y Altaria seriesmatrix <td></td> <td></td> <td>low</td> <td></td> <td></td> <td></td> <td></td> <td></td>			low					
matrix matrix matrix matrixmatrix matrix matrix matrix matrixmatrix matrix matrix matrix matrixmatrix matrix matrix matrix matrix matrixmatrix matrix matrix matrix matrix matrix matrixmatrix matrix matrix matrix matrixmatrix matrix matrix matrix matrix matrix matrix matrixmatrix matrix matrix matrix matrix matrix matrixmatrix matrix matrix matrix matrixmatrix matrix matrix matrix matrixmatrix matrix matrix matrix matrixmatrix matrix matrix matrixmatrix matrix matrix matrixmatrix matrix matrix matrixmatrix matrix matrix matrixmatrix matrix matrix matrixmatrix matrix matrix matrixmatrix matrix matrix matrixmatrix matrix matrix matrixmatrix matrix matrix matrixmatrix matrix matrix matrixmatrix matrix matrixmatrix matrix matrixmatrix matrix matrixmatrix matrix matrixmatrix matrix matrixmatrix matrix matrixmatrix matrix matrixmatrix matrix matrixmatrix matrix matrixmatrix matrix matrixmatrix matrix matrixmatrix matrixmatrix matrix matrixMatrix Matrix MatrixMatrix MatrixMatrix Matrix MatrixMatrix Matrix MatrixMatrix Matrix MatrixMatrix Matrix MatrixMatrix Matrix MatrixMatrix Matrix MatrixMatrix Matrix MatrixMatrix Matrix 							-	-
Nameis and is and								
NY # 6 4000NY # 0NY # 0 <th< td=""><td>-</td><td></td><td></td><td></td><td></td><td></td><td></td><td></td></th<>	-							
Subscriptional highed highe								
Index of the sectorProceeds <td></td> <td></td> <td></td> <td></td> <td></td> <td></td> <td></td> <td>-</td>								-
NOTOIPIPIPIPIPIPIPIPIPIPIPDADA MASHHH <td< td=""><td></td><td></td><td></td><td></td><td></td><td></td><td></td><td></td></td<>								
<table-row></table-row> <table-row></table-row> <table-row></table-row>			Some Concerns	Low		Low	High	High
<table-row></table-row> <table-row></table-row>	PATCH	Low	Low	Low	Low	Low	Low	Low
NODES <th< td=""><td>Zhao H et al</td><td>High</td><td>Some Concerns</td><td>Low</td><td>Some Concerns</td><td>Low</td><td>High</td><td>High</td></th<>	Zhao H et al	High	Some Concerns	Low	Some Concerns	Low	High	High
matrixmatrixmatrixmatrixmatrixmatrixmatrixmatrixmatrixNG SLAMENTGAN <td>PLASM-AR</td> <td>Low</td> <td>Low</td> <td>Low</td> <td>Low</td> <td>Low</td> <td>Low</td> <td>Low</td>	PLASM-AR	Low	Low	Low	Low	Low	Low	Low
Not SLADINTG.ImageI	COVID-19-MCS	Low	Low	Low	Some Concerns	High	Low	High
Not SLADINTG.ImageI	Ansarin K (Tabriz University of Medical Sciences)	High	Some Concerns	Low	Some Concerns	Low	High	High
NODECONTIPINC.			Some Concerns	Low	Low			-
NH 54.0497/101								
MND SQLMIY.P1MCGenome Geno								
mbd								
Name<								
bl.d.d.indindindindindindindindCTCL2C/OLDGA<								
NAMEN							-	
bncbcsmatmax <t< td=""><td></td><td>Low</td><td>Low</td><td>Low</td><td>Low</td><td>Low</td><td>Low</td><td>Low</td></t<>		Low	Low	Low	Low	Low	Low	Low
NANA-2 Constructionoracesourcemen constructionoraceor	RCT-TCZ-COVID-19	Low	Some Concerns	Low	Some Concerns	Low	Low	High
abademin of af (intra Union) functioninp<inp<inp<inp<inp<inp<inp<inp<inp<inp<inp<inp<inp<inp<inp<inp<inp<inp<inp<inp<inp<inp<inp<inp<inp<inp<inp<inp<inp<inp<inp<inp<inp<inp<inp<inp<inp<inp<inp<inp<inp<inp<inp<inp<inp<inp<inp<inp<inp<inp<inp<inp<inp<inp<inp<inp<inp<inp<inp<inp<inp<inp<inp<inp<inp<inp<inp<inp<inp<inp<inp<inp<inp<inp<inp<inp<inp<inp<inp<inp<inp<inp<inp<inp<inp<inp<inpinp<inp<inp<inp<inp<inp<inp<inp<inp<inp<inp<inp<inp<inp<inp<inp<inp<inp<inp<inp<inp<inp<inp<inp<inp<inp<inp<inp<inp<inp<inp<inp<inp<inp<inp<inp<inp<inp<inp< <t< td=""><td>BACC Bay Tocilizumab Trial</td><td>Low</td><td>Low</td><td>Low</td><td>Low</td><td>Low</td><td>Low</td><td>Low</td></t<>	BACC Bay Tocilizumab Trial	Low	Low	Low	Low	Low	Low	Low
CND.01476Lord	SARITA-2	Low	Some Concerns	Some Concerns	Some Concerns	Low	Low	High
CND.01476Lord	Ghaderkhani S et al (Tehran University of Medical Sciences)	High	Some Concerns	Low	Some Concerns	Low	High	High
Inductional basisNumber of the set of th		Low	Low	Low	Low	Low		Low
Interfactoropen <td></td> <td></td> <td></td> <td></td> <td></td> <td></td> <td></td> <td></td>								
PREGNOMMpMpSome CoursesAppAppMp <th< td=""><td></td><td></td><td></td><td></td><td></td><td></td><td></td><td></td></th<>								
particulation of a phoneindex <td></td> <td></td> <td></td> <td></td> <td></td> <td></td> <td></td> <td></td>								
AddamMpinMpinSome CoronneLowMpinMpinMpinMpinMarter I of allMpinLowLowLowLowMpinMpinBLACEMpinLowLowLowLowLowMpinMpinBLACEMpinMpinLowLowLowLowMpinMpinBLACEMpinMpinMpinMpinMpinMpinMpinBLACELowLowLowLowLowLowMpinMpinBLACELowLowLowLowLowLowLowLowLowMpinBLACELow<		-						
netric di dinipsonc ourneournornornipnipnipNUX21NUX21NUX		-						
BADESProgramSymp<		-						
PETA. Local of all Local for Local for 		High	Some Concerns	Low	Some Concerns	Low	High	High
FF1A.uncod of all local barbuncod of all local barb <th< td=""><td>BLAZE-1</td><td>High</td><td>Low</td><td>Low</td><td>Low</td><td>Low</td><td>High</td><td>High</td></th<>	BLAZE-1	High	Low	Low	Low	Low	High	High
InterfactInpInpInpInpInpInpInpInpLance I of alCa<	PETAL	Low	Low	Low	Low	Low		Low
Inductional f all (Pham)one<								
Index ErdMath								
beh P a dLor <thlor< th="">LorLorLor</thlor<>								-
BMADE DisplayHighSome ConcernsLowSome ConcernsLowHighHighDisplayHighSome ConcernsLowSome ConcernsLowHighHighDisplayLowLowLowSome ConcernsLowLowLowHighDisplayLowLowLowSome ConcernsLowLowLowLowLowDisplayLowLowLowConcernsLow <td></td> <td></td> <td></td> <td></td> <td></td> <td></td> <td></td> <td></td>								
NatureHeySome ConcernsLewSome ConcernsLewSome ConcernsLewHeyHeyNAMBARD SCILowSome ConcernsLowSome ConcernsLowHeyHeyByzar At alHeySome ConcernsLowSome ConcernsLowHeyHeyByzar At alHeySome ConcernsLowSome ConcernsLowHeyHeyByzar At alHeySome ConcernsLowSome ConcernsLowHeyHeyByzar At alSome ConcernsLowSome ConcernsLowHeyHeyANAS DECORD Forward (JSC)HeySome ConcernsLowLowHeyHeyANAS DECORD Forward (JSC)HeySome ConcernsLowLowHeyHeyCREMARDATCO 1LowLowSome ConcernsLowLowLowHeyLORADATCALowLowLowLowLowLowLowLowLowLORADATCALowLowLowLowLowLowLowLowLowLowLORADATCALowLowLowLowLowLowLowLowLowLowLORADATCALowLowLowLowLowLowLowLowLowLowLORADATCALowLowLowLowLowLowLowLowLowLowLORADATCALowLowLowLowLowLowLowLowLo								
NumberNumbe	SHADE trial	High	Some Concerns	Low	Some Concerns	Low	High	High
NH-96ray <thr></thr> ray <thr>DerDerDerDer<</thr>	Yakoot M et al (Pharco Corporate)	High	Some Concerns	Low	Some Concerns	Low	High	High
bitbitbasebas	Ghandehari S et al	High	Some Concerns	Low	Some Concerns	Low	High	High
Byzzur At alfeyhSome CovernsLowSome CovernsLowHeyhHeyhByzzur At alHeyhSome CovernsLowSome CovernsLowHeyhHeyhByzzur At alHeyhSome CovernsLowSome CovernsLowHeyhHeyhByzzur At alHeyhSome CovernsLowSome CovernsLowHeyhHeyhRAVESCOD Proceed, LDDHeyhSome CovernsLowSome CovernsLowHeyhHeyhRAVESCOD Proceed, LDDHeyhSome CovernsLowSome CovernsLowHeyhHeyhRAVESCOD Proceed, LDDHeyhSome CovernsLowLowHeyhHeyhRAVESCOD Proceed, LDDHeyhSome CovernsLowLowLowHeyhRAVESCODHeyhHeyhLowLowLowLowLowLowHeyhRAVESCODHeyhLow<					Some Concerns			
piperanrighSome OxeranLowSome OxeranLowHighHighDigazari Ad alHighSome OxeranLowSome OxeranLowHighHighDistant Sol PaladHighSome OxeranLowSome OxeranLowHighHighDistant Sol PaladLowLowCoreLow </td <td></td> <td></td> <td></td> <td></td> <td></td> <td></td> <td></td> <td></td>								
bjscar he alHighSome CoreraLowSome CoreraLowHighHighPAXCEQD (Personnet, LLC)HighSome CoreraLow <td>2</td> <td>-</td> <td></td> <td></td> <td></td> <td></td> <td></td> <td></td>	2	-						
baserel altiphSome ConcernsLowSome ConcernsLowHighHighMarcel 14 (Univerity of Some Polos)Low </td <td></td> <td></td> <td></td> <td></td> <td></td> <td></td> <td></td> <td></td>								
NAMESCI Promoved. LCDHighSome ConcernLowSome ConcernsLowLowSome ConcernsLowL								
IndexLow <th< td=""><td></td><td></td><td>Some Concerns</td><td>Low</td><td></td><td>Low</td><td>High</td><td>High</td></th<>			Some Concerns	Low		Low	High	High
Johnson 2011LowSome ConcernsLowLowHighCORMUND-TOC1 1Low <t< td=""><td>FAV052020 (Promomed, LLC)</td><td>High</td><td>Some Concerns</td><td>Low</td><td>Some Concerns</td><td>Low</td><td>High</td><td>High</td></t<>	FAV052020 (Promomed, LLC)	High	Some Concerns	Low	Some Concerns	Low	High	High
COMMACTAC1LawSame CancernsLow	Murai IH et al (University of Sao Paulo)	Low	Low	Low	Low	Low	Low	Low
COMMACTAC1LawSame CancernsLow	Udwadia ZF et al	Low	Some Concerns	Low	Some Concerns	Low	Low	High
INPACTA HYCOYIDLow <t< td=""><td></td><td></td><td></td><td></td><td></td><td></td><td></td><td></td></t<>								
HYCO/DLow <th< td=""><td></td><td></td><td></td><td></td><td></td><td></td><td></td><td>-</td></th<>								-
jedewick A et alLowL								
LUOLowLo								
AB-DRUS-SARS-004HighLow								
D-PRCPCTLow<			Low	Low				
headsonheighLowLowLowLowLowHighHighFindadonLowSome ConcernsLowSome ConcernsLowLowHighHighName MS et alLowSome ConcernsLowSome ConcernsLowHighHighName MS et alHighSome ConcernsLowSome ConcernsLowHighHighMutatar K et alHighSome ConcernsLowSome ConcernsLowHighHighAnder S et alHighSome ConcernsLowSome ConcernsLowHighHighTOLL19 C2-JOHighSome ConcernsLowSome ConcernsLowHighHighAddEtaland S et al (Lintar Linversity)HighSome ConcernsLowSome ConcernsLowHighHighProtectiniMadatask V et alHighSome ConcernsLowSome ConcernsLowHighHighAddEtaland S et al (Lintar Linversity)HighSome ConcernsLowSome ConcernsLowHighHighProtectiniHighSome ConcernsLowSome ConcernsLowHighHighHighAddEtaland S et al (Lintar Linversity)HighSome ConcernsLowLowHighHighProtectiniHighSome ConcernsLowSome ConcernsLowHighHighAddEtaland S et al (Lintar Linversity)HighSome ConcernsLowLowHighHighAddEtaland S et al (AB-DRUG-SARS-004	High	Low	Low	Low	Low	High	High
FunctionNPART-PlasmaLowLowLowLowLowLowLowLowLowLowLowLowLowLowHighCOVID-LambdaLowSome ConcernsLowSome ConcernsLowLowHighHighPICP19HighHighSome ConcernsLowSome ConcernsLowHighHighPICP19HighSome ConcernsLowSome ConcernsLowHighHighAmet S et alHighSome ConcernsLowSome ConcernsLowHighHighAmet S et alHighSome ConcernsLowSome ConcernsLowHighHighAbStalam S et al (Tinta University)HighSome ConcernsLowSome ConcernsLowHighHighPolectinAHighSome ConcernsLowSome ConcernsLowHighHighGRRQLSSHighSome ConcernsLowSome Conc	Q-PROTECT	Low	Low	Low	Low	Low	Low	Low
COVID-LunixdaLowSome ConcernsLowSome ConcernsLowLowLowHighPICP19HighSome ConcernsLowSome ConcernsLowHighHighHighMatter K et alHighSome ConcernsLowLowLowHighHighHighAbdressints K et alHighSome ConcernsLowLowLowHighHighHighTOLLE1922-L00HighHighSome ConcernsLowSome ConcernsLowHighHighAbdressints S et al (Inta University)HighSome ConcernsLowSome ConcernsLowHighHighProtech-MHighSome ConcernsLowSome ConcernsLowHighHighAbdressints S et (Inta University)HighSome ConcernsLowSome ConcernsLowLowSome ConcernsLowLowSome ConcernsLowLowSome ConcernsLowLowSome ConcernsLow	Hassan M et al	High	Low	Low	Low	Low	High	High
COVID-LunixdaLowSome ConcernsLowSome ConcernsLowLowLowHighPICP19HighSome ConcernsLowSome ConcernsLowHighHighHighMatter K et alHighSome ConcernsLowLowLowHighHighHighAbdressints K et alHighSome ConcernsLowLowLowHighHighHighTOLLE1922-L00HighHighSome ConcernsLowSome ConcernsLowHighHighAbdressints S et al (Inta University)HighSome ConcernsLowSome ConcernsLowHighHighProtech-MHighSome ConcernsLowSome ConcernsLowHighHighAbdressints S et (Inta University)HighSome ConcernsLowSome ConcernsLowLowSome ConcernsLowLowSome ConcernsLowLowSome ConcernsLowLowSome ConcernsLow	FundacionINFANT-Plasma	Low	Low	Low	Low	Low	Low	Low
Needed at PICP19LowSome ConcernsLowSome ConcernsLowLowMayHighMakhar K et alHighSome ConcernsLowLowLowHighHighAhmed S et alHighLowLowLowLowHighHighAhmed S et alHighLowLowLowLowHighHighAhmed S et alHighSome ConcernsLowSome ConcernsLowHighHighAbde Elasalm S et al (Titat University)HighSome ConcernsLowSome ConcernsLowHighHighAbde Salam S et al (Titat University)HighSome ConcernsLowSome ConcernsLowHighHighAdde Salam S et al (Titat University)HighSome ConcernsLowLowMakondo V et alHighHighAdde Salam S et al (Titat University)HighSome ConcernsLowLowSome ConcernsLowLowSome ConcernsLowHighAdde Salam S et al (Titat University)LowLowSome ConcernsLowLowSome ConcernsLowLowSome ConcernsLowLowSome ConcernsLowLowSome ConcernsLowLowSome ConcernsLowLowSome ConcernsLow <td>COVID-Lambda</td> <td>Low</td> <td>Some Concerns</td> <td>low</td> <td>Some Concerns</td> <td>low</td> <td>Low</td> <td>High</td>	COVID-Lambda	Low	Some Concerns	low	Some Concerns	low	Low	High
PiCP19HighSome ConcernsLowSome ConcernsLowHighHighMukhar K alHighLowLowLowLowHighHighAhmed S at alHighLowLowLowLowHighHighTOLL (54:02-L00HighHighSome ConcernsLowSome ConcernsLowHighHighAbde:Balain S et al (Inita University)HighSome ConcernsLowSome ConcernsLowHighHighProtectin.MHighSome ConcernsLowSome ConcernsLowHighHighAbde:Balain SCHighSome ConcernsLowSome ConcernsLowHighHighAbde:Balain SCHighSome ConcernsLowSome ConcernsLowHighHighARGLESHighSome ConcernsLowSome ConcernsLowLowLowLowARGLESLowLowLowSome ConcernsLowLowSome ConcernsLowLowLowACTL-2LowLowComLowLowLowLowSome ConcernsLowLowLowLowLowRECOVERYLow								
Makhar K et alHighSome ConcernsLowSome ConcernsLowHighHighAhmed S et alHighLowLowLowLowLowHighHighAbde S et alHighSome ConcernsLowSome ConcernsLowHighHighAbde Staliam S et al (Tatta University)HighSome ConcernsLowSome ConcernsLowHighHighAbde Staliam S et al (Tatta University)HighSome ConcernsLowSome ConcernsLowHighHighMakinards V et alHighSome ConcernsLowSome ConcernsLowHighHighGARGLESLowLowSome ConcernsLowSome ConcernsLowSome ConcernsLowSome ConcernsLowLowLowSome ConcernsLow								
Ahmed S et alHighLowLowLowLowLowHighHighHighTTOLL-19-02-400HighSome ConcernsLowSome ConcernsLowHighHighAbd-ElsalamHighSome ConcernsLowSome ConcernsLowHighHighProtectinHighSome ConcernsLowSome ConcernsLowHighHighProtectinHighSome ConcernsLowSome ConcernsLowHighHighGARCLESHighSome ConcernsLowSome ConcernsLowHighHighCRACLESLowLowSome ConcernsLowLowSome ConcernsLowSome ConcernsLowCRACLESLowLowLowSome ConcernsLowLowLowSome ConcernsLowLowSome ConcernsLowLowLowSome ConcernsLowLowLowSome ConcernsLowLowLowSome ConcernsLow <td></td> <td></td> <td></td> <td></td> <td></td> <td></td> <td>-</td> <td>-</td>							-	-
ITOLLC19-02-4-00HighSome ConcernsLowSome ConcernsLowHighHighHighAbd-Bastam S et al (Tanta University)HighSome ConcernsLowSome ConcernsLowHighHighMationado V et alHighSome ConcernsLowSome ConcernsLowHighHighMationado V et alHighSome ConcernsLowSome ConcernsLowHighHighCARROLESLowSome ConcernsLowSome ConcernsLowSome ConcernsSome ConcernsLowSome ConcernsSome ConcernsSome ConcernsSome ConcernsSome ConcernsSome ConcernsSome ConcernsSome ConcernsLowSome ConcernsSome ConcernsSome ConcernsSome ConcernsLowSome ConcernsLowSome ConcernsLowSome ConcernsLowSome ConcernsLowSome ConcernsLowSome ConcernsLowSome ConcernsLowLowSome ConcernsLowLowSome ConcernsLowLowLowSome ConcernsLowL								-
Abd-Elsalam S et al (Tanta University)HighSome ConcernsLowSome ConcernsLowHighHighProtectin-MHighSome ConcernsLowSome ConcernsLowHighHighGARCLESHighSome ConcernsLowSome ConcernsLowHighHighGARCLESHighLowLowSome ConcernsLowHighHighERSULowLowLowLowLowLowConcernsLowSome ConcernsLowERSULowLowLowLowLowLowLowConcernsLowConcernsLowConcernsLowLowLowLowLowLowLowLowLowConcernsElsoSome ConcernsLow<								
Projectin-MHighSome ConcernsLowSome ConcernsLowHighHighMaldonado Y et alHighSome ConcernsLowSome ConcernsLowHighHighGARCUESHighSome ConcernsLowSome ConcernsLowHighHighERSULowLowSome ConcernsLowLowSome ConcernsLowSome ConcernsLowSAINTLowLowLowLowLowLowLowSome ConcernsLowSome ConcernsLowLowSome ConcernsLowLowSome ConcernsLow								
Medianda Vet alHighSome ConcernsLowSome ConcernsLowHighHighGARGLESHighNome ConcernsLowSome ConcernsLowHighHighGRNLLowLowLowLowLowSome ConcernsSome ConcernsSome ConcernsSAINTLowLowLowLowLowLowLowSome ConcernsLowLowLowLowLowSome ConcernsLow<			Some Concerns	Low	Some Concerns	Low		-
Medianda Vet alHighSome ConcernsLowSome ConcernsLowHighHighGARGLESHighNome ConcernsLowSome ConcernsLowHighHighGRNLLowLowLowLowLowSome ConcernsSome ConcernsSome ConcernsSAINTLowLowLowLowLowLowLowSome ConcernsLowLowLowLowLowSome ConcernsLow<	Prolectin-M	High	Some Concerns	Low	Some Concerns	Low	High	High
GARGLESHighKome ConcernsLowSome ConcernsLowHighHighERSulLowLowSome ConcernsLowLowSome ConcernsSome ConcernsSome ConcernsSome ConcernsLowLowLowLowLowLowLowLowSome ConcernsSome ConcernsLowLowSome ConcernsSome ConcernsLowLowSome ConcernsLowLowLowSome ConcernsLow <t< td=""><td>Maldonado V et al</td><td>High</td><td>Some Concerns</td><td>Low</td><td>Some Concerns</td><td>Low</td><td>High</td><td>High</td></t<>	Maldonado V et al	High	Some Concerns	Low	Some Concerns	Low	High	High
ERSulLowLowLowLowLowLowLowComSome ConcentsSome ConcentsSAINTLowLowLowLowLowLowLowLowLowLowLowACTT-2CowLowLowLowLowLowLowSome ConcentsSome ConcentsSome ConcentsSome ConcentsSome ConcentsSome ConcentsSome ConcentsSome ConcentsSome ConcentsLow <td< td=""><td></td><td></td><td>Some Concerns</td><td></td><td></td><td></td><td></td><td></td></td<>			Some Concerns					
SAINTLowLowLowLowLowLowLowLowLowLowLowLowLowLowSome ConcernsLowLowSome ConcernsSome ConcernsLowLowSome ConcernsSome ConcernsLowLowSome ConcernsSome ConcernsLowLowSome ConcernsLowLowSome ConcernsLowLowLowSome ConcernsLow								
ACTP-2 Low Some Concerns Low								
RECOVERY Low Some Concerns Low								
EDD.2801-1001 Low High ACTI-X3TICO Low Some Concerns Low Some Concerns Low Some Concerns Low High								
Winneich Low Low <thlow< th=""> Low <thlow< th=""> <thlow< <="" td=""><td></td><td>LOW</td><td></td><td></td><td></td><td></td><td></td><td></td></thlow<></thlow<></thlow<>		LOW						
Roadeh F et al Low Some Concerns Low Some Concerns Low High High Babalola et al High Some Concerns Low Some Concerns Low High		1	LOW					
ACTIV-3/TICO Low Low Some Concerns Low Low Low Low Low High High Chadra /Z et al High Some Concerns Low Some Concerns Low High High Bablycio L et al High Some Concerns Low Some Concerns Low High High Bablacia et al High Some Concerns Low Some Concerns Low High High REMAPL-CAP-coldizumab Ow Some Concerns Low Some Concerns Low High High Abdelmaksoud AA et al High Some Concerns Low Some Concerns Low Low High High Kift R et al Low Some Concerns Low Low<					llow	LOW	LOW	LOW
Chachar AZ et al High Some Concerns Low Some Concerns Low High High Bakylova LA et al High Some Concerns Low Some Concerns Low High High Bakylova LA et al High Some Concerns Low Some Concerns Low High High REMAP-CAP-todiEumab Low Some Concerns Low Some Concerns Low High High REMAP-CAP-todiEumab Low Some Concerns Low Some Concerns Low High High Abdemaksoud Act al High Some Concerns Low Some Concerns Low High High Kifk Ret al Low Some Concerns Low	Weinreich	Low						
Balykova LA et al High Some Concerns Low Some Concerns Low High High Balabiole et al High Some Concerns Low Some Concerns Low High High Balabiole et al High Some Concerns Low Some Concerns Low High High REMAP-CAP-toditzumab Low Some Concerns Low Low High High Abdemaksoud AA et al High Some Concerns Low Some Concerns Low High High REPLACE COVID Low Some Concerns Low Some Concerns Low Low Low Low Low Low	Weinreich Roozbeh F et al	Low Low	Some Concerns	Low	Some Concerns	Low	Low	
Balkova LA et al High Some Concerns Low Low High High Babalola et al High Some Concerns Low Some Concerns Low High High Babalola et al High Some Concerns Low Some Concerns Low High High REMAP-CAP- toolizumab Low Some Concerns Low Low High High Abdemaksoud AA et al High Some Concerns Low Some Concerns Low High High Kifit Ret al Low Some Concerns Low Some Concerns Low Low Low Low Low Low Low	Weinreich Roozbeh F et al ACTIV-3/TICO	Low Low	Some Concerns	Low	Some Concerns	Low	Low Low	
Babalola et al High Some Concerns Low Some Concerns Low High High REMA-CAP-calizumab Low Some Concerns Low Some Concerns Low Low High High Abdefinational Act al Implicit Some Concerns Low Some Concerns Low High High Abdefinational Act al Low Some Concerns Low Some Concerns Low Low Low High High REPLACE COVID Low Some Concerns Low Some Concerns Low Some Concerns Low Low Low High <td>Weinreich Roozbeh F et al ACTIV-3/TICO</td> <td>Low Low Low</td> <td>Some Concerns Low</td> <td>Low Some Concerns</td> <td>Some Concerns Low</td> <td>Low Low</td> <td>Low Low</td> <td>High</td>	Weinreich Roozbeh F et al ACTIV-3/TICO	Low Low Low	Some Concerns Low	Low Some Concerns	Some Concerns Low	Low Low	Low Low	High
REMAP-CAP - todiizumab Low Some Concerns Low Some Concerns Low Magh Abdemaksoud AA et al High Some Concerns Low Some Concerns Low High High REPLACE-COVID Low Some Concerns Low Some Concerns Low High High Kift R et al Low Some Concerns Low Low Some Concerns Low Low Low <t< td=""><td>Weinreich Roozbeh F et al ACTIV-37TICO Chachar AZ et al</td><td>Low Low Low High</td><td>Some Concerns Low Some Concerns</td><td>Low Some Concerns Low</td><td>Some Concerns Low Some Concerns</td><td>Low Low Low</td><td>Low Low High</td><td>High High</td></t<>	Weinreich Roozbeh F et al ACTIV-37TICO Chachar AZ et al	Low Low Low High	Some Concerns Low Some Concerns	Low Some Concerns Low	Some Concerns Low Some Concerns	Low Low Low	Low Low High	High High
Abdelmakacud AA et al High Some Concerns Low Some Concerns Low High High REPLACE COVID Low Some Concerns Low Some Concerns Low Low High KIRI R et al Low High Some Concerns	Weinreich Roozbeh F et al ACTIV-3/TICO Chachar AZ et al Balykova LA et al	Low Low Low High High	Some Concerns Low Some Concerns Some Concerns	Low Some Concerns Low Low	Some Concerns Low Some Concerns Some Concerns	Low Low Low Low	Low Low High High	High High High
REFLACE COVID Low Some Concerns Low Low Low High Kitr Ret al Low High	Weinreich Roozbeh F et al ACTIV-3/TICO Chachar AZ et al Balykova LA et al Babalolo et al	Low Low High High High	Some Concerns Low Some Concerns Some Concerns Some Concerns	Low Some Concerns Low Low Low	Some Concerns Low Some Concerns Some Concerns Some Concerns	Low Low Low Low Low	Low Low High High High	High High High High
Krifi Ret al Low High Um Kumar P et al High Some Concerns Low Some Concerns Low High High High KVFAX0A2-CoV/2020 High Low Low Low Low High High VERCAR-TUC High Some Concerns Low Some Concerns Low High High COVIFERON Low Some Concerns Low Some Concerns Low Low Some Concerns Low Low Some Concerns Low High High High High High High High High High	Weinreich Roozbeh F et al ACTIV-3/TICO Chachar AZ et al Balykova LA et al Babalola et al REMAP-CAP - todilizumab	Low Low High High Low	Some Concerns Low Some Concerns Some Concerns Some Concerns Some Concerns	Low Some Concerns Low Low Low Low	Some Concerns Low Some Concerns Some Concerns Some Concerns Some Concerns	Low Low Low Low Low	Low Low High High Low	High High High High High
Kumari P et al High Some Concerns Low Some Concerns Low High High FK/FAXDA-CoV/Z020 High Low Low Low Low High High IVERCAR-TUC High Some Concerns Low Some Concerns Low High High OVERCAR-TUC High Some Concerns Low Some Concerns Low High High COVIFERN Low Some Concerns Low Some Concerns Low Low Some Concerns Low High High </td <td>Weinreich Roozbeh F et al ACTIV-3/TICO Chachar AZ et al Babalola et al REMAP-CAP - toalizumab Abdelmaksoud AA et al</td> <td>Low Low High High Low High</td> <td>Some Concerns Low Some Concerns Some Concerns Some Concerns Some Concerns</td> <td>Low Some Concerns Low Low Low Low Low</td> <td>Some Concerns Low Some Concerns Some Concerns Some Concerns Some Concerns</td> <td>Low Low Low Low Low Low</td> <td>Low Low High High Ligh High</td> <td>High High High High High High</td>	Weinreich Roozbeh F et al ACTIV-3/TICO Chachar AZ et al Babalola et al REMAP-CAP - toalizumab Abdelmaksoud AA et al	Low Low High High Low High	Some Concerns Low Some Concerns Some Concerns Some Concerns Some Concerns	Low Some Concerns Low Low Low Low Low	Some Concerns Low Some Concerns Some Concerns Some Concerns Some Concerns	Low Low Low Low Low Low	Low Low High High Ligh High	High High High High High High
FK/FAVD0A-CoV/2020 High Low Low Low Low High High IVERCAR-TUC High Some Concerns Low Some Concerns Low High High COVIEFER/N Low Some Concerns Low Low Low High RECOVERY-Plasma Low Some Concerns Low Low Low Some Concerns Interferon in COVID (Alay Darazam 1 et al) Low Some Concerns Low Some Concerns Low Low High AB-DRUG-SARS-D04 (Cadegiani FA et al) High Some Concerns Low Some Concerns Low High High JamailMoghadmaSinhiali S et al High Some Concerns Low Some Concerns Low High High	Weinreich Roozbeh F et al ACTIV-3/TICO Chachar AZ et al Babalola et al Babalola et al REMAPC-AP - tooliizumab Abdelmaksoud AA et al REPLACE COVID	Low Low High High Low High Low	Some Concerns Low Some Concerns Some Concerns Some Concerns Some Concerns Some Concerns	Low Some Concerns Low Low Low Low Low Low	Some Concerns Low Some Concerns Some Concerns Some Concerns Some Concerns Some Concerns	Low Low Low Low Low Low Low	Low High High High Low High Low	High High High High High High
IVERCAR-TUC High Some Concerns Low Some Concerns Low High High COV/TERRON Low Some Concerns Low Some Concerns Low Low High RECOVER/Velsama Low Some Concerns Low Low Some Concerns Low Low Some Concerns Low Low Some Concerns Low Low Some Concerns Low Low High High High High Some Concerns Low Low Low High	Weinreich Rootzbeh F et al ACTIV-3/TICO Chachar AZ et al Bałykova LA et al Baładola et al Baładola et al REMAP-CAP - todilizumab Abdelmaksoud AA et al REPLACE COVID Krift R et al	Low Low High High High Low Low Low	Some Concerns Low Some Concerns Some Concerns Some Concerns Some Concerns Some Concerns Low	Low Some Concerns Low Low Low Low Low Low Low	Some Concerns Low Some Concerns Some Concerns Some Concerns Some Concerns Some Concerns Low	Low Low Low Low Low Low Low	Low Low High High Low Low Low	High High High High High High Low
IVERCAR-TUC High Some Concerns Low High High COVIFERON Low Some Concerns Low Some Concerns Low High COVIFERON Low Some Concerns Low Some Concerns Low Low High RECOVER/Valarna Low Some Concerns Low Low Some Concerns Low Some Concerns Low Some Concerns Low Some Concerns Low Low Main High Some Concerns Low Low Low High High High Some Concerns Low Low Low High High High Some Concerns Low Low Low High High <t< td=""><td>Weinreich Rootzbeh F et al ACTIV-3/TICO Chachar AZ et al Bałykova LA et al Baładola et al Baładola et al REMAP-CAP - todilizumab Abdelmaksoud AA et al REPLACE COVID Krift R et al</td><td>Low Low High High High Low Low Low</td><td>Some Concerns Low Some Concerns Some Concerns Some Concerns Some Concerns Some Concerns Low</td><td>Low Some Concerns Low Low Low Low Low Low Low</td><td>Some Concerns Low Some Concerns Some Concerns Some Concerns Some Concerns Some Concerns Low</td><td>Low Low Low Low Low Low Low Low</td><td>Low Low High High Low Low Low</td><td>High High High High High High Low</td></t<>	Weinreich Rootzbeh F et al ACTIV-3/TICO Chachar AZ et al Bałykova LA et al Baładola et al Baładola et al REMAP-CAP - todilizumab Abdelmaksoud AA et al REPLACE COVID Krift R et al	Low Low High High High Low Low Low	Some Concerns Low Some Concerns Some Concerns Some Concerns Some Concerns Some Concerns Low	Low Some Concerns Low Low Low Low Low Low Low	Some Concerns Low Some Concerns Some Concerns Some Concerns Some Concerns Some Concerns Low	Low Low Low Low Low Low Low Low	Low Low High High Low Low Low	High High High High High High Low
COVIFERON Low Some Concerns Low Some Concerns Low Low High RECOVERY-Plasma Low Some Concerns Low Low Low Some Concerns Low High High High High Some Concerns Low Low Low High H	Weinreich Roozbeh F et al ACTIV-3/TICO Chachar AZ et al Babalola et al Babalola et al REMAP-CAP - todilzumab Abdelmäksoud AA et al REPLACE COVID Kirti R et al Kumar P et al	Low Low High High High Low Low Low High	Some Concerns Low Some Concerns Some Concerns Some Concerns Some Concerns Some Concerns Low Some Concerns	Low Some Concerns Low Low Low Low Low Low Low Low	Some Concerns Low Some Concerns Some Concerns Some Concerns Some Concerns Some Concerns Low Some Concerns	Low Low Low Low Low Low Low Low Low	Low Low High High Low High Low Low High	High High High High High Low High
RECOVERY-Plasma Low Some Concerns Low Low Some Concerns Low Some Concerns Low Some Concerns Low Low Migh AB-DRUG-SAR5-004 (Cadegiani FA et al) High Some Concerns Low Some Concerns Low High High JamaIMbghadamSiahkali S et al High Some Concerns Low Some Concerns Low High High	Weinreich Rootzbeh F et al ACTIV-3/TICO Chachar AZ et al Bahyloova LA et al Bahyloova LA et al REMAP-CAP - tooliizumab Abdelmaksoud AA et al REPLACE COVID Krift Ret al Kumari P et al FKFAV00A-CoV/2020	Low Low High High Low Low Low High	Some Concerns Low Some Concerns Some Concerns Some Concerns Some Concerns Some Concerns Low Some Concerns Low	Low Some Concerns Low Low Low Low Low Low Low Low Low Low	Some Concerns Low Some Concerns Some Concerns Some Concerns Some Concerns Some Concerns Low Some Concerns Low	Low Low Low Low Low Low Low Low Low Low	Low Low High High High Low Low Low High High	High High High High High Low High High
Interferon in COVID (Alavi Darazam I et al) Low Some Concerns Low Some Concerns Low High AB-DRUG-SARS-004 (Cadegiani FA et al) High Some Concerns Low Some Concerns Low High High JamaliMoghadamSiahkali S et al High Some Concerns Low Some Concerns Low High High	Weinreich Rootzehr F et al ACTIV-3/TICO Chachar AZ et al Bałykova LA et al Bałykova LA et al REMAP-CAP - todiizumab Abdelmaksoud AA et al REPLACE COVID Kirdi R et al Kuman F et al FK/FAV00A-CoV/2020 IVERCAR-TUC	Low Low High High Low High Low High High	Some Concerns Low Some Concerns Some Concerns Some Concerns Some Concerns Some Concerns Low Some Concerns Low Some Concerns	Low Some Concerns Low Low Low Low Low Low Low Low Low Low	Some Concerns Low Some Concerns Some Concerns Some Concerns Some Concerns Some Concerns Low Some Concerns Low Some Concerns	Low Low Low Low Low Low Low Low Low Low	Low Low High High Low Low Low High High	High High High High High Low High High
AB-DRUG-SARS-004 (Cadegiani FA et al) High Some Concerns Low Some Concerns Low High High JamaliMoghadamSiahkali S et al High Some Concerns Low Some Concerns Low High High	Weinreich Roozbeh F et al ACTIV-3/TICO Chachar AZ et al Balykova LA et al Balykova LA et al Balykova Chalkar REMAP-CAP - toairsumab Abdelmaiskou AA et al REPLACE COVID Kirdi Ret al KKIRANDAL-CoV/2020 IVERCAR-TUC COVIEERCN	Low Low High High Low Low Low High High High High Low	Some Concerns Low Some Concerns Some Concerns Some Concerns Some Concerns Some Concerns Low Some Concerns Low Some Concerns Some Concerns Some Concerns Some Concerns	Low Some Concerns Low Low Low Low Low Low Low Low Low Low	Some Concerns Low Some Concerns Some Concerns Some Concerns Some Concerns Low Some Concerns Low Some Concerns Low Some Concerns Some Concerns Some Concerns Some Concerns	Low Low Low Low Low Low Low Low Low Low	Low Low High High Low High Low High High High Low	High High High High High Low High High High
JamailMoghadamSiahkali Set al High Some Concerns Low Some Concerns Low High High	Weinreich Rootzbeh F et al ACTIV-3/TICO Chachar AZ et al Bahylova LA et al Bahalola et al REMAP-CAP - toalitzumab Abdelmaksoud AA et al REPLACE COVID Kriti Ret al Kumari P et al FKFAV00A-CoV/2020 IV/ERCAR-TUC COV/FERCN	Low Low High High Low Low Low High High High Low Low Low Low Low	Some Concerns Low Some Concerns Some Concerns Some Concerns Some Concerns Some Concerns Low Some Concerns Low Some Concerns Some Concerns Some Concerns	Low Some Concems Low Low Low Low Low Low Low Low Low Low	Some Concerns Low Some Concerns Some Concerns Some Concerns Some Concerns Some Concerns Low Some Concerns Low Some Concerns Low Some Concerns Low	Low Low Low Low Low Low Low Low Low Low	Low Low High High Low Low Low High High High Low Low Low Low Low	High High High High High Low High High High High High Some Concerns
	Weinreich Roozbeh F et al ACTIV-3/TICO Chachar AZ et al Babalola et al Babalola et al Babalola et al REMAP-CAP - todilizumab Abdelmásoud AA et al REPLACE COVID Kimari P et al FK/FAV00A-CoV/2020 IVERCAR-TUC COVIERRON RECOVERY-Plasma Interferon in COVID (Alavi Darazam I et al)	Low Low High High Low High Low High High High High Low Low Low Low	Some Concerns Low Some Concerns Some Concerns Some Concerns Some Concerns Low Some Concerns Low Some Concerns Some Concerns Some Concerns Some Concerns	Low Some Concems Low Low Low Low Low Low Low Low Low Low	Some Concerns Low Some Concerns Some Concerns Some Concerns Some Concerns Low Some Concerns Low Some Concerns Low Some Concerns Low Some Concerns Low Some Concerns	Low Low Low Low Low Low Low Low Low Low	Low Low High High Low Low High High High Low Low Low	High High High High High High Low High High High Some Concerns High
Sedighiyan M et al High Some Concerns Low Some Concerns Low High High High	Weinreich Rootboh F et al ACTIV-3TICO Chachar AZ et al Babylova LA et al Babylova LA et al REMAP-CAP - toolizumab Abdernatisoud AA et al REPLACE COVID Krift Ret al Kumari P et al FK/FAV0DA-CoV/2020 IV/ERCAR-TUC COVIEFERON RECOVERV-Plasma Interferon in COVID (Alavi Darazam I et al) AB-DRUG-SARS-004 (Cadegiani FA et al)	Low Low High High Low Low Low High High High High High Low Low Low Low	Some Concerns Low Some Concerns Some Concerns Some Concerns Some Concerns Some Concerns Low Some Concerns Low Some Concerns Some Concerns Some Concerns Some Concerns	Low Some Concerns Low Low Low Low Low Low Low Low Low Low	Some Concerns Low Some Concerns Some Concerns Some Concerns Some Concerns Low Some Concerns Low Some Concerns Low Some Concerns Some Concerns Some Concerns Some Concerns Some Concerns	Low Low Low Low Low Low Low Low Low Low	Low High High Low Low Low Low High High High Low Low Low Low Low	High High High High High High Low High High High Some Concerns High
	Weinreich Rootzbeh F et al ACTIV-3/TICO Chechar AZ et al Balykova LA et al Balykova LA et al Balykova LA et al REMAP-CAP - toolitzumab Abdelmaksoud AA et al REPLACE COVID Krift Ret al Kumari P et al FKFAV00A-CoV/2020 IVERCAR-TUC COVIFERON RECOVERY-Plasma Interferon in COVID (Alavi Darazam 1 et al) AB-DRUG-SARS-004 (Cadegiani FA et al) JamailMoghadamSiahkali S et al	Low Low High High Low Low Low High High High High High High High	Some Concerns Low Some Concerns Some Concerns Some Concerns Some Concerns Some Concerns Low Some Concerns Some Concerns Some Concerns Some Concerns Some Concerns Some Concerns Some Concerns Some Concerns	Low Some Concerns Low Low Low Low Low Low Low Low Low Low	Some Concerns Low Some Concerns Some Concerns Some Concerns Some Concerns Low Some Concerns Low Some Concerns Some Concerns Low Some Concerns Some Concerns Some Concerns Some Concerns	Low	Low Low High High Low Low Low High High Low Low Low Low Low High	High High High High High High Low High High High High High High High





8

						1999 - 1999 - 1999 - 1999 - 1999 - 1999 - 1999 - 1999 - 1999 - 1999 - 1999 - 1999 - 1999 - 1999 - 1999 - 1999 -	
Roostaei A et al	High	Low	Low	Low	Low	High	High
Bee-Covid	Low	Some Concerns	Low	Some Concerns	Low	Low	High
SEOT	High	Some Concerns	Low	Some Concerns	Low	High	High
RIVET-COV	High	Some Concerns	Low	Some Concerns	Low	High	High
Rezai M et al	Low	Low	Low	Low	Low	Low	Low
Spoorthi V et al	High	Some Concerns	Low	Some Concerns	Low	High	High
Raad H et al	High	Low	Low	Low	Low	High	High
IVE-COV	High	Some Concerns	Low	Some Concerns	Low	High	High
Okumus	High	Some Concerns	Low	Some Concerns	Low	High	High
		Some Concerns	Low	Low	Low		Some Concerns
Veiga	Low					Low	
Gottlieb	Low	Low	Low	Low	Low	Low	Low
BRACE CORONA	Low	Some Concerns	Some Concerns	Low	Low	Some Concerns	Some Concerns
CORIMUNO-ANA-1	Low	Some Concerns	Low	Some Concerns	Low	Low	High
Thakar A et al	High	Some Concerns	Low	Some Concerns	Low	High	High
Onal H et al	High	High	Low	Some Concerns	Low	High	High
Tang X et al	Low	Some Concerns	Low	Low	Low	Low	Low
COLCORONA	Low	Some Concerns	Low	Low	Low	Low	Low
Lopardo	Low	Low	Low	Low	High	Low	Low
Dabbous HM et al	High	Some Concerns	Low	Some Concerns	Low	High	High
ATTRACT	Low	Some Concerns	Low	Low	Low	Low	Low
Ranjbar K et al	Some Concerns	Low	Low	Low	Low	Some Concerns	Some Concerns
EAT-DUTA AndroCoV	Low	Low	High	Low	Low	High	High
Famoosh G et al	Some Concerns	Some Concerns	High	Some Concerns	Low	High	High
Khalili H et al	Low	Some Concerns	Low	Some Concerns	Low	Low	High
Baklaushev VP et al	High	Some Concerns	Low	Some Concerns	Low	High	High
KILLER	High	Some Concerns	Low	Some Concerns	Low	High	High
HYDRA	Low	Some Concerns	Low	Low	Low	Low	Low
Sali S et al	High	Some Concerns	Low	Some Concerns	Low	High	High
NITFQM0320OR	High	Some Concerns	Low	Some Concerns	Low	High	High
SVU-MED-CHT019-420860	High	Some Concerns	Low	Some Concerns	Low	High	High
STOIC		Some Concerns		Some Concerns			
	Low		Low		Low	Low	High
Borges M et al	High	Some Concerns	Low	Some Concerns	Low	High	High
RECOVERY-TCZ	Low	Some Concerns	Low	Low	Low	Low	Some Concerns
COVIDAtoZ -Zinc	Low	Some Concerns	Low	Low	Low	Low	Some Concerns
COVIDAtoZ - Vit C	Low	Some Concerns	Low	Low	Low	Low	Some Concerns
COVID-19 Early Treatment	Low	Some Concerns	Low	Low	Low	Low	Low
Shogenova LV et al	High	Some Concerns	Low	Some Concerns	Low	High	High
EFC16844	Low	Some Concerns	Low	Low	Low	Low	Low
ARTI-19	High	Some Concerns	Low	Some Concerns	Low	High	High
Purwati	High	Some Concerns	Low	Some Concerns	Low	High	High
VB-N-IVIG-COVID-19/2020-CT2	High	Some Concerns	Low	Some Concerns	Low	High	High
Jamaati H et al	High	Some Concerns	Low	Some Concerns	Low	High	High
Beltran-HCQ	High	Some Concerns	Low	Some Concerns	Low	High	High
Beltran-Ivermectin		Some Concerns	Low	Some Concerns	Low		
	High					High	High
ZINC COVID	Low	Some Concerns	Low	Low	Low	Low	Low
PATCH 1	Low	Some Concerns	Low	Some Concerns	Low	Low	High
AB-DRUG-SARS-004	High	Some Concerns	Low	Some Concerns	Low	High	High
Nouri-Vaskeh M et al	High	Some Concerns	Low	Some Concerns	Low	High	High
Lopez-Medina	Low	Some Concerns	Low	Low	Low	Low	Low
Lakkireddy M et al	High	Some Concerns	Low	Some Concerns	Low	High	High
Silva	High	Some Concerns	Low	Some Concerns	Low	High	High
PRINCIPLE	Low	Some Concerns	Some Concerns	Some Concerns	Low	Some Concerns	High
Bermejo Galan	Low	Some Concerns	Low	Low	Low	Low	Low
Pott-Junior	Low	Some Concerns	Low	Some Concerns	Low	Low	High
Mikhaylov	Low	Some Concerns	Low	Some Concerns	Low	Low	High
2GAMMACOVID-19	High	Some Concerns	Low	Some Concerns	Low	High	High
AAAS9924	Low	Low	Some Concerns	Some Concerns	Low		Some Concerns
Tolouian et al	Low	Some Concerns	Low	Some Concerns	Low	Low	
							High
ElZein R et al	High	Some Concerns	Low	Some Concerns	Low	High	High
PEGI.20.002 MASHLCOVID	High	Some Concerns	Low	Some Concerns	Low	High	High
	Low	Some Concerns	Low	Low	Low	Low	Low
INSPIRATION	Low	Some Concerns	Low	Low	Low	Low	Low
Zarychanski	Low	Some Concerns	Low	Low	Low	Low	Low
Santos PSS et al	Low	Some Concerns	Low	Low	Low	Low	Low
Solaymani-Dodaran M et al	Low	Some Concerns	Low	Low	Low	Low	Low
TD-0903-0188	High	Some Concerns	Low	Some Concerns	Low	High	High
DISCOVER	Low	Some Concerns	Low	Low	Low	Low	Low
SURG-2020-28683	Low	Some Concerns	Low	Low	Low	Low	Low
Alavi-Moghaddam M et al	High	Some Concerns	Low	Some Concerns	Low	High	High
CT-P59 3.2		Some Concerns	Low	Low	Low	Low	Low
	Low					High	High
Yadollahzadeh M et al	Low High	Some Concerns	Low	Some Concerns	Low	nign	
			Low Low	Some Concerns Low	Low Low	Low	Low
Yadollahzadeh M et al	High	Some Concerns					
Yadollahzadeh M et al BBCovid Hanna Huang Y et al	High Low High	Some Concerns Some Concerns Some Concerns	Low Low	Low	Low	Low High	Low High
Yadollahzadeh M et al BBCovid Hanna Huang Y et al Gayntidinova VV et al	High Low	Some Concerns Some Concerns Some Concerns Some Concerns	Low Low Low	Low Some Concerns	Low	Low	Low High High
Yadollahzadeh M et al BBCovid Hanna Huang Y et al Gaynitdinova VV et al K031-120	High Low High High Low	Some Concerns Some Concerns Some Concerns Some Concerns Some Concerns	Low Low Low	Low Some Concerns Some Concerns Some Concerns	Low Low Low Low	Low High High Low	Low High High High
Yadollahzadeh M et al BBCovid Hanna Huang Y et al Gayntidinova VV et al K031-120 Bettran Gonzalez JL et al	High Low High High Low High	Some Concerns Some Concerns Some Concerns Some Concerns Some Concerns Some Concerns	Low Low Low Low	Low Some Concerns Some Concerns Some Concerns Some Concerns	Low Low Low Low Low	Low High High Low High	Low High High High High
Yadollahzadeh M et al BBCovid Hanna Huang Y et al Geynitdinova VV et al K031-120 Beltran Gonzalez JL et al Doaei S et al	High Low High Low High Low	Some Concerns Some Concerns Some Concerns Some Concerns Some Concerns Some Concerns Some Concerns	Low Low Low Low Low Some Concerns	Low Some Concerns Some Concerns Some Concerns Some Concerns Some Concerns	Low Low Low Low Low Low	Low High High Low High Some Concerns	Low High High High High
Yadollahzadeh M et al BBCovid Hanna Huang Y et al Gaynitdinova VV et al K031-120 Beltran Gonzalez JL et al Doaei S et al COVID-AIV	High Low High Low High Low High	Some Concerns Some Concerns Some Concerns Some Concerns Some Concerns Some Concerns Some Concerns	Low Low Low Low Low Low Low Some Concerns Low	Low Some Concerns Some Concerns Some Concerns Some Concerns Some Concerns Some Concerns	Low Low Low Low Low Low Low Low	Low High High Low High Some Concerns High	Low High High High High High
Yadollahzadeh M et al BBCovid Hanna Huang Y et al Gayntidinova VV et al K031-120 Bettran Gonzalez JL et al Doaei S et al COVID-AIV Annra B et al	High Low High Low High Low High High	Some Concerns Some Concerns Some Concerns Some Concerns Some Concerns Some Concerns Some Concerns Some Concerns	Low Low Low Low Low Low Some Concerns Low Low	Low Some Concerns Some Concerns Some Concerns Some Concerns Some Concerns Some Concerns	Low Low Low Low Low Low Low Low	Low High High Low High Some Concerns High High	Low High High High High High High
Yadollahzadeh M et al BBCovid Hanna Huang Y et al Gaynitdinova VV et al K031-120 Bettran Gonzalez JL et al Doaei S et al COVID-AIV Anna B et al Ribakov AR et al	High Low High Low High Low High High High	Some Concerns Some Concerns Some Concerns Some Concerns Some Concerns Some Concerns Some Concerns Some Concerns Some Concerns	Low Low Low Low Some Concerns Low Low Low	Low Some Concerns Some Concerns Some Concerns Some Concerns Some Concerns Some Concerns Some Concerns	Low Low Low Low Low Low Low Low Low	Low High High Low High Some Concerns High High	Low High High High High High High
Yadollarcadeh M et al BBCovid Hanna Huang Y et al Gayntidinova V/ et al K031-120 Beltran Gonzalez JL et al Doael 5 et al COVID-AIV Annra B et al Ribakov AR et al	High Low High High Low High Low High High High Low Low	Some Concerns Some Concerns	Low Low Low Low Some Concerns Low Low Low Low	Low Some Concerns Some Concerns Some Concerns Some Concerns Some Concerns Some Concerns Some Concerns Some Concerns Some Concerns	Low Low Low Low Low Low Low Low Low Low	Low High High Some Concerns High High High Low	Low High High High High High High
Yadollahzadeh M et al BBCovid Hanna Huang Y et al Gayntidinova VV et al K031-120 Bettran Gonzalez JL et al Doaei S et al COVID-AIV Annra B et al Ribakov AR et al Klahoria N et al CERC-002-CVID-201	High Low High High Low High High High High Low High	Some Concerns Some Concerns Low	Low Low Low Low Some Concerns Low Low Low Low Low High	Low Some Concerns Some Concerns Some Concerns Some Concerns Some Concerns Some Concerns Some Concerns Some Concerns Some Concerns Some Concerns	Low Low Low Low Low Low Low Low Low Low	Low High High Low High Some Concerns High High High Low High	Low High High High High High High High High
Yadollahzadeh M et al BBCovid Hanna Huang Y et al Gaynitdinova VV et al K03-1-20 Bettran Gonzalez JL et al Doaei S et al COVID-AIV Anrra B et al Ribakov AR et al Kishonia N et al CERC-002-CVID-201 Mahajan L et al	High Low High High Low High Low High High High Low Low	Some Concerns Some Concerns Some Concerns Some Concerns Some Concerns Some Concerns Some Concerns Some Concerns Some Concerns Some Concerns Low Some Concerns Low Some Concerns	Low Low Low Low Low Some Concerns Low Low Low Low Low Low Low Low	Low Some Concerns Some Concerns Some Concerns Some Concerns Some Concerns Some Concerns Some Concerns Some Concerns Some Concerns Some Concerns	Low Low Low Low Low Low Low Low Low Low	Low High High Some Concerns High High Low Low High	Low High High High High High High High High
Yadollahzadeh M et al BBCovid Hanna Huang Y et al Gayntidinova VV et al K031-120 Bettran Gonzalez JL et al Doaei S et al COVID-AIV Annra B et al Ribakov AR et al Klahoria N et al CERC-002-CVID-201	High Low High High Low High High High High Low High	Some Concerns Some Concerns Low	Low Low Low Low Some Concerns Low Low Low Low Low High	Low Some Concerns Some Concerns Some Concerns Some Concerns Some Concerns Some Concerns Some Concerns Some Concerns Some Concerns Some Concerns	Low Low Low Low Low Low Low Low Low Low	Low High High Some Concerns High High Low High High	Low High High High High High High High High
Yadollahzadeh M et al BBCovid Hanna Huang Y et al Gaynitdinova VV et al K031-120 Bettran Gonzalez JL et al Doaei S et al COVID-AIV Annra B et al Ribakov AR et al Kishoria N et al CERC-002-CVID-201	High Low High Low High Low High High High High High	Some Concerns Some Concerns Some Concerns Some Concerns Some Concerns Some Concerns Some Concerns Some Concerns Some Concerns Some Concerns Low Some Concerns Low Some Concerns	Low Low Low Low Low Some Concerns Low Low Low Low Low Low Low Low	Low Some Concerns Some Concerns Some Concerns Some Concerns Some Concerns Some Concerns Some Concerns Some Concerns Some Concerns Some Concerns	Low Low Low Low Low Low Low Low Low Low	Low High High High Low Some Concerns High High High High High Low High Low High Low Some Concerns Some Concerns	Low High High High High High High High High
Yadollarbadeh M et al BBCovid Hanna Huang Y et al Gayntificnova VV et al K031-120 Bettran Gonzalez JL et al Doael 5 et al COVID-AIV Anna B et al Ribatova VR et al Kishoria N et al CERC-002-CVID-201 Mahajan L et al PRINCIPLE	High Low High High Low High High High High High High Low High Low Low Low	Some Concerns Some Concerns Some Concerns Some Concerns Some Concerns Some Concerns Some Concerns Some Concerns Some Concerns Some Concerns Low Some Concerns Some Concerns Some Concerns Some Concerns	Low Low Low Low Low Low Low Low Low High Low Some Concerns	Low Some Concerns Some Concerns	Low Low Low Low Low Low Low Low Low Low	Low High High High Low Some Concerns High High High High High Low High Low High Low Some Concerns Some Concerns	Low High High High High High High High High
Yadollahzadeh M et al BBCovid Hanna Huang Y et al Gaynitilonva VV et al K031-120 Betran Gonzalez JL et al Doael S et al COVID-AIV Anna B et al Ribakov AR et al Kishonia N et al CERC-002-CVID-201 Mahajan L et al PRINCIPLE Poludazadeh M et al	High Low High High Low High High High High High Low Low Low Low Low	Some Concerns Some Concerns Some Concerns Some Concerns Some Concerns Some Concerns Some Concerns Some Concerns Some Concerns Low Some Concerns Some Concerns Some Concerns Some Concerns Some Concerns	Low Low Low Low Low Low Low Low Low Low	Low Some Concerns Some Concerns	Low Low Low Low Low Low Low Low Low Low	Low High High High Some Concerns High High Some Concerns High High High Low High High Some Concerns Low High High Some Concerns Low High Some Concerns Low High Some Concerns Some Some Some Some Some Some Some Some	Low High High High High High High High High
Yadollahzadeh M et al BBCovid Hanna Huang Y et al Gayntificova VV et al K031-120 Betran Gonzalez JL et al Doael 5 et al COVID-ANV Anna B et al Ribakov AR et al Kishoria N et al CERC-002-CVID-201 Mahajan L et al PRINCIPLE Pouladzadeh M et al HBOTCOV/ID19 RESIST	High Low High High Low High High High High High High High High	Some Concerns Some Concerns	Low Low Low Low Low Low Low Low Low Low	Low Some Concerns Some Concerns	Low	Low High High High Low Network States of the second	Low High High High High High High High High
Yadollarbadeh M et al BBCovid Hanna Huang Y et al Gayntifinova VV et al K031-120 Bettran Gonzalez JL et al Doael 5 et al COVID-AV Anna B et al Ribakov AR et al Kishonta N et al CERC-002-CVID-201 Mahajan L et al PRINCIPLE Pouladzadeh M et al HBGTCO/UD19	High Low High High Low High High High High High Low Low Low Low Low	Some Concerns Some Concerns	Low Low Low Low Low Low Low Low Low Low	Low Some Concerns Some Concerns	Low Low Low Low Low Low Low Low Low Low	Low High High High Some Concerns High High Some Concerns High High High Low High High Some Concerns Low High High Some Concerns Low High Some Concerns Low High Some Concerns Some Some Some Some Some Some Some Some	Low High High High High High High High High
Yadollarcadeh M et al BBCovid Hanna Huang Y et al Gaynitilinova VV et al K031-120 CoVID-A1V Beltran Gonzalez JL et al Doael 5 et al COVID-A1V Anna B et al Ribakov AR et al Kishonia N et al CERC-002-CVID-201 Mahajan L et al PRINCIPLE Pouladzadeh M et al HBOTCOVID19 RESIST CARR-COV-02 Seet	High Low High High Low High High High High Low Low Low Low Low Low Low Low Low Low	Some Concerns Some Concerns	Low Low Low Low Some Concerns Low Low Low Low Some Concerns Low Some Concerns Low Low Low Low Low Low	Low Some Concerns Some Concerns	Low	Low High High High Some Concerns High High Some Concerns High High High Low High High Some Concerns Low High High Low	Low High High High High High High High High
Yadollahzadeh M et al BBCovid Hanna Huang Y et al Gayntidinova VV et al K031-120 Bettran Gonzalez JL et al Doaei S et al COVID-ATV Amra B et al Ribakov AR et al Kibshora N et al CERC-002-CVID-201 Mahajan L et al PRINCIPLE Poulatzadeh M et al HBOTCOVID19 RESIST CARR-COVI-02 Seet SBU-COVID19-CorvalescentPlasma	High Low High High Low High High High High Low High High Low Low Low Low Low Low Low Low Low Low	Some Concerns Some Concerns	Low Low Low Low Some Concerns Low Low Low Low Low Low Low Low Low Low	Low Some Concerns Some Concerns Low	Low	Low High High High Low High Some Concerns High Low Low High Some Concerns Low High High High High High Low	Low High High High High High High High High
Yadollarbadeh M et al BBCovid Hanna Huang Y et al Gaynitidnova VV et al K031-120 Beltran Gonzalez JL et al Doael 5 et al COVID-AIV Anna B et al Kishonia N et al CERC-002-CVID-201 Mahajan L et al PRINCIPLE Pouladzadeh M et al HBOTCOVID19 RESIST CARR-COVID2 Seet SBU-COVID19-ConvalescentPlasma TOGETHER	High Low High High Low High Low High High High Low Low Low Low Low Low Low Low Low Low	Some Concerns Some Concerns	Low	Low Some Concerns Some Concerns Low Low Log Low	Low	Low High High High Low Some Concerns High Low High High High High High Some Concerns Low High Low	Low High High High High High High High High
Yadollahzadeh M et al BBCovid Hanna Huang Y et al Gayntificova UV et al K031-120 Bettran Gonzalez JL et al Doael 5 et al COVID-AV Amra B et al Ribakov AR et al K15kota N et al CERC-002-CVID-201 Mahajan L et al PRINCIPLE Pouladzadeh M et al HBOTCOVID19 RESIST CARR-COV-02 Seet SUL-COVID19-ConvalescentPlasma	High Low High High Low High High High High Low High High Low Low Low Low Low Low Low Low Low Low	Some Concerns Some Concerns	Low Low Low Low Some Concerns Low Low Low Low Low Low Low Low Low Low	Low Some Concerns Some Concerns Low Low Log Low	Low	Low High High High Low Some Concerns High Low High High High High High Some Concerns Low High Low	Low High High High High High High High High



OSCAR	Low	Some Concerns	Low	Low	Low	Low	Low
POLYCOR	Low	Some Concerns	Low	Low	Low	Low	Low
Vanguard	Low	Some Concerns	Low	Low	Low	Low	Low
Samimagham HR et al	Low	Some Concerns	Low	Some Concerns	Low	Low	High
CamoCO-19	Low	Some Concerns	Low	Low	Low	Low	Low
BCR-PNB-001	High	Some Concerns	Low	Some Concerns	Low	High	High
ATOMIC2	Low	Some Concerns	Low	Some Concerns	Low	Low	High
Siami Z et al	High	Some Concerns	Low	Some Concerns	Low	High	High
CLOROTRIAL	High	Some Concerns	Low	Some Concerns	Low	High	High
PROBCO	High	Some Concerns	Low	Some Concerns	Low	High	High
Nesari TM et al	High	Some Concerns	Low	Some Concerns	Low	High	High
PISCO	High	Some Concerns	Low	Some Concerns	Low	High	High
HNS-COVID-PK	Low	Some Concerns	Low	Low	Low	Low	Low
Rashad A et al	High	Some Concerns	Low	Some Concerns	Low	High	High
Moni M et al	Low	Some Concerns	Low	Some Concerns	Low	Low	High
FACCT	Low	Some Concerns	Low	Some Concerns	Low	Low	High
COV-BARRIER	Low	Some Concerns	Low	Low	Low	Low	Low
LIVE-AIR	Low	Some Concerns	Low	Low	Low	Low	Low

Main findings

Corticosteroids

See Summary of findings Table 1, Appendix 1

We identified fifteen RCTs including 8264 participants in which systemic steroids (dexamethasone, methylprednisolone or hydrocortisone) were compared against standard of care or other treatments. Ten of these trials provided information on relevant outcomes. The RECOVERY trial was the biggest with 2,104 patients assigned to dexamethasone and 4,321 to standard of care. All ten studies included patients with severe to critical disease, as shown by the fact that mortality in the control groups ranged from 14.2% to 61.4%. In the RECOVERY trial, a subgroup analysis which stratified patients by the amount of baseline respiratory support they received, showed significant differences favoring those with oxygen requirements. However, as mortality was high in the subgroup of patients that did not receive baseline oxygen treatment (14%), we decided to adopt a conservative approach and include the primary analysis considering all randomized patients. Our results showed:

- Steroids probably reduce mortality, RR 0.90 (95%CI 0.80 to 1.02); RD -1.6% (95%CI 3.2% to 0.3%); Moderate certainty ⊕⊕⊕○ (Figure 1.)
- Steroids probably reduce invasive mechanical ventilation requirement, RR 0.87 (95%CI 0.72 to 1.05); RD -2.2% (95%CI -4.8% to 0.8%); Moderate certainty ⊕⊕⊕○
- Steroids may improve time-to-symptom resolution, RR 1.27 (95%CI 0.98 to 1.65); RD 16.3% (95%CI -1.2% to 39.4%); Low certainty ⊕⊕○○
- Steroids may not significantly increase the risk of severe adverse events, RR 0.89 (95%CI 0.68 to 1.17); RD -1.1% (95%CI -3.3% to 1.7%); Low certainty ⊕⊕○○





• Results were consistent with trials in which steroids were used to treat non COVID-19 patients with ARDS. No significant differences between subgroups of studies using different steroids were observed. (Figures 2. and 3.)

Figure 1. All-cause mortality in RCTs comparing corticosteroids with standard of care for treatment of patients with COVID-19

Study	TE seTE	Risk Ratio	RR	95%-CI	Weight (fixed)	Weight (random)
RECOVERY - Dexa	-0.11 0.0476		0.89	[0.81; 0.98]	63.6%	36.2%
GLUCOCOVID	0.15 0.5290		1.16	[0.41; 3.27]	0.5%	1.3%
Metcovid	-0.03 0.1299	+	0.97	[0.75; 1.25]	8.5%	14.9%
DEXA-COVID19	0.54 0.8797		1.71	[0.31; 9.61]	0.2%	0.5%
REMAP-CAP	-0.17 0.1715		0.84	[0.60; 1.18]	4.9%	9.9%
Steroids-SARI	-0.04 0.2621		0.96	[0.57; 1.60]	2.1%	4.8%
COVID STEROID	1.03 0.7270		2.80	[0.67; 11.64]	0.3%	0.7%
CoDEX	-0.09 0.0968	+	0.92	[0.76; 1.11]	15.4%	21.4%
CAPE COVID	-0.64 0.3377		0.53	[0.27; 1.02]	1.3%	3.0%
Edalatifard M et al (Tehran University of Medical Scient	es) -1.99 0.7199		0.14	[0.03; 0.56]	0.3%	0.7%
Tang X et al	-1.10 1.6187		0.33	[0.01; 7.96]	0.1%	0.1%
Jamaati H et al	0.06 0.2217		1.07	[0.69; 1.65]	2.9%	6.5%
Fixed effect model		0	0.90	[0.84; 0.97]	100.0%	
Random effects model			0.90	[0.80; 1.02]		100.0%
Heterogeneity: I ² = 22%, τ ² = 0.0080, p = 0.23						
		0.1 0.512 10				





Figure 2. All-cause mortality in RCTs comparing corticosteroids with standard of care for treatment of patients with COVID-19 or ARDS without COVID-19

Study	TE seTE	Risk Ratio	RR 9	Weight 95%-Cl (fixed)	Weight (random)
Population = COVID-19 pati RECOVERY - Dexamethasor GLUCOCOVID Metcovid DEXA-COVID19 REMAP-CAP Steroids-SARI COVID STEROID CoDEX CAPE COVID Edalatifard Tang Jamaati H et al Fixed effect model Random effects model Heterogeneity: $l^2 = 23\%$, $\tau^2 = 0$.	ne -0.11 0.0476 0.22 0.4806 -0.03 0.1299 0.54 0.8797 -0.17 0.1715 -0.04 0.2621 1.03 0.7270 -0.09 0.0968 -0.64 0.3377 -1.99 0.7199 -1.10 1.6187 0.06 0.2217		0.89 [0.81 1.24 [0.48 0.97 [0.75 1.71 [0.31 0.84 [0.60 0.96 [0.57 2.80 [0.67; 0.92 [0.76 0.53 [0.27 0.14 [0.03 0.33 [0.01 1.07 [0.69 0.90 [0.84; 0.90 [0.80;	3.19] 0.5% 1.25] 7.5% 9.61] 0.2% 1.18] 4.3% 1.60] 1.8% 11.64] 0.2% 1.11] 13.5% 1.02] 1.1% 0.56] 0.2% 7.96] 0.0% 1.65] 2.6% 0.97] 87.8%	27.2% 1.2% 11.4% 0.4% 7.6% 3.7% 0.5% 16.3% 2.4% 0.5% 0.1% 5.0%
Population = ARDS patients Meduri 2007 Rezk 2013 Steinberg 2006 Liu 2012 Tangyuo 2016 Villar 2020 Zhao 2014 Fixed effect model Heterogeneity: $l^2 = 0\%$, $\tau^2 = 0$, p	-0.58 0.3147 -2.53 2.4204 0.02 0.2330 -1.11 0.7132 -0.15 0.1831 -0.42 0.1906 -0.17 0.3368	+++		9.19] 0.0% 1.61] 2.3% 1.34] 0.2% 1.23] 3.8% 0.96] 3.5% 1.63] 1.1% 0.94] 12.2% 0.94]	2.7% 0.0% 4.6% 0.6% 6.9% 6.5% 2.4% 23.6%
Random effects model Heterogeneity: $I^2 = 19\%$, $\tau^2 = 0.1$ Residual heterogeneity: $I^2 = 16\%$		0.1 1 10 10	0.87 [0.78 ; 000	; 0.97]	100.0%



Figure 3. All-cause mortality by type of corticosteroids in RCTs using comparison with standard of care for treatment of patients with COVID-19 or ARDS without COVID-19

Study	TE s	eTE	Risk Ratio	RR	95%-CI	Weight (fixed)	Weight (random)
Drug = Dexamethasone RECOVERY - Dexamethason DEXA-COVID19 CoDEX Villar 2020 Jamaati H et al Fixed effect model Random effects model Heterogeneity: $l^2 = 0\%$, $\tau^2 = 0$, p	0.54 0.8 -0.09 0.0 -0.42 0.1 0.06 0.2	3797 0968 1906		1.71 0.92 0.66 1.07 0.89	[0.81; 0.98] [0.31; 9.61] [0.76; 1.11] [0.45; 0.96] [0.69; 1.65] [0.82; 0.96] [0.82; 0.96]	0.2% 13.5% 3.5% 2.6%	27.2% 0.4% 16.3% 6.5% 5.0%
Drug = Methylprednisone GLUCOCOVID Metcovid Steroids-SARI Meduri 2007 Rezk 2013 Steinberg 2006 Edalatifard Tang Fixed effect model Random effects model Heterogeneity: $l^2 = 40\%$, $\tau^2 = 0.0$	0.22 0.4 -0.03 0.1 -0.04 0.2 -0.58 0.3 -2.53 2.4 0.02 0.2 -1.99 0.7 -1.10 1.6	1299 2621 3147 4204 2330 7199 5187		0.97 0.96 0.56 0.08 1.02 0.14 0.33 0.90	[0.48; 3.19] [0.75; 1.25] [0.57; 1.60] [0.30; 1.04] [0.00; 9.19] [0.65; 1.61] [0.03; 0.56] [0.01; 7.96] [0.75; 1.09] [0.61; 1.13]	0.2% 0.0%	1.2% 11.4% 3.7% 2.7% 0.0% 4.6% 0.5% 0.1%
Drug = Hydrocortisone REMAP-CAP COVID STEROID CAPE COVID Liu 2012 Tangyuo 2016 Fixed effect model Random effects model Heterogeneity: I^2 = 36%, τ^2 = 0.0	-0.17 0.1 1.03 0.7 -0.64 0.3 -1.11 0.7 -0.15 0.1	7270 3377 7132 1831		2.80 0.53 0.33 0.86 0.81	[0.60; 1.18] [0.67; 11.64] [0.27; 1.02] [0.08; 1.34] [0.60; 1.23] [0.65; 1.01] [0.57; 1.10]	3.8%	7.6% 0.5% 2.4% 0.6% 6.9%
Drug = Budesonide Zhao 2014 Fixed effect model Random effects model Heterogeneity: not applicable	-0.17 0.3	3368		0.84	[0.43; 1.63] [0.43; 1.63] [0.43; 1.63]	1.1% 1.1% 	2.4%
Fixed effect model Random effects model Heterogeneity: $I^2 = 19\%$, $\tau^2 = 0.0$ Residual heterogeneity: $I^2 = 31\%$		0.001	0.1 1 10		[0.82; 0.95] [0.78; 0.97]	100.0% 	 100.0%



n n REGOVEL OWE INCE NOT HE AMERICAS

Remdesivir

See Summary of findings Table 2, Appendix 1

We identified five RCTs including 7400 patients in which remdesivir was compared against standard of care or other treatments. In addition, we identified one study that compared different remdesivir dosage schemes. The WHO SOLIDARITY trial was the biggest with 2,734 patients assigned to remdesivir and 2,708 to standard of care. Five studies included patients with severe disease as shown by the fact that mortality in the control groups ranged from 8.3% to 12.6%, and one study included non-severe patients with 2% mortality in the control arm. Our results showed:

- Remdesivir may slightly reduce mortality, RR 0.95 (95%CI 0.83 to 1.08); RD -0.8% (95%CI -2.7% to 1.3%); Low certainty ⊕⊕○○ (figure 4.)
- Remdesivir may reduce invasive mechanical ventilation requirement, RR 0.71 (95%CI 0.43 to 1.18); RD -5% (95%CI -9.9% to 3.1%); Low certainty ⊕⊕○○ (Figure 5.)
- Remdesivir may improve time to symptom resolution, RR 1.17 (95%CI 1.03 to 1.33); RD 10.3% (95%CI 1.8% to 20%); Low certainty ⊕⊕○○ (Figure 6.)
- Remdesivir may not significantly increase the risk of severe adverse events, RR 0.8 (95%CI 0.48 to 1.33); RD -2% (95%CI -5.3% to 3.4%); Low certainty ⊕⊕⊖○

Figure 4. All-cause mortality with remdesivir use vs. standard of care in randomized control trials including COVID-19 patients

Study	TE seT	E	Ris	sk Ra	tio		RR	95%-CI	Weight (fixed)	Weight (random)
ACTT-1	-0.34 0.194	8					0.71	[0.49; 1.04]	12.6%	12.6%
CAP-China remdesivir 2	0.08 0.355	4					1.09	[0.54; 2.18]	3.8%	3.8%
SIMPLE 2	-0.43 0.665	1 —					0.65	[0.18; 2.40]	1.1%	1.1%
WHO SOLIDARITY - remdesivi	r -0.02 0.076	7		÷.			0.98	[0.84; 1.14]	81.5%	81.5%
Mahajan L et al	0.57 0.690	0			•		- 1.76	[0.46; 6.82]	1.0%	1.0%
Fixed effect model				\$				[0.83; 1.08]	100.0%	
Random effects model	0.40			9			0.95	[0.83; 1.08]		100.0%
Heterogeneity: $I^2 = 0\%$, $\tau^2 = 0$, $p =$	0.46	0.0	0,5	4		Ē				
		0.2	0.5	1	2	5				





Figure 5. Invasive mechanical ventilation requirements in RCTs comparing remdesivir with standard of care for treatment of patients with COVID-19

Study	TE seTE	Risk Ratio	RR 95%	Weight 6-Cl (fixed)	Weight (random)
ACTT-1	-0.55 0.1618	-m; [0.57 [0.42; 0	.79] 18.2%	32.6%
CAP-China remdesivir 2	-0.61 0.4144		0.54 [0.24; 1	.22] 2.8%	18.9%
SIMPLE 2	-2.26 1.0920		0.10 [0.01; 0	0.89] 0.4%	4.8%
WHO SOLIDARITY - remdesivi	r 0.03 0.0781		1.03 [0.89; 1	.20] 78.0%	36.1%
Mahajan L et al	0.75 0.8324		2.12 [0.41; 10	0.82] 0.7%	7.6%
Fixed effect model Random effects model Heterogeneity: $I^2 = 77\%$, $\tau^2 = 0.17$	60, p < 0.01		0.91 [0.79; 1 0.71 [0.43; 1	-	 100.0%
		0.1 0.51 2 10			

Figure 6. Symptom resolution or improvement in RCTs comparing remdesivir with standard of care for treatment of patients with COVID-19

Study	TE	seTE	Risk Ratio	RR	95%-Cl	Weight (fixed)	Weight (random)
ACTT-1 CAP-China remdesivir 2 SIMPLE 2	0.05	0.0829 0.1159 0.0671		1.05	[1.12; 1.55] [0.84; 1.32] [0.98; 1.28]	16.8%	34.6% 22.5% 42.9%
Fixed effect model Random effects model Heterogeneity: $I^2 = 42\%$, τ^2	² = 0.0	053, p = 0.18			[1.06; 1.28] [1.03; 1.33]		 100.0%

Hydroxychloroquine and Chloroquine

See Summary of findings Table 3, Appendix 1

We identified 41 RCTs including 19,699 patients in which hydroxychloroquine or chloroquine were compared against standard of care or other treatments. The RECOVERY trial was the biggest with 1,561 patients assigned to dexamethasone and 3,155 to standard of care. In both the RECOVERY and SOLIDARITY trials, patients had severe disease as shown by the high mortality risk in control arms (24.9% and 9.2%, respectively). The remaining studies included patients with non-severe disease, as shown by the lower mortality risk in control arms, ranging from 0 to 5.2%.





Additionally, we identified six studies in which hydroxychloroquine was used in healthy persons to prevent COVID-19 infection. Our results showed:

- Hydroxychloroquine or chloroquine probably increase mortality, RR 1.07 (95%CI 0.98 to 1.17); RD 1.1% (95%CI -0.3% to 2.7%); Moderate certainty ⊕⊕⊕○ (Figure 7.)
- Hydroxychloroquine or chloroquine probably does not reduce invasive mechanical ventilation requirement; RR 1.07 (95%CI 0.91 to 1.26); RD 1.2% (95%CI -1.6% to 4.5%); Moderate certainty ⊕⊕⊕○
- Hydroxychloroquine or chloroquine probably does not improve time to symptom resolution, RR 1.05 (95%CI 0.95 to 1.16); RD 3% (95%CI -3% to 9.7%); Moderate certainty ⊕⊕⊕○
- Hydroxychloroquine or chloroquine may not significantly reduce COVID-19 symptomatic infection in exposed individuals, RR 0.97 (95%CI 0.65 to 1.45); RD 0.5% (95%CI -6.1% to 7.8%); Low certainty ⊕⊕○○ (figure 8.) (based on low risk of bias studies)
- Hydroxychloroquine or chloroquine may not significantly increase the risk of severe adverse events, RR 0.9 (95%CI 0.59 to 1.37); RD -1% (95%CI -4.2% to 3.8%); Low certainty ⊕⊕○○
- It is uncertain if Hydroxychloroquine or chloroquine affects hospitalizations in patients with mild COVID-19, RR 0.82 (95%CI 0.49 to 1.36); RD -1.3% (95%CI -3.8% to 2.7%); Very low certainty ⊕○○○



Figure 7. All-cause mortality in RCTs comparing hydroxychloroquine or chloroquine with standard of care in patients with COVID-19

						Weight	Weight
Study	TE se	TE	Risk Ratio	RR	95%-Cl		(random)
RECOVERY - Hydroxychlorogui	ne 0.07 0.05	518	-	1.08	[0.97; 1.19]	75.0%	75.0%
Cavalcanti et al	0.42 0.57	51	 +		[0.49; 4.68]	0.6%	0.6%
COVID-19 PET	-0.00 1.41	09			[0.06; 15.81]	0.1%	0.1%
Abd-Elsalam S et al	0.18 0.58				[0.38: 3.80]	0.6%	0.6%
TEACH	0.06 0.52	275			[0.38; 2.99]	0.7%	0.7%
WHO SOLIDARITY - HCQ	0.17 0.13	91			[0.90; 1.56]	10.4%	10.4%
PETAL	-0.02 0.26	577	<u>i</u>		[0.58; 1.65]	2.8%	2.8%
HYCOVID	-0.61 0.49	13			[0.21; 1.42]	0.8%	0.8%
HYDRA	-0.08 0.17	'04			[0.66; 1.29]	6.9%	6.9%
Beltran-HCQ	-0.98 0.78	806 —	<u> </u>		[0.08; 1.73]	0.3%	0.3%
CLOROTRIAL	0.45 0.35				[0.79; 3.13]	1.6%	1.6%
					,		
Fixed effect model			\$	1.07	[0.98; 1.17]	100.0%	
Random effects model			ò		[0.98; 1.17]		100.0%
Heterogeneity: $I^2 = 0\%$, $\tau^2 = 0$, $p =$	0.75				,		
		0.1	0.5 1 2	10			

Figure 8. Symptomatic infection in RCTs comparing hydroxychloroquine or chloroquine with no prophylaxis among individuals exposed to COVID-19

Study	TE seTE	Risk Ratio	RR	95%-CI	Weight (fixed)	Weight (random)
RoB = HIGH BCN PEP CoV-2 COVID-19 PEP Seet Fixed effect model Random effects model Heterogeneity: $l^2 = 0\%$, $\tau^2 = 0$, $p = 0.57$	-0.12 0.2537 -0.19 0.1810 -0.43 0.2149		0.83 0.65 0.78	[0.54; 1.46] [0.58; 1.18] [0.43; 0.99] [0.61; 0.99] [0.61; 0.99]	13.4% 26.4% 18.7% 58.6%	13.9% 25.7% 18.9% 58.4%
RoB = LOW COVID-19 PREP PrEP_COVID PATCH COVID-19 PEP (University of Washingto Fixed effect model Random effects model Heterogeneity: $l^2 = 28\%$, $\tau^2 = 0.0468$, $p = 0.2$,		0.30 1.91 1.24 0.95	[0.50; 1.10] [0.01; 7.25] [0.36; 10.03] [0.81; 1.90] [0.71; 1.26] [0.65; 1.45]	21.7% 0.3% 1.2% 18.1% 41.4%	21.6% 0.4% 1.3% 18.3% 41.6%
Fixed effect model Random effects model Heterogeneity: $l^2 = 6\%$, $\tau^2 = 0.0042$, $p = 0.38$ Residual heterogeneity: $l^2 = 6\%$, $p = 0.38$	3	0.1 0.51 2 10		[0.70; 1.02] [0.70; 1.03]	100.0% 	 100.0%

In addition, we identified a systematic review¹⁰ that included 12 unpublished studies providing information on mortality outcome. Overall pooled estimates did not differ when including unpublished information (OR 1.08, 95%CI 0.99 to 1.18).



Lopinavir-Ritonavir

See Summary of findings Table 4, Appendix 1

We identified thirteen RCTs including 9,421 patients in which lopinavir-ritonavir was compared against standard of care or other treatments. The RECOVERY trial was the biggest with 1,616 patients assigned to dexamethasone and 3,424 to standard of care. Three studies provided information on mortality outcome, all of which included patients with severe disease, as shown by the mortality risk in control arms, which ranged from 10.6% to 25%. Our results showed:

- Lopinavir-Ritonavir probably does not reduce mortality, RR 1.02 (95%CI 0.92 to 1.22); RD 0.3% (95%CI -1.3% to 1.9%); Moderate certainty ⊕⊕⊕○ (Figure 9.)
- Lopinavir-Ritonavir does not reduce invasive mechanical ventilation requirement; RR 1.07 (95%CI 0.98 to 1.17); RD 1.2% (95%CI -0.3% to 2.9%); High certainty ⊕⊕⊕⊕
- Lopinavir-Ritonavir probably does not improve symptom resolution or improvement; RR 1.03 (95%CI 0.92 to 1.15); RD 1.8% (95%CI -4.8% to 9%); Moderate certainty ⊕⊕⊕○
- Lopinavir-ritonavir may not increase the risk of severe adverse events, RR 0.6 (95%CI 0.37 to 0.98); RD -4.1% (95%CI -6.5% to -0.2%); Low certainty ⊕⊕○○
- It is uncertain if lopinavir-ritonavir increases or decreases hospitalizations, RR 1.24 (95%CI 0.6 to 2.56); RD 1.8% (95%CI -3% to -11.6%); Very Low certainty ⊕○○○

Figure 9. All-cause mortality in RCTs comparing lopinavir–ritonavir with standard of care for treatment of patients with COVID-19

Study	TE seT	E	Risk Ratio	RF	95%-CI	Weight (fixed)	Weight (random)
LOTUS China RECOVERY - Lopinavir-ritonavir WHO SOLIDARITY - LPV/r	-0.26 0.269 0.03 0.055 -0.01 0.110	4	• <u> </u>	1.03	[0.45; 1.30] [0.93; 1.15] [0.80; 1.23]	77.3%	3.3% 77.3% 19.5%
Fixed effect model Random effects model Heterogeneity: $J^2 = 0\%$, $\tau^2 = 0$, $p = 0$).55	0.5	1		[0.92; 1.12] [0.92; 1.12]	100.0% 	 100.0%

Convalescent plasma

See summary of findings table 5 in appendix 1

We identified sixteen RCT including 13605 patients in which convalescent plasma was compared against standard of care or other treatments. RECOVERY was the biggest study including 11588 patients. Most studies (14/16) included severely ill patients, as shown by the



mortality rate in the control arms, ranging from 10% to 53%. The remaining studies included patients with recent onset symptoms and reported a control-arm mortality rate of 5% and 6.6%. Convalescent plasma was administered in one or two infusions to symptomatic patients in all cases. Our results showed:

- Convalescent plasma probably does not reduce mortality, RR 1 (95%CI 0.93 to 1.07); RD 0% (95%CI -1.1% to 1.1%); Moderate certainty ⊕⊕⊕○ (figure 10.) (based on low risk of bias studies)
- Convalescent plasma probably does not significantly reduces invasive mechanical ventilation requirements, RR 0.91 (95% CI 0.77 to 1.07); RD -1.6% (95%CI -4% to 1.2%); Moderate certainty ⊕⊕⊕○ (based on low risk of bias studies).
- Convalescent plasma probably does not improve symptom resolution or improvement, RR 1.02 (95% CI 0.93 to 1.13); RD 1.2% (95%CI -4.2% to 7.9%); Moderate certainty ⊕⊕⊕○
- It is uncertain if convalescent plasma increases severe adverse events, RR 0.97 (95% CI 0.67 to 1.41); RD -0.3% (95%CI -3.4% to 4.2%); Very low certainty ⊕○○○
- Specific adverse events related to convalescent plasma infusion are possibly rare: transfusion-related circulatory overload 0.18%; transfusion-related lung injury 0.10%; Severe allergic transfusion reaction 0.10%. However, we are uncertain if convalescent plasma increases severe adverse events as certainty of the evidence is very low.





Figure 10. All-cause mortality in RCTs comparing convalescent plasma with standard of care for treatment of patients with COVID-19

Study	TE	seTE	Risk Ratio	RR	95%-CI	(fixed)	(random)
RoB = Moderate/High RoB			1				
Li L et al	-0.42	0.4117	+		[0.29; 1.47]	0.7%	3.3%
CONCOVID	-0.61	0.4594	 	0.55	[0.22; 1.34]	0.6%	2.7%
ConPlas-19		1.4740			[0.01; 2.26]	0.1%	0.3%
Agarwal		0.2303			[0.68; 1.68]	2.2%	9.6%
ILBS-COVID-02		1.0933			[0.38; 27.40]	0.1%	0.5%
AlQahtani M et al		1.1832			[0.05; 5.08]	0.1%	0.4%
PICP19		0.3485			[0.36; 1.41]	1.0%	4.6%
Baklaushev VP et al		0.9635			[0.07; 2.87]	0.1%	0.6%
O'Donnel	-0.67	0.2963			[0.29; 0.92]	1.3%	6.1%
Fixed effect model			0		[0.56; 0.97]	6.1%	
Random effects model			A	0.73	[0.55; 0.97]		28.2%
Heterogeneity: $I^2 = 3\%$, $\tau^2 = 0.0067$, $p =$	0.41						
DoD = Low DoD							
RoB = Low RoB PLASM-AR	0.04	0.3308		0.06	[0.50; 1.83]	1.1%	5.0%
Fundacion INFANT-Plasma		0.8515			[0.09; 2.65]	0.2%	0.8%
RECOVERY-Plasma		0.0358			[0.03; 2.03]	91.7%	61.6%
Pouladzadeh M et al		0.6831			[0.35, 1.07]	0.3%	1.2%
SBU-COVID19-ConvalescentPlasma					[0.36; 1.86]	0.7%	3.2%
Fixed effect model	1 -0.21	0.4223	1		[0.93; 1.07]	93.9%	5.2 /0
Random effects model			1		[0.93; 1.07]	55.570	71.8%
Heterogeneity: $I^2 = 0\%$, $\tau^2 = 0$, $p = 0.83$				1.00	[0.55, 1.07]		1 1.0 /0
1101010g0101(j1) 0,0,0 0,0 0,0			1				
Fixed effect model			1	0.98	[0.91; 1.05]	100.0%	
Random effects model			à		[0.77; 1.04]		100.0%
Heterogeneity: $I^2 = 8\%$, $\tau^2 = 0.0083$, $p =$	0.37						
Residual heterogeneity: $I^2 = 0\%$, $p = 0.6$		0	0.01 0.1 1 10	100			

In one of the studies 58 patients were randomized to early administration of convalescent plasma (at the time they were randomized) or late administration (only if clinical deterioration was observed). All patients in the early arm received the treatment, while just 43.3% of patients received it in the late arm. Results showed no mortality reduction (OR 4.22, 95%CI 0.33 to 53.57) nor reduction in the need for invasive mechanical ventilation requirement reduction (OR 2.98, 95%CI 0.41 to 21.57) with early infusion. However, the certainty of the evidence was very low $\oplus \bigcirc \bigcirc$ because of imprecision. In addition, no significant differences were observed in the subgroup of patients treated early (<4 days since the beginning of symptoms) versus late (>4 days since the beginning of symptoms) versus l



on

BE AWARE. PREPARE. ACT. www.paho.org/coronavirus

Weight Weight

Tocilizumab

See Summary of findings Table 6 in Appendix 1

We identified eleven RCTs including 6589 patients in which tocilizumab was compared against standard of care or other interventions. Eight studies reported on mortality outcome, including the RECOVERY study that recruited 4116 patients. All studies included severe patients but some excluded critical patients. The proportion of critical patients in those studies that included them was 16.5% to 47.5%. Our results showed:

- Tocilizumab probably reduces mortality, RR 0.89 (95%CI 0.77 to 1.03); RD -1.8% (95%CI -3.7% to 0.5%); Moderate certainty ⊕⊕⊕○ (Figure 11.)
- Tocilizumab reduces invasive mechanical ventilation requirements, RR 0.83 (95%CI 0.77 to 0.89); RD -2.9% (95%CI -4% to -1.9%); High certainty ⊕⊕⊕⊕ (Figure 12.)
- Tocilizumab may improve time to symptom resolution, RR 1.10 (95%CI 0.99 to 1.22); RD 6% (95%CI -0.6% to 13.3%); Low certainty ⊕⊕○○
- Tocilizumab probably does not significantly increase severe adverse events, RR 0.89 (95%CI 0.75 to 1.07); RD -1.1% (95%CI -2.5% to 0.7%); Moderate certainty ⊕⊕⊕○

Figure 11. All-cause mortality in RCTs comparing tocilizumab with standard of care for treatment of patients with COVID-19

Study	TE	seTE		Risk R	atio		RR	9	5%-CI	Weight (fixed)	Weight (random)
COVACTA		0.2064			_			[0.68;		5.0%	10.5%
RCT-TCZ-COVID-19	0.79	1.2117					- 2.20	[0.20; 2	23.65]	0.1%	0.4%
BACC Bay Tocilizumab Trial	0.41	0.6526		- <u>t</u>	•	_	1.51	[0.42;	5.42]	0.5%	1.2%
CORIMUNO-TOCI 1	-0.07	0.4869					0.93	[0.36;	2.42]	0.9%	2.1%
EMPACTA	0.19	0.3428		- <u>i</u>]+			1.22	[0.62;	2.38]	1.8%	4.2%
REMAP-CAP - tocilizumab	-0.24	0.1090		-			0.78	[0.63;	0.97]	18.0%	27.5%
Veiga	0.83	0.4551				_	2.30	[0.94;	5.61]	1.0%	2.4%
RECOVERY-TCZ	-0.16	0.0542		+ 5			0.85	[0.76;	0.95]	72.6%	51.7%
Fixed effect model				\$			0.86	[0.79;	0.95]	100.0%	
Random effects model				\$			0.89	[0.77;	1.03]		100.0%
Heterogeneity: $I^2 = 17\%$, $\tau^2 = 0$.0072,	o = 0.29		Γ I		1			_		
			0.1	0.5 1	2	10					





Figure 12. Mechanical ventilation requirement in RCTs comparing tocilizumab with standard of care for treatment of patients with COVID-19

Study	TE s	eΤE		Ris	sk Rat	io		RR	95%-CI	Weight (fixed)	Weight (random)
COVACTA	-0.27 0.1	826		_	•			0.76	[0.53; 1.09]	4.7%	4.7%
RCT-TCZ-COVID-19	0.10 0.2	930		-	++-			1.10	[0.62; 1.95]	1.8%	1.8%
BACC Bay Tocilizumab Tria	I -0.37 0.4	442	_		+	-		0.69	[0.29; 1.65]	0.8%	0.8%
CORIMUNO-TOCI 1	-0.97 0.4	905 —		•	+			0.38	[0.15; 0.99]	0.7%	0.7%
EMPACTA	-0.44 0.3	173	-	+	+			0.64	[0.35; 1.20]	1.6%	1.6%
REMAP-CAP - tocilizumab	-0.20 0.1	128		-				0.82	[0.65; 1.02]	12.4%	12.4%
Veiga	-0.23 0.2	990			+			0.79	[0.44; 1.42]	1.8%	1.8%
RECOVERY-TCZ	-0.17 0.0	454						0.84	[0.77; 0.92]	76.3%	76.3%
Fixed effect model					\			0.83	[0.77; 0.89]	100.0%	
Random effects model Heterogeneity: $I^2 = 0\%$, $\tau^2 = 0$,	p = 0.71	0	.2	0.5	<u>اپ</u> ۱	2	5	0.83	[0.77; 0.89]		100.0%

A subgroup analysis, performed in the RECOVERY trial, comparing the effect of tocilizumab in severe and critical patients, did not suggest a subgroup modification effect according to baseline disease severity (p=0.52).

Anticoagulants

See Summary of findings Table 7, Appendix 1

Thromboembolic complications in patients infected with COVID-19 are relatively frequent.¹¹ As for hospitalized patients with severe medical conditions, current guidelines recommend thromboprophylaxis measures should be used for inpatients with COVID-19 infection.¹² Regarding the best thromboprophylactic scheme, we identified three RCTs including 1656 patients that compared anticoagulants in intermediate (i.e enoxaparin 1mg/kg a day) or full dose (i.e enoxaparin 1 mg/kg twice a day) versus prophylactic dose (i.e enoxaparin 40mg a day). All studies included hospitalized patients with COVID-19. Our results showed:

- Anticoagulants in intermediate dose or full dose probably does not reduce mortality in comparison with prophylactic dose, RR 1.04 (95%CI 0.91 to 1.17); RD 0.6% (95%CI 1.4% to 2.7%); Moderate certainty ⊕⊕⊕○ (Figure 13.)
- Anticoagulants in intermediate dose may slightly reduce venous thromboembolic events in comparison with prophylactic dose, RR 0.93 (95%CI 0.38 to 2.26); RD -0.5% (95%CI -4.3% to 8.8%); Low certainty ⊕⊕○○





- Anticoagulants in full dose may reduce venous thromboembolic events in comparison with prophylactic dose, RR 0.58 (95%CI 0.37 to 0.91); RD -2.9% (95%CI -4.4% to 0.6%); Low certainty ⊕⊕○○
- Anticoagulants in intermediate dose or full dose may increase major bleeding in comparison with prophylactic dose, RR 1.43 (95%CI 0.76 to 2.71); RD 0.8% (95%CI 0.4% to 3.2%); Low certainty ⊕⊕○○

Figure 13. All-cause mortality in RCTs using anticoagulants in therapeutic dose, intermediate dose or prophylactic dose for treatment of hospitalized patients with COVID-19

Study	TE seTE	Risk Ratio	RR	95%-CI	Weight (fixed)	Weight (random)
Dose = Therapeutic do HESACOVID Zarychanski Fixed effect model Random effects mode Heterogeneity: / ² = 10%,	-1.10 1.0646 0.03 0.0828		1.03 1.02 [[0.04; 2.69] [0.88; 1.21] [0.87; 1.20] [0.58; 1.62]		0.4% 58.7% 59.1%
Dose = Intermediate d INSPIRATION Fixed effect model Random effects mode Heterogeneity: not applica	0.05 0.0991		1.05 [[0.87; 1.28] [0.87; 1.28] [0.87; 1.28]		40.9% 40.9%
Fixed effect model Random effects mode Heterogeneity: $I^2 = 0\%$, τ^2 Residual heterogeneity: I^2	² = 0, p = 0.56	0.5 1 2 10		0.91; 1.17] 0.91; 1.17]	100.0% 	 100.0%

NSAIDs

See Summary of findings table 8, Appendix 1

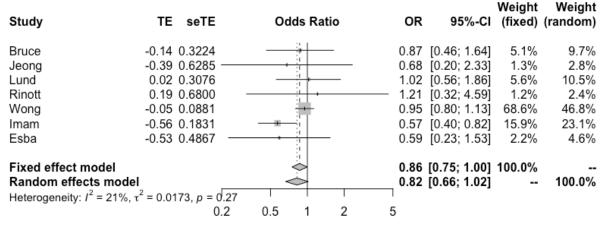
We identified seven non-RCTs including at least 100 patients in which COVID-19 mortality risk was compared between groups of patients exposed to NSAIDs and those that were not. Populations included varied between studies. For example, Wong et al. included individuals exposed to COVID-19 (living in a region affected by the pandemic) while other studies included only patients with confirmed COVID-19 infection. Our results showed:

 No association between NSAID exposure and mortality, OR 0.82 (95%CI 0.66 to 1.02); Very low certainty ⊕○○○ (Figure 14.)





Figure 14. All-cause mortality in non-RCTs comparing exposure to NSAIDs with no exposure in individuals exposed to or infected with COVID-19



Interferon Beta-1a

See Summary of findings Table 9, Appendix 1

We identified five RCT including 4487 patients in which interferon beta-1a was compared against standard of care or other treatments and informed on mortality outcome. The WHO SOLIDARITY trial was the biggest, with 2,050 patients assigned to intervention and 2,050 to control. The studies included severe patients, as shown by the fact that mortality in the control arms ranged from 10.5% to 45%. Our results showed:

- Interferon beta-1a (subcutaneous) probably does not reduce mortality, RR 1.04 (95%CI 0.88 to 1.23); RD 0.6% (95%CI -1.9% to 3.7%); Moderate certainty ⊕⊕⊕○ (Figure 15.)
- Interferon beta-1a (subcutaneous) probably does not reduce invasive mechanical ventilation requirements, RR 0.98 (95%CI 0.83 to 1.16); RD -0.3% (95%CI -2.9% to 2.8%); Moderate certainty ⊕⊕⊕○
- It is uncertain if interferon beta-1a (subcutaneous) affects symptom resolution or improvement; HR 1.1 (95%CI 0.64 to 1.87); RD 6% (95%CI -21.8% to 52.7%); Very low certainty ⊕○○○
- Interferon beta-1a (inhaled) may increase symptom resolution or improvement, HR 2.19 (95%CI 1.03 to 4.69); RD 26.4% (95%CI 1.1% to 38.1%); Low certainty ⊕⊕⊖○





Figure 15. All-cause mortality with IFN beta-1a vs. standard of care in randomized studies including COVID-19 patients

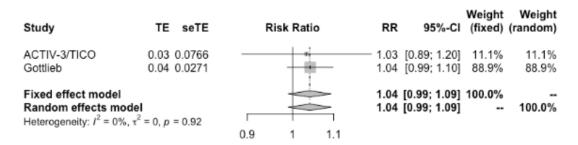
Study	TE	seTE	Ris	k Rat	io	RR	95%-CI	Weight (fixed)	Weight (random)
Davoudi-Monfared et al WHO SOLIDARITY - IFN COVIFERON	0.12	0.3666 - 0.0881 0.5110	-			1.12	[0.21; 0.90] [0.95; 1.34] [0.16; 1.21]	5.3% 91.9% 2.7%	31.7% 43.3% 25.0%
Fixed effect model Random effects model Heterogeneity: I^2 = 78%, τ^2	= 0.338	36, p = 0.01 0.2	0.5	1	2		[0.88; 1.23] [0.31; 1.41]	100.0% 	 100.0%

Bamlanivimab (monoclonal antibody)

We identified three RCT including 1187 patients in which bamlanivimab was compared against standard of care. The studies included mild to moderate patients as 0 to 3% patients died. Our results showed:

- It is uncertain if bamlanivimab reduces mortality or mechanical ventilation requirements;
 Very low certainty ⊕○○○
- Bamlanivimab probably does not significantly improve time to symptom resolution, RR 1.04 (95%CI 0.99 to 1.09); RD 2.4% (95%CI -0.6% to 5.4%); Moderate certainty ⊕⊕⊕○ (Figure 16.)
- It is uncertain if bamlanivimab increases the risk of severe adverse events; Very low certainty ⊕○○○
- It is uncertain if bamlanivimab affects hospitalizations in patients with non-severe disease; Very low certainty ⊕○○○

Figure 16. Symptom resolution or improvement with bamanivimab vs. standard of care in randomized studies including COVID-19 patients







Favipiravir

See Summary of findings Table 10, Appendix 1

We identified fourteen RCTs including 2028 patients in which favipiravir was compared against standard of care or other treatments. Seven studies reported on favipiravir with or without HCQ versus standard of care, two studies reported on favipiravir vs HCQ or CQ, one study reported on favipiravir vs lopinavir ritonavir and the remaining studies compared favipiravir against other active interventions. As there is moderate to high certainty that HCQ and lopinavir-ritonavir are not related to significant benefits, we assumed those interventions as equivalent to standard of care. Our results showed:

- Favipiravir may not reduce mortality; RR 1.09 (95%CI 0.72 to 1.64); RD 1.4% (95%CI 4.5% to 10.2%); Low certainty ⊕⊕○○
- Favipiravir may not reduce mechanical ventilation requirements; RR 1.24 (95%CI 0.72 to 2.12); RD 4.2% (95%CI -4.8% to 19.5%); Low certainty ⊕⊕○○
- Favipiravir probably does not increase symptom resolution or improvement, RR 0.99 (95%CI 0.9 to 1.09); RD -0.6% (95%CI -6% to 5.6%); Moderate certainty ⊕⊕⊕○ (Figure 17.) (based on low risk of bias studies)
- It is uncertain if favipiravir increases the risk of severe adverse events; Very low certainty
 ⊕○○○
- It is uncertain if favipiravir affects hospitalizations in patients with non-severe disease;
 Very low certainty ⊕○○○





Figure 17. Symptom resolution at 7-15 days in randomized studies comparing favipiravir with standard of care in patient with COVID-19

Study	TE seTE	Risk Rati	o RR	95%-CI	Weight (fixed)	Weight (random)
Lou Y et al Ruzhentsova T et al (R-Pharm) FAV052020 (Promomed, LLC) Udwadia ZF et al Balykova LA et al	-0.07 0.2251 0.11 0.4346 0.39 0.2004 0.59 0.2893 0.20 0.1112 0.59 0.2893 -0.07 0.0965 5, p = 0.06		1.11 1.48 1.80 1.22 1.80 0.93 1.13	[0.60; 1.45] [0.47; 2.60] [1.00; 2.18] [1.02; 3.17] [0.98; 1.52] [1.02; 3.17] [0.77; 1.13] [1.00; 1.27] [0.99; 1.48]	1.7% 11.5% 1.7% 15.2%	8.6% 2.9% 10.1% 5.9% 18.8% 5.9% 20.7%
Fixed effect model Random effects model Heterogeneity: not applicable Fixed effect model Random effects model Heterogeneity: $l^2 = 53\%$, $\tau^2 = 0.020$			0.99 0.99 1.04 1.13	[0.90; 1.09] [0.90; 1.09] [0.90; 1.09] [0.96; 1.12] [0.97; 1.32]	62.8% 	27.2%
Residual heterogeneity: I ² = 50%, p	0 = 0.06	0.5 1	2			

Ivermectin

See Summary of findings Table 11, Appendix 1

We identified twenty eight RCT including 4837 patients in which ivermectin was compared against standard of care or other treatments. Studies included patients with mild to severe disease, as shown by the mortality rates in the control arms, which ranged from 0% to 21.7%. Most studies have important methodological limitations including inappropriate randomization process and lack of allocation concealment. Our results showed:

- Ivermectin may not significantly reduce mortality, RR 0.94 (95%CI 0.51 to 1.73); RD 0.96% (95%CI -7.8% to 11.7%); Low certainty ⊕⊕○○ (Figure 18) (based on low risk of bias studies)
- It is uncertain if ivermectin affects mechanical ventilation requirements, RR 0.89 (95%CI 0.38 to 2.07); RD -1.9% (95%CI -10.7% to 18.5%); Very low certainty ⊕○○○





- Ivermectin probably does not improve symptom resolution or improvement, RR 1 (95%CI 0.9 to 1.11); RD 0% (95%CI -6% to 6.6%); Moderate certainty ⊕⊕⊕○ (figure 19) (based on low risk of bias studies)
- It is uncertain if ivermectin affects symptomatic infection, RR 0.22 (95%CI 0.09 to 0.53); RD -13.6% (95%CI -15.8% to -8.2%); Very low certainty ⊕○○○
- It is uncertain if ivermectin affects severe adverse events, RR 1.04 (95%CI 0.32 to 3.38); RD 0.4% (95%CI -6.9% to 24.2%); Very low certainty ⊕○○○
- It is uncertain if ivermeetin affects hospitalizations in non-severe patients, RR 0.66 (95%CI 0.69 to 2.30); RD 2.5% (95%CI -6% to 9.6%); Very low certainty ⊕○○○

Figure 18. Mortality in randomized studies comparing ivermectin with standard of care or other treatments in patients with COVID-19

Study	TE seTE	Risk Ratio	RR 95%-	Weight Cl (fixed) (I	Weight random)
RoB = High Dhaka Medical College Hashim Elgazzar_Mild Elgazzar_Severe Niaee MS et al Okumus et al Beltran Fixed effect model Random effects mode Heterogeneity: / ² = 39%, 1	-1.10 0.7988 -2.20 1.4840 -2.30 0.7280 -1.70 0.5621 -0.41 0.4595 -0.15 0.5584	<u> </u>	0.14 [0.01; 2.7 0.33 [0.07; 1.6 0.11 [0.01; 2.0 0.10 [0.02; 0.4 0.18 [0.06; 0.5 0.67 [0.27; 1.6 0.86 [0.29; 2.5 0.36 [0.22; 0.5 0.32 [0.16; 0.6	D] 5.8% 4] 1.7% 2] 7.0% 5] 11.7% 4] 17.5% 6] 11.8% 9] 57.0%	3.7% 9.4% 3.8% 10.5% 13.5% 15.8% 13.6% 70.4%
RoB = Low Kirti R et al Lopez-Medina Bermejo Galan Rezai Fixed effect model Random effects mode Heterogeneity: $l^2 = 1\%$, τ^2	-		0.12 [0.01; 2.0 0.33 [0.01; 8.0 1.04 [0.57; 1.9 2.91 [0.12; 69.0 0.95 [0.54; 1.6 0.94 [0.51; 1.7	5] 1.4% 1] 38.5% 8] 1.4% 9] 43.0%	3.8% 3.3% 19.2% 3.3% 29.6%
Fixed effect model Random effects mode Heterogeneity: $I^2 = 48\%$, Residual heterogeneity: I^2	$a^2 = 0.4269, p = 0.04$	0.1 1 10 10	0.55 [0.38; 0.8 0.41 [0.22; 0.7		 100.0%





Figure 19. Symptom resolution or improvement in randomized studies comparing ivermectin with standard of care or other treatments in patients with COVID-19

Study	TE seTE	Risk Ratio	RR	95%-CI	Weight (fixed)	Weight (random)
RoB = High Mohiuddin ATMM et al Dhaka Medical College Elgazzar A et al Elgazzar A et al Chachar AZ et al Okomus et al Kishoria N et al Fixed effect model Random effects model Heterogeneity: $l^2 = 60\%$, a	-	2	1.36 1.34 1.88 0.94 1.37 - 1.12 1.37	[0.95; 1.43] [1.12; 1.67] [1.19; 1.51] [1.54; 2.30] [0.61; 1.45] [0.92; 2.05] [0.49; 2.56] [1.26; 1.48] [1.16; 1.57]		12.7% 12.7% 14.8% 12.7% 7.1% 7.8% 2.9%
RoB = Low Kirti R et al Lopez-Medina Fixed effect model Random effects model Heterogeneity: / ² = 30%, t Fixed effect model Random effects model	t ² = 0.0017, p = 0.2		1.04 1.01 1.00 1.18	[0.81; 1.08] [0.94; 1.15] [0.93; 1.09] [0.90; 1.11] [1.11; 1.25] [1.05; 1.43]	14.9% 34.0% 48.9% 100.0%	14.1% 15.2% 29.3%
Heterogeneity: $I^2 = 82\%$, τ Residual heterogeneity: I^2	$t^2 = 0.0387, p < 0.0$		1.22	[1.05, 1.45]	-	100.0 /6

Although pooled estimates suggest significant benefits with ivermectin for some critical outcomes, included studies methodological limitations, small overall number of events and the possibility of publication bias results in very low certainty of the evidence. Further research is needed to confirm or discard those findings.

Baricitinib

See Summary of findings Table 12, Appendix 1

We identified two RCT including 2558 patients in which baricitinib was compared against standard of care. Both studies included moderate to severe hospitalized patients. Critical patients were excluded. Our results showed:

- Baricitinib may reduce mortality, RR 0.63 (95%CI 0.48 to 0.81); RD -5.9% (95%CI 8.3% to -3%); Moderate certainty ⊕⊕⊕○ (Figure 20.)
- Baricitinib may reduce mechanical ventilation, RR 0.66 (95%CI 0.46 to 0.93); RD -5.9% (95%CI -9.2% to -1.2%); Low certainty ⊕⊕○○





- Baricitinib may improve time to symptom resolution, RR 1.25 (95%CI 1.11 to 1.41); RD 15.1% (95%CI 6.6% to 24.8%); Moderate certainty ⊕⊕⊕○
- Baricitinib may not increase severe adverse events, RR 0.77 (95%CI 0.63 to 0.95); RD 2.3% (95%CI -3.7% to -0.5%); Low certainty ⊕⊕○○

Figure 20. Mortality in randomized studies comparing baricitinib with standard of care in patients with COVID-19

Study	TE seTE	Risk Ratio	RR	95%-CI	Weight (fixed)	Weight (random)
ACTT-2 COV-BARRIER	-0.43 0.2546 -0.48 0.1533	<u> </u>		0.40; 1.07] 0.46; 0.83]	26.6% 73.4%	26.6% 73.4%
Fixed effect model Random effects mo Heterogeneity: $I^2 = 0\%$		0.5 1 2).48; 0.81]).48; 0.81]	100.0% 	 100.0%

Azithromycin

See Summary of findings Table 13, Appendix 1

We identified seven RCT including 9716 patients in which azithromycin was compared against standard of care or other treatments. RECOVERY trial was the biggest study including 7762 patients with severe disease (mortality in the control arm 19%). Our results showed:

- Azithomycin probably does not reduce mortality, RR 1.01 (95%CI 0.92 to 1.1); RD 0.2% (95%CI -1.3% to 1.6%); Moderate certainty ⊕⊕⊕○ (Figure 21.)
- Azithomycin probably does not reduce mechanical ventilation requirements, RR 0.94 (95%CI 0.78 to 1.13); RD -1% (95%CI -3.8% to 2.2%); Moderate certainty ⊕⊕⊕○
- Azithromycin does not improve time to symptom resolution, RR 1.02 (95%CI 0.99 to 1.04); RD 1.2% (95%CI -0.6% to 2.4%); High certainty ⊕⊕⊕⊕
- It is uncertain if azithromycin increases severe adverse events, RR 1.23 (95%CI 0.51 to 2.96); RD 2.4% (95%CI -5% to 19.9%); Very low certainty ⊕○○○
- It is uncertain if azithromycin reduces hospitalizations, RR 0.89 (95%CI 0.46 to 1.72); RD -0.8% (95%CI -4% to 5.4%); Very low certainty ⊕○○○



Figure 21. Mortality in randomized studies comparing azithromycin with standard of care in patients with COVID-19

Study	TE seTE	Risk Ratio	Weight Weight RR 95%-CI (fixed) (random)
Sekhavati E et al COALITION II RECOVERY ATOMIC2	-1.12 1.6219 0.05 0.1211 -0.00 0.0494 0.01 1.4094		0.33[0.01; 7.86]0.1%0.1%1.05[0.83; 1.34]14.2%14.2%1.00[0.91; 1.10]85.6%85.6%1.01[0.06; 16.05]0.1%0.1%
Fixed effect model Random effects model Heterogeneity: $I^2 = 0\%$,		0.1 0.51 2 10	1.01 [0.92; 1.10] 100.0% 1.01 [0.92; 1.10] 100.0%

ACEI/ARB discontinuation

We identified two RCT including 811 patients in which patients with COVID-19 were randomized to discontinue or continue ACEI/ARB treatment. Our results showed:

- ACEI/ARB discontinuation may not reduce mortality, RR 1.01 (95%CI 0.58 to 1.93); RD 1% (95%CI -6.7% to 14.9%); Low certainty ⊕⊕⊖○ (Figure 22.)
- ACEI/ARB discontinuation may not reduce mechanical ventilation requirements, RR 0.94 (95%CI 0.63 to 1.39); RD -1.04% (95%CI -6.4% to 6.7%); Low certainty ⊕⊕○○ (Figure 20.)

Figure 22. Mortality in randomized studies comparing discontinuation vs continuation of ACEI/ARB in patients with COVID-19

Study	TE seTE	I	Risk Ratio		RR	95%-CI	Weight (fixed)	Weight (random)
REPLACE COVID BRACE CORONA	0.12 0.4057 -0.03 0.4649					[0.51; 2.50] [0.39; 2.42]	56.8% 43.2%	56.8% 43.2%
Fixed effect model Random effects model Heterogeneity: $I^2 = 0\%$, τ^2		0.5	1	2		[0.58; 1.93] [0.58; 1.93]	100.0% 	 100.0%





Colchicine

See Summary of findings Table 14, Appendix 1

We identified four RCT including 4731 patients in which colchicine was compared against standard of care or other treatments. The COLCORONA trial was the biggest, with 2,235 patients assigned to intervention and 2,253 to control. Studies included patients with mild to severe disease, as shown by the mortality rates in the control arms, which ranged from 0% to 7%. Our results showed:

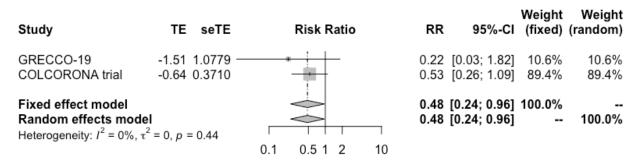
- Colchicine may reduce mortality, RR 0.45 (95%CI 0.18 to 1.12); RD -8.8% (95%CI 13.1% to 1.9%); Low certainty ⊕⊕⊖⊖ (Figure 23.)
- Colchicine may reduce mechanical ventilation requirements, RR 0.48 (95%CI 0.24 to 0.96); RD -9% (95%CI -13.1% to -0.7%); Low certainty ⊕⊕⊕○ (Figure 24.)
- Colchicine does not significantly increase severe adverse events, RR 0.78 (95%CI 0.61 to 1); RD -2.2% (95%CI -4% to 0%); High certainty ⊕⊕⊕⊕
- Colchicine may not significantly increase pulmonary embolism, RR 5.55 (95%CI 1.23 to 25); RD 0.4% (95%CI 0.02% to 2.2%); Low certainty ⊕○○○
- Colchicine may not significantly increase pulmonary embolism, RR 0.8 (95%CI 0.62 to 1.03); RD -1.5% (95%CI -2.8% to 1.9%); Low certainty ⊕○○○

Figure 23. Mortality in randomized studies comparing colchicine vs standard of care in patients with COVID-19

Study	TE seTE	Risk Ratio	RR	95%-CI	Weight (fixed)	Weight (random)
GRECCO-19 Lopes et al COLCORONA	-1.29 1.1008 -1.61 1.5312 -0.58 0.5570		0.20	[0.03; 2.38] [0.01; 4.02] [0.19; 1.67]	18.4% 9.5% 72.0%	18.4% 9.5% 72.0%
Fixed effect model Random effects mode Heterogeneity: $I^2 = 0\%$, τ		0.1 1		[0.18; 1.12] [0.18; 1.12]		 100.0%



Figure 24. Mechanical ventilation in randomized studies comparing colchicine vs standard of care in patients with COVID-19



Recently a press release reported that RECOVERY trial, which included hospitalized patients with COVID-19, stopped enrolment to colchicine arm because of futility. Caution should be exerted until results of RECOVERY trial and other ongoing studies are available and subgroup analysis can be performed.

Sofosbuvir +/- daclatasvir or ledipasvir

See Summary of findings Table 15, Appendix 1

We identified eight RCT including 1686 patients in which sofosbuvir alone or in combination with daclatasvir or ledipasvir was compared against standard of care or other treatments. One study compared sofosbuvir alone vs. standard of care, one study compared sofosbuvir alone vs. lopinavir-ritonavir, three studies compared sofosbuvir + daclatasvir vs. standard of care, two studies compared sofosbuvir + daclatasvir vs. lopinavir-ritonavir and one study compared sofosbuvir + ledipasvir vs. standard of care. As there is moderate to high certainty that lopinavir-ritonavir is not related to significant benefits, we assumed that intervention as equivalent to standard of care. The DISCOVER trial was the biggest, with 1,083 patients and the only one categorized as with low risk of bias. Studies included patients with mild to severe disease. Our results showed:

- Sofosbuvir +/- daclatasvir or ledipasvir may not reduce mortality, RR 1.14 (95%CI 0.82 to 1.57); RD 2.2% (95%CI -2.9% to 9.1%); Low certainty ⊕⊕○○ (Figure 25.) (based on low risk of bias studies)
- Sofosbuvir +/- daclatasvir or ledipasvir may not reduce mechanical ventilation requirements, RR 1.5 (95%CI 0.73 to 3.09); RD 8.6% (95%CI -4.7% to 36.1%); Low certainty ⊕⊕○○ (based on low risk of bias studies)



Sofosbuvir +/- daclatasvir or ledipasvir probably does not improve time to symptom resolution, RR 1 (95%CI 0.94 to 1.07); RD 0% (95%CI -3.6% to 4.2%); Moderate certainty ⊕⊕⊕○

Figure 25. Mortality in randomized studies comparing sofosbuvir +/- daclatasvir or ledipasvir vs standard of care in patients with COVID-19

Study	TE seTE	Risk Ratio	RR 95%-	Weight Cl (fixed)	Weight (random)
RoB = High Abbaspour Kasgari H et al Sadeghi A et al Yakoot M et al (Pharco Corporate Khalili H et al Sali S et al Alavi-Moghaddam M et al Yadollahzadeh M et al Fixed effect model Random effects model Heterogeneity: $I^2 = 0\%$, $\tau^2 = 0$, $p = 0$.	-0.05 0.7860 -0.03 0.8698 -1.77 0.7117 0.33 0.8931		0.14 [0.01; 2.6 0.60 [0.16; 2.3 0.41 [0.08; 2.0 0.95 [0.20; 4.4 0.97 [0.18; 5.3 0.17 [0.04; 0.6 1.40 [0.24; 8.0 0.53 [0.29; 0.9 0.53 [0.29; 0.9	1 4.6% 0] 3.3% 5] 3.5% 3] 2.8% 9] 4.3% 4] 2.7% 3] 22.1%	3.3% 12.1% 9.4% 9.9% 8.4% 11.5% 8.1%
RoB = Low DISCOVER Fixed effect model Random effects model Heterogeneity: not applicable	0.13 0.1664	\$	1.14 [0.82; 1.5 1.14 [0.82; 1.5 1.14 [0.82; 1.5	77.9%	37.4% 37.4%
Fixed effect model Random effects model Heterogeneity: $I^2 = 32\%$, $\tau^2 = 0.1843$ Residual heterogeneity: $I^2 = 0\%$, $p =$		0.1 1 10	0.96 [0.72; 1.2 0.71 [0.41; 1.2		 100.0%

Full description of included studies

Table 5, below, lists all the identified studies that were included in this systematic review by intervention. The treatments are arranged in alphabetical order. Study or author names, publication status, patient populations, interventions, sources of bias, outcomes, effect sizes and certainty are listed for each study.





	99mTc-MDP Uncertainty in potential benefits and harms. Further research is needed.						
Study; publication status	Patients and interventions analyzed	Comorbidities	Additional interventions	Risk of bias and study limitations	Interventions effects vs standard of care (SOC) and GRADE certainty of the evidence		
RCT							
Yuan et al; ¹³ preprint; 2020	Patients with mild COVID-19 infection. 10 assigned to 99mTc-MDP 5/ml once a day for 7 days and 11 assigned to standard of care	Median age 61 ± 20, male 42.9%	NR	High for mortality and invasive mechanical ventilation; High for symptom resolution, infection and adverse events Notes: Non-blinded study. Concealment of allocation probably inappropriate.	Mortality: No information Invasive mechanical ventilation: No information Symptom resolution or improvement: No information Symptomatic infection (prophylaxis studies): No information Adverse events: No information Hospitalization: No information		

Table 5. Description of included studies and interventions effects





	Ammonium chloride Uncertainty in potential benefits and harms. Further research is needed.						
Study; publication status	Patients and interventions analyzed	Comorbidities	Additional interventions	Risk of bias and study limitations	Interventions effects vs standard of care (standard of care) and GRADE certainty of the evidence		
RCT	•	•					
Siami et al; ¹⁴ peer reviewed; 2021	Patients with moderate to severe COVID-19 infection. 60 assigned to ammonium chloride 125mg and 60 assigned to SOC	NR	Steroids 100%,	High for mortality and mechanical ventilation; high for symptom resolution, infection and adverse events Notes: Blinding and concealment probably inappropriate	Mortality: Very Low certainty ⊕⊕○○ Invasive mechanical ventilation: Very Low certainty ⊕⊕○○ Symptom resolution or improvement: No information Symptomatic infection (prophylaxis studies): No information Adverse events: No information Hospitalization: No information		





<u> </u>	Angiotensin-converting enzyme inhibitors (ACEIs) or angiotensin receptor blockers (ARBs) continuation Continuing ACEIs OR ARBs may not increase mortality or mechanical ventilation requirements. Further research is needed to confirm or discard these findings					
Study; publication status	Patients and interventions analyzed	Comorbidities	Additional interventions	Risk of bias and study limitations	Interventions effects vs standard of care (standard of care) and GRADE certainty of the evidence	
RCT						
REPLACE COVID trial; ¹⁵ Cohen et al; Peer reviewed; 2020	Patients with mild to severe COVID-19 previously treated with ACEI/ARB. 75 assigned to continuation of ACEI/ARB and 77 assigned to discontinuation of ACEI/ARB	Mean age 62 ± 12, male 55.5%, hypertension 100%, diabetes 37%, COPD 17%, asthma %, CHD 12%,	NR	Low for mortality and invasive mechanical ventilation; high for symptom resolution, infection and adverse events Notes: Non-blinded study which might have introduced bias to symptoms and adverse events outcomes results.	Mortality: RR 1.06 (95%CI 0.58 to 1.93); RD 1% (95%CI -6.7% to 14.9%); Low certainty $\oplus \oplus \bigcirc \bigcirc$ Invasive mechanical ventilation: RR 0.94 (95%CI 0.63 to 1.39); RD -1.04% (95%CI -6.4% to 6.7%); Moderate certainty $\oplus \oplus \bigcirc \bigcirc$ Symptom resolution or improvement: No	
BRACE CORONA trial; ¹⁶ Lopes et al; Peer reviewed; 2020	Patients with mild to moderate COVID-19. 334 assigned to continuation of ACEI/ARB and 325 assigned to discontinuation of ACEI/ARB	Median age 55.5 ± 19, male 59.6%, hypertension 100%, diabetes 31.9%, COPD %, asthma 3.9%, CHD 4.6%, CKD 1.4%, , cancer 1.5%,	Steroids 49.5%, hydroxychloroquine 19.7%, tocilizumab 3.6%, azithromycin 90.6%, convalescent plasma %, antivirals 42%	Some Concerns for mortality and mechanical ventilation; Some Concerns for symptom resolution, infection and adverse events Notes: Open label study with blinded outcome assessment. Significant number of patients excluded after randomization.	information Symptomatic infection (prophylaxis studies): No information Adverse events: No information Hospitalization: No information	





Angiotensin-	Angiotensin-converting enzyme inhibitors (ACEIs) or angiotensin receptor blockers (ARBs) treatment Uncertainty in potential benefits and harms. Further research is needed.						
Study; publication status	Patients and interventions analyzed	Comorbidities	Additional interventions	Risk of bias and study limitations	Interventions effects vs standard of care (standard of care) and GRADE certainty of the evidence		
RCT							
ATTRACT trial; ¹⁷ Tornling et al; Preprint; 2020	Patients with moderate to severe COVID-19. 51 assigned to C21 (ARB) 200mg a day for 7 days and 55 assigned to SOC	Mean age 52.6 ± 10.3, male 75.5%, hypertension 30.2%, diabetes 34%	Steroids 84.9%, remdesivir 67%, hydroxychloroquine 13.2%	Low for mortality and mechanical ventilation; Low for symptom resolution, infection and adverse events	Mortality: Very low certainty \oplus \bigcirc \bigcirc Invasive mechanical ventilation: Very low certainty \oplus \bigcirc \bigcirc		
<u>Nouri-Vaskeh et</u> <u>al</u> ; ¹⁸ Peer reviewed; 2020	Patients with mild to severe COVID-19 infection and non- treated hypertension. 41 assigned to losartan 50mg a day for 14 days and 39 assigned to Amlodipine 5mg a day for 14 days	Mean age 63.5 ± 16, male 51.2%, diabetes 23.7%, COPD 15%, asthma %, CHD 18.7%,	NR	High for mortality and mechanical ventilation; High for symptom resolution, infection and adverse events Notes: Non-blinded study. Concealment of allocation probably inappropriate.	Symptom resolution or improvement: No information Symptomatic infection (prophylaxis studies): No information Adverse events: No		
	Patients with mild to moderate COVID-19 infection. 58 assigned to losartan 25 mg a day for 10 days and 59 assigned to SOC	Age (35-54) 46%, male 51.4%, hypertension 7.7%, diabetes 6%, COPD %, asthma 10.2%	NR	Low for mortality and mechanical ventilation; Low for symptom resolution, infection and adverse events	information Hospitalization: Very low certainty ⊕◯◯◯		





Anakin	Anakinra Anakinra may not improve time to symptom resolution. Further research is needed to confirm or discard these findings							
Study; publication status	Patients and interventions analyzed	Comorbidities	Additional interventions	Risk of bias and study limitations	Interventions effects vs standard of care (standard of care) and GRADE certainty of the evidence			
RCT								
CORIMUNO-ANA- 1 trial; ²⁰ Bureau et al; Peer reviewed; 2020	Patients with mild to moderate COVID-19. 59 assigned to anakinra 400mg a day for 3 days followed by 200mg for 1 day followed by 100mg for 1 day and 55 assigned to SOC	Median age 66 ± 17, male 70%, diabetes 29.8%, COPD 7.9%, asthma 7%, CHD 31.6%, cancer 9.6%,	Steroids 46.5%, hydroxychloroquine 5.3%, lopinavir- ritonavir 3.5%, tocilizumab 0.8%, azithromycin 24.6%,	Low for mortality and mechanical ventilation; high for symptom resolution, infection and adverse events Notes: Non-blinded study which might have introduced bias to symptoms and adverse events outcomes results.	Mortality: Very low certainty ⊕○○○ Invasive mechanical ventilation: Very low certainty ⊕○○○ Symptom resolution or improvement: RR 0.93 (95%CI 0.69 to 1.26); RD -4.2% (95%CI -18.8% to 15.8%) Low certainty ⊕⊕○○ Symptomatic infection (prophylaxis studies): No information Adverse events: No information			

Hospitalization: No information





Anticoagulants There are specific recommendations on the use of antithrombotic agents ⁸ for thromboprophylaxis in hospitalized patients with COVID-19. Regarding the best thromboprophylactic scheme, anticoagulants in intermediate (i.e enoxaparin 1mg/kg a day) or full dose (i.e enoxaparin 1mg/kg twice a day) probably does not decrease mortality in comparison with prophylactic dose (i.e enoxaparin 40mg a day). Anticoagulants in intermediate or full dose may decrease venous thromboembolic events but increase major bleeding in comparison with prophylactic dose.						
Study; publication status	Patients and interventions analyzed	Comorbidities	Additional interventions	Risk of bias and study limitations	Interventions effects vs standard of care and GRADE certainty of the evidence	
RCT						
HESACOVID trial; ²¹ Bertoldi Lemos et al; peer reviewed; 2020	Patients with critical COVID-19. Ten assigned to low molecular weight heparin therapeutic dose (i.e enoxaparin 1mg/kg twice a day) and ten assigned to prophylactic dose (i.e enoxaparin 40mg a day)	Mean age 56.5 ± 13, male 80%, hypertension 35%, diabetes 35%, coronary heart disease 10%, immuno- suppression 5%	Steroids 70%, hydroxy-chloroquine 25%, azithromycin 90%	Low for mortality and invasive mechanical ventilation; high for symptom resolution, infection and adverse events Notes: Non-blinded study which might have introduced bias to symptoms and adverse events outcomes results.	Mortality: RR 1.04 (95%Cl 0.91 to 1.17); RD 0.6% (95%Cl -1.4% to 2.7%) Moderate certainty ⊕⊕⊕○ Invasive mechanical ventilation: No information Symptom resolution or improvement: No information	
REMAP-CAP, ACTIV-4a, ATTACC trial; ²² Zarychanski et al; Preprint; 2021	Patients with moderate to critical COVID-19 infection. 532 assigned low molecular weight heparin therapeutic dose (i.e enoxaparin 1mg/kg twice a day) and 557 assigned to prophylactic dose (i.e enoxaparin 40mg a day)	Mean age 61 ± 12.5, male 70%, diabetes 32.7%, COPD 24.1%, CHD 6.9%, CKD 9.6%,	Steroids 79.3%, remdesivir 30.8%, tocilizumab 1.8%,	Low for mortality and mechanical ventilation; Low for symptom resolution, infection and adverse events Notes: Open-label study but outcome assessors were blinded	Symptomatic infection (prophylaxis studies): No information Venous thromboembolic events (intermediate dose): RR 0.93 (95%CI 0.38 to 2.26); RD -0.5% (95%CI -4.3% to	
INSPIRATION trial; ²³ Sadeghipour et al; Peer reviewed; 2021	Patients with moderate to critical COVID-19 infection. 276 assigned to low molecular weight heparin intermediate dose (i.e enoxaparin 1mg/kg a day) and	Median age 62 ± 21, male 57.8%, hypertension 44.3%, diabetes 27.7%, COPD 6.9%, CHD 13.9%, CKD %, cerebrovascular disease 3%	Steroids 93.2%, remdesivir 60.1%, lopinavir-ritonavir 1%, tocilizumab 13.2%	Low for mortality and mechanical ventilation; Low for symptom resolution, infection and adverse events Notes: Open-label study but outcome	(95%Cl -4.3% to 8.8%) Low ⊕⊕⊖○ Venous thromboembolic events (therapeutic dose): RR 0.58 (95%Cl 0.37 to 0.91); RD -2.9% (95%Cl -4.4% to	



	286 assigned to low molecular weight heparin prophylactic dose (i.e enoxaparin 40mg a day)			assessors were blinded	0.6%) Low $\oplus \oplus \bigcirc$ Major bleeding: RR 1.43 (95%Cl 0.76 to 2.71); RD 0.8% (95%Cl -0.4% to 3.2%) Low $\oplus \oplus \bigcirc \bigcirc$ Hospitalization: No information
	Uncertai	Apr inty in potential benefits a	epitant nd harms. Further resea	rch is needed.	
Study; publication status	Patients and interventions analyzed	Comorbidities	Additional interventions	Risk of bias and study limitations	Interventions effects vs standard of care (standard of care) and GRADE certainty of the evidence
RCT					
<u>Mehboob et al</u> ; ²⁴ preprint; 2020	Patients with mild to critical COVID-19 infection. 10 assigned to aprepitant 80mg once a day for 3-5 days and 8 assigned to standard of care	Mean age 54.2 ± 10.91, male 61.1%,	NR	High for mortality and invasive mechanical ventilation; high for symptom resolution, infection and adverse events Notes: Non-blinded study. Concealment of allocation probably inappropriate.	Mortality: No information Invasive mechanical ventilation: No information Symptom resolution or improvement: No information Symptomatic infection (prophylaxis studies): No information Adverse events: No information Hospitalization: No information





Artemisinin Uncertainty in potential benefits and harms. Further research is needed.							
Study; publication status	Patients and interventions analyzed	Comorbidities	Additional interventions	Risk of bias and study limitations	Interventions effects vs standard of care (standard of care) and GRADE certainty of the evidence		
RCT							
ARTI-19 trial; ²⁵ Tieu et al; Preprint; 2020	Patients with mild to moderate COVID-19. 39 assigned to Artemisinin 500mg for 5 days and 21 assigned to SOC	Mean age 43.3 ± 11.9, male 63.3%	NR	High for mortality and mechanical ventilation; High for symptom resolution, infection and adverse events Notes: Non-blinded study. Concealment of allocation probably inappropriate.	Mortality: Very low certainty ⊕○○○ Invasive mechanical ventilation: No information Symptom resolution or improvement: No information Symptomatic infection (prophylaxis studies): No information Adverse events: Very low certainty ⊕○○○ Hospitalization: No information		
	Uncerta	\mathbf{A}_{2}^{*} inty in potential benefits :	s pirin and harms. Further rese	arch is needed.			
Study; publication status	Patients and interventions analyzed	Comorbidities	Additional interventions	Risk of bias and study limitations	Interventions effects vs standard of care (standard of care) and GRADE certainty of the evidence		
RCT							
RESIST trial; ²⁶ Ghati et al; preprint; 2021	Patients with moderate to severe COVID-19 infection.	Mean age 53.1 ± 9.2, male 73.3%, hypertension 28.6%,	Steroids 27.3%, remdesivir 20.6%, hydroxychloroquine	High for mortality and mechanical ventilation; High for symptom	Mortality: Very low certainty ⊕⊖⊖⊖		





				1	
	221 assigned to aspirin 75mg once a day for 10 days and 219 assigned to SOC		9.9%, tocilizumab 0.6%, convalescent plasma 0.2%	resolution, infection and adverse events Notes: Blinding and concealment probably inappropriate	 mechanical ventilation: Very Low certainty ⊕○○○ Symptom resolution or improvement: No information Symptomatic infection (prophylaxis studies): No information Adverse events: No information Hospitalization: No information
	Uncerta	inty in potential benefits a	ind harms. Further resea	rch is needed.	
Study; publication status	Patients and interventions analyzed	Comorbidities	Additional interventions	Risk of bias and study limitations	Interventions effects vs standard of care (standard of care) and GRADE certainty of the evidence
RCT					
<u>Miller et al</u> ; ²⁷ peer- reviewed; 2020	Patients with severe COVID-19 infection. 17 assigned to Auxora initial dose 2.0 mg/kg (max 250 mg), followed by 1.6 mg/kg (max 200 mg) at 24 and 48 h and nine assigned to standard of care	Mean age 60 ± 12, male 46.1%, hypertension 46.1%, diabetes 38.4%,	NR	High for mortality and invasive mechanical ventilation; High for symptom resolution, infection and adverse events Notes: Non-blinded study. Concealment of allocation probably inappropriate. Analysis performed on a subgroup (patients that required high-flow nasal cannula (HFNC) were excluded from primary analysis).	Mortality: Very low certainty ⊕○○○ Invasive mechanical ventilation: Very Low certainty ⊕○○○ Symptom resolution or improvement: No information Symptomatic infection (prophylaxis studies): No information Adverse events: No





Study; publication status	Uncertai Patients and interventions analyzed	Avi inty in potential benefits a Comorbidities	ptadil nd harms. Further resea Additional interventions	rch is needed. Risk of bias and study limitations	information Hospitalization: No information Interventions effects vs standard of care (standard of care) and GRADE certainty of the evidence
RCT <u>COVID-AIV trial</u> ; ²⁸ Jihad et al; preprint; 2021	Patients with severe to critical COVID-19 infection. 136 assigned to aviptadil three infusions of 50, 100 and 150pmol/kg/hr and 67 assigned to SOC	Mean age 61 ± NR, male 69%,	NR	High for mortality and mechanical ventilation; high for symptom resolution, infection and adverse events Notes: Blinding and concealment probably inapropriate	Mortality: Very low certainty ⊕○○○ Invasive mechanical ventilation: No information Symptom resolution or improvement: Very low certainty ⊕○○○ Symptomatic infection (prophylaxis studies): No information Adverse events: Very low certainty ⊕○○○ Hospitalization: No





Azithrimyo	Azithomycin Azithrimycin probably does not reduce mortality or mechanical ventilation and does not improve time to symptom resolution.							
Study; publication status	Patients and interventions analyzed	Comorbidities	Additional interventions	Risk of bias and study limitations	Interventions effects vs standard of care (standard of care) and GRADE certainty of the evidence			
RCT	<u>.</u>							
<u>Sekhavati et al</u> ; ²⁹ peer-reviewed; 2020	Patients with moderate to severe COVID-19 infection. 56 assigned to azithromycin 500 mg twice-daily and 55 assigned to standard	Mean age 57.1 ± 15.73, male 45.9%	Hydroxychloroquine 100%, lopinavir- ritonavir 100%	High for mortality and invasive mechanical ventilation; High for symptom resolution, infection and adverse events	Mortality: RR 1.01 (95%Cl 0.92 to 1.1); RD 0.2% (95%Cl - 1.3% to 1.6%); Moderate certainty ⊕⊕⊕⊖ Invasive			
	of care			Notes: Non-blinded study. Concealment of allocation probably inappropriate.	mechanical ventilation: RR 0.94 (95%Cl 0.78 to 1.13); RD -1% (95%Cl -3.8% to			
<u>Guvenmez et al</u> ; ³⁰ peer-reviewed; 2020	Patients with moderate COVID-19 infection. 12 assigned to lincomycin 600mg twice a day for 5 days and 12 assigned to Azithromycin 500mg on first day followed by 250mg a day for 5 days	Mean age 58.7 ± 16, male 70.8%,	NR	High for mortality and invasive mechanical ventilation; high for symptom resolution, infection and adverse events Notes: Non-blinded study. Concealment of allocation probably	2.2%); Moderate certainty ⊕⊕⊕○ Symptom resolution or improvement: RR 1.02 (95%CI 0.99 to 1.04); RD 1.2% (95%CI -0.6% to 2.4%); High certainty ⊕⊕⊕⊕			
COALITION II trial; ³¹ Furtado et al; peer-reviewed; 2020	Patients with severe COVID-19. 214 assigned to azithromycin 500mg once a day for 10 days and 183 assigned to standard of care	Median age 59.8 ± 19.5, male 66%, hypertension 60.7%, diabetes 38.2%, chronic lung disease 6%, asthma %, coronary heart disease 5.8%, chronic kidney disease 11%, cerebrovascular disease 3.8%, immunosuppression %, cancer 3.5%, obesity %		inappropriate. Low for mortality and invasive mechanical ventilation; high for symptom resolution, infection and adverse events Notes: Non-blinded study which might have introduced bias to symptoms and adverse events outcomes results.	Symptomatic infection (prophylaxis studies): No information Adverse events: RR 1.23 (95%CI 0.51 to 2.96); RD 2.4% (95%CI -5% to 19.9%); Very low certainty $\oplus \bigcirc \bigcirc$ Hospitalization: RR 0.89 (95%CI 0.46 to 1.72); RD -0.8% (95%CI -4% to			





45

RECOVERY trial ³² Horby et al; preprint; 2020	Patients with moderate to critical COVID-19. 2582 assigned to azithromycin 500mg a day for 10 days and 5182 assigned to standard of care	Mean age 65.3 ± 15.6, male 62%, diabetes 27.5%, COPD 24.5%, asthma %, coronary heart disease 26.5%, chronic kidney disease 6%	Steroids 61%,	Low for mortality and mechanical ventilation; some concerns for symptom resolution, infection and adverse events Notes: Non-blinded study which might have introduced bias to symptoms and adverse events outcomes results.	5.4%); Very low certainty ⊕⊖⊖⊖
Rashad et al; ³³ preprint ; 2020	Patients with mild to moderate COVID-19. 107 assigned to AZT 500mg a day for 7 days, 99 assigned to Clarithromycin 1000mg a day for 7 days and 99 assigned to SOC	Mean age 44.4 ± 18, male 29.8%	NR	High for mortality and mechanical ventilation; High for symptom resolution, infection and adverse events Notes: Non-blinded study. Concealment of allocation probably inappropriate.	
PRINCIPLE trial; ³⁴ Butler et al; peer reviewed; 2021	day for 3 days and	Mean age 60.7 ± 7.8, male 43%, hypertension 42%, diabetes 18%, COPD 38%, asthma %, CHD 15%, cerebrovascular disease 6%,	NR	Some Concerns for mortality and mechanical ventilation; High for symptom resolution, infection and adverse events Notes: Non-blinded study which might have introduced bias to symptoms and adverse events outcomes results. Significant loss to follow-up.	
ATOMIC2 trial; ³⁵ Hinks et al; preprint; 2021	Patients with mild to moderate COVID-19 infection. 145 assigned to azithromycin 500mg a day for 14 days and 147 assigned to SOC	CHD 4.1%, cancer	NR	Low for mortality and mechanical ventilation; high for symptom resolution, infection and adverse events Notes: Non-blinded study which might have introduced bias to	





				symptoms and adverse events outcomes results.	
	Uncertai	\mathbf{Azv} inty in potential benefits a	v udine Ind harms. Further resea	arch is needed.	
Study; publication status	Patients and interventions analyzed	Comorbidities	Additional interventions	Risk of bias and study limitations	Interventions effects vs standard of care (standard of care) and GRADE certainty of the evidence
RCT					
<u>Ren et al</u> ; ³⁶ peer- reviewed; 2020	Patients with mild to moderate COVID-19 infection. 10 assigned to Azvudine 5mg once a day and 10 assigned to standard of care	Median age 52 ± 59, male 60%, hypertension 5%, diabetes 5%, coronary heart disease 5%	Antivirals 100%, antibiotics 40%	High for mortality and invasive mechanical ventilation; high for symptom resolution, infection and adverse events Notes: Non-blinded study. Concealment of allocation probably inappropriate.	Mortality: No information Invasive mechanical ventilation: No information Symptom resolution or improvement: No information Symptomatic infection (prophylaxis studies): No information Adverse events: No information Hospitalization: No information



Baricitinib may red	Baricitinib Baricitinib may reduce mortality, mechanical ventilation requirements and may improve time to symptom resolution. However certainty of the evidence was low because of risk of bias and imprecision. Further research is needed.							
Study; publication status	Patients and interventions analyzed	Comorbidities	Additional interventions	Risk of bias and study limitations	Interventions effects vs standard of care (standard of care) and GRADE certainty of the evidence			
RCT	•	•	•					
ACTT-2 trial; ³⁷ Kalil et al; peer- reviewed; 2020	Patients with moderate to severe COVID-19. 515 assigned to baricitinib + remdesivir 4mg a day for 14 days + 200mg once followed by 100mg a day for 10 days and 518 assigned to remdesivir	Mean age 55.4 ± 15.7, male 63.1%, comorbidities 84.4%	Steroids 11.9%	Some Concerns for mortality and mechanical ventilation; some concerns for symptom resolution, infection and adverse events Notes: Significant loss to follow up.	Mortality: RR 0.63 (95%Cl 0.48 to 0.81); RD -5.9% (95%Cl -8.3% to - 3%); Moderate certainty ⊕⊕⊕○ Invasive mechanical ventilation: RR 0.66 (95%Cl 0.46 to 0.93); RD -5.9% (95%Cl -9.2% to -			
COV-BARRIER trial; ³⁸ Marconi et al; ; 2021	Patients with moderate to severe COVID-19 infection. 764 assigned to baricitinib 4mg for 14 days and 761 assigned to SOC	Mean age 57.6 ± 14.1, male 63.1%, hypertension 47.9%, diabetes 30%, COPD 4.6%, obesity 33%	Steroids 79.3%, remdesivir 18.9%	Low for mortality and mechanical ventilation; low for symptom resolution, infection and adverse events	1.2%); Low certainty $\oplus \oplus \bigcirc \bigcirc$ Symptom resolution or improvement: RR 1.25 (95%CI 1.11 to 1.41); RD 15.1% (95%CI 6.6% to 24.8%); Moderate certainty $\oplus \oplus \bigcirc \bigcirc$ Symptomatic infection (prophylaxis studies): No information Adverse events: RR 0.77 (95%CI 0.63 to 0.95); RD - 2.3% (95%CI -3.7% to -0.5%); Low certainty $\oplus \oplus \bigcirc \bigcirc$ Hospitalization: No information			



48

Baloxavir Uncertainty in potential benefits and harms. Further research is needed.							
Study; publication status	Patients and interventions analyzed	Comorbidities	Additional interventions	Risk of bias and study limitations	Interventions effects vs standard of care (standard of care) and GRADE certainty of the evidence		
RCT		-	·		·		
Lou et al; ³⁹ preprint; 2020	Patients with mild to severe COVID-19 infection. 10 assigned to Baloxavir 80mg a day on days 1, 4 and 7, 9 assigned to favipiravir and 10 assigned to standard of care	Mean age 52.5 ± 12.5, male 72.4%, hypertension 20.7%, diabetes 6.9%, coronary heart disease 13.8%	Antivirals 100%, interferon 100%	High for mortality and invasive mechanical ventilation; high for symptom resolution, infection and adverse events Notes: Non-blinded study. Concealment of allocation probably inappropriate.	Mortality: No informationInvasive mechanical ventilation: No informationSymptom resolution or improvement: Very low certainty ⊕○○○Symptomatic infection (prophylaxis studies): No informationAdverse events: No informationAdverse events: No informationHospitalization: No information		
]	Bamlanivimab (n	nonoclonal antib	ody)	1		
Bamlanivima	ab may not significantly in		esolution. It is uncertain	if it affects mortality, mec	hanical ventilation		
Study; publication status	Patients and interventions analyzed	Comorbidities	Additional interventions	Risk of bias and study limitations	Interventions effects vs standard of care (standard of care) and GRADE certainty of the evidence		
RCT							
BLAZE-1 trial; ⁴⁰ Chen et al; peer-	Patients with mild to moderate COVID-19.	Mean age 45 ± 68, male 55%	NR	High for mortality and mechanical ventilation;	Mortality: Very low certainty ⊕◯◯◯		





reviewed; 2020	309 assigned to bamlanivimab 700 mg, 2800 mg or 7000 mg once and 143 assigned to standard of care			high for symptom resolution, infection and adverse events Notes: Concealment of allocation probably inappropriate.	Invasive mechanical ventilation: No information Symptom resolution or improvement: RR
ACTIV-3/TICO trial; ⁴¹ Lundgren et al; Peer reviewed; 2020	Patients with moderate to severe COVID-19. 163 assigned to bamlanivimab 7000mg once and 151 assigned to SOC	Median age 71 ± 22, male 66%, hypertension 49%, diabetes 29%, COPD %, asthma 9%, CHD 4%, CKD 11%, obesity 52%	Steroids 49%, remdesivir 95%,	Low for mortality and adverse events; high for symptom resolution. Notes: Significant lost to follow up for symptom improvement/resolution outcome	1.04 (95%Cl 0.99 to 1.09); RD 2.4% (95%Cl -0.6% to 5.4%); Moderate certainty ⊕⊕⊕○ Symptomatic infection (prophylaxis studies): No information
Gottlieb et al; ⁴² Peer reviewed; 2020	Patients with mild to moderate COVID-19. 309 assigned to Bamlanivimab 700- 7000mg once, 112 assigned to Bamlanivimab + etesevimab and 156 assigned to SOC	Mean age 44.7 ± 15.7, male 45.4%	NR	Low for mortality and mechanical ventilation; low for symptom resolution, infection and adverse events	Adverse events: Very Low certainty ⊕○○○ Hospitalization: Very Low certainty ⊕○○○
	Bamlan	ivimab + etesevin	nab (monoclonal	antibodies)	
Bamlanivimab + et		t significantly improve tin irements or increases seve		h. It is uncertain if it affects her research is needed.	s mortality, mechanical
Study; publication status	Patients and interventions analyzed	Comorbidities	Additional interventions	Risk of bias and study limitations	Interventions effects vs standard of care (standard of care) and GRADE certainty of the evidence
RCT	•				
Gottlieb et al; ⁴² Peer reviewed; 2020	Patients with mild to moderate COVID-19. 309 assigned to Bamlanivimab 700- 7000mg once, 112 assigned to Bamlanivimab + etesevimab and 156	Mean age 44.7 ± 15.7, male 45.4%	NR	Low for mortality and mechanical ventilation; low for symptom resolution, infection and adverse events	Mortality: Very low certainty ⊕○○○ Invasive mechanical ventilation: No information Symptom





	assigned to SOC				resolution orimprovement: RR1.04 (95%CI 0.98 to1.1); RD 2.4%(95%CI -0.6% to 5.4%); Moderatecertainty $\oplus \oplus \oplus \bigcirc$ Symptomaticinfection(prophylaxisstudies): NoinformationAdverse events:Very Low certainty $\oplus \bigcirc \bigcirc \bigcirc$
	Uncertai	B inty in potential benefits a	CG nd harms Further resea	rch is needed	
	Uncertai	inty in potential benefits a	nu narms. Further resea	ren is needed.	
Study; publication status	Patients and interventions analyzed	Comorbidities	Additional interventions	Risk of bias and study limitations	Interventions effects vs standard of care (standard of care) and GRADE certainty of the evidence
RCT	•				
Padmanabhan et al; ⁴³ preprint; 2020	Patients with severe COVID-19. 30 assigned to BCG 0.1ml once and 30 assigned to standard of care	Mean age 45.2 ± 36.5, male 60%, obesity 23%	Remdesivir 6.6%,	mechanical ventilation; high for symptom resolution, infection and adverse events Notes: Concealment of allocation probably inappropriate.	Mortality: Very low certainty ⊕○○○ Invasive mechanical ventilation: No information Symptom resolution or improvement: No information Symptomatic infection (prophylaxis studies): No information Adverse events: No information Hospitalization: No information





	Bioven Uncertainty in potential benefits and harms. Further research is needed.							
Study; publication status	Patients and interventions analyzed	Comorbidities	Additional interventions	Risk of bias and study limitations	Interventions effects vs standard of care (standard of care) and GRADE certainty of the evidence			
RCT								
Rybakov et al; ⁴⁴ peer reviewed; 2021	Patients with severe to critical COVID-19 infection. 32 assigned to Bioven 0.8-1gr/kg once a day for 2 days and 34 assigned to SOC	NA	NA	High for mortality and mechanical ventilation; High for symptom resolution, infection and adverse events Notes: Non-blinded study. Concealment of allocation probably inappropriate.	Mortality: Very low certainty ⊕○○○ Invasive mechanical ventilation: No information Symptom resolution or improvement: No information Symptomatic infection (prophylaxis studies): No information Adverse events: Very low certainty ⊕○○○ Hospitalization: No information			
	Uncertai	Bromhexine inty in potential benefits a	e hydrochloride and harms. Further resea	urch is needed.				
Study; publication status	Patients and interventions analyzed	Comorbidities	Additional interventions	Risk of bias and study limitations	Interventions effects vs standard of care (standard of care) and GRADE certainty of the evidence			
RCT	RCT							
<u>Li T et al</u> ; ⁴⁵ peer- reviewed; 2020	Patients with severe to critical COVID-19. 12 assigned to bromhexine	Median age 52 ± 15.5, male 77.8%, hypertension 33.3%, diabetes 11.1%	Steroids 22.2%, interferon 77.7%	High for mortality and invasive mechanical ventilation; high for symptom resolution, infection and adverse	Mortality: Very low certainty ⊕○○○ Invasive mechanical ventilation: Very			





	hydrochloride 32mf three times a day for 14 days and 6			events Notes: Non-blinded	low certainty ⊕◯◯◯ Symptom
	assigned to standard of care			study. Concealment of allocation probably inappropriate.	resolution or improvement: Very low certainty ⊕○○○
Ansarin et al; ⁴⁶ peer-reviewed; 2020	Patients with mild to critical COVID- 19. 39 assigned to bromhexine 8 mg three time a day for 14 days and 39 assigned to standard of care	Mean age 59.7 ± 14.9, male 55.1%, hypertension 50%, diabetes 33.3%	Hydroxychloroquine 100%	High for mortality and invasive mechanical ventilation; High for symptom resolution, infection and adverse events Notes: Non-blinded study. Concealment of allocation probably inappropriate.	Symptomatic infection (prophylaxis studies): Very low certainty ⊕○○○ Adverse events: Very low certainty ⊕○○○ Hospitalization: No information
<u>Mikhaylov et al</u> ; ⁴⁷ Preprint; 2021	Patients exposed to COVID-19 infection. 25 assigned to bromhexine 12mg a day and 25 assigned to SOC	Mean age 40.6 ± 7.6, male 42%, comorbidity 6%	NR	Low for mortality and mechanical ventilation; High for symptom resolution, infection and adverse events Notes: Non-blinded study which might have introduced bias to symptoms and adverse events outcomes results.	
Tolouian et al; ⁴⁸ Peer reviewed; 2021	Patients with moderate to critical COVID-19 infection. 48 assigned to bromhexine 32mg a day for 14 days and 52 assigned to SOC	Mean age 52 ± 16, male 46%, hypertension 39%, diabetes 33%, COPD 7%, asthma 6%, CHD 9%, CKD 5%, cerebrovascular disease 2%, cancer 6%,	Lopinavir-ritonavir 100%, interferon 100%	Low for mortality and mechanical ventilation; High for symptom resolution, infection and adverse events Notes: Non-blinded study which might have introduced bias to symptoms and adverse events outcomes results.	





	Camostat mesilate Uncertainty in potential benefits and harms. Further research is needed.							
Study; publication status	Patients and interventions analyzed	Comorbidities	Additional interventions	Risk of bias and study limitations	Interventions effects vs standard of care (standard of care) and GRADE certainty of the evidence			
RCT								
CamoCO-19 trial; ⁴⁹ Gunst et al; peer reviewed; 2021	Patients with moderate to severe COVID-19 infection. 137 assigned to camostat mesilate 200mg a day for 5 days and 68 assigned to SOC	Median age 61 ± 23, male 60%, hypertension 34%, diabetes 17%, COPD 10%, asthma 13%, CHD 19%, cancer 14%, obesity 33%	NR	Low for mortality and mechanical ventilation; low for symptom resolution, infection and adverse events Notes:	Mortality: Very low certainty ⊕○○○ Invasive mechanical ventilation: Very low certainty ⊕○○○ Symptom resolution or improvement: Very low certainty ⊕○○○ Symptomatic infection (prophylaxis studies): No information Adverse events: Very low certainty ⊕○○○ Hospitalization: No information			





	CERC-002 (monoclonal antibody) Uncertainty in potential benefits and harms. Further research is needed.							
Study; publication status	Patients and interventions analyzed	Comorbidities	Additional interventions	Risk of bias and study limitations	Interventions effects vs standard of care (standard of care) and GRADE certainty of the evidence			
RCT								
Perlin et al; ⁵⁰ preprint; 2021	Patients with mild to moderate COVID-19 infection. 31 assigned to CERC-002 16mg/kg once and 31 assigned to SOC	Mean age 58.5 ± 14, male 69.5%	Steroids 91.5%, remdesivir 68.2%	High for mortality and mechanical ventilation; High for symptom resolution, infection and adverse events Notes: Concealment of allocation probably inappropriate. Significant lost to follow-up.	Mortality: Very low certainty ⊕○○○Invasive mechanical ventilation: No informationSymptom resolution or improvement: No informationSymptomatic informationSymptomatic infection (prophylaxis studies): No informationAdverse events: Very low certainty ⊕○○○Hospitalization: No information			
	Uncerta	Chloroqui inty in potential benefits	ne nasal drops and harms. Further rese	arch is needed.				
Study; publication status	Patients and interventions analyzed	Comorbidities	Additional interventions	Risk of bias and study limitations	Interventions effects vs standard of care (standard of care) and GRADE certainty of the evidence			
RCT								
<u>Thakar et al</u> ; ⁵¹ Peer reviewed; 2020	Patients with mild COVID-19. 30 assigned to	Mean age 34.9 ± 10.35, male 78.3%	NR	High for mortality and mechanical ventilation; High for symptom	Mortality: No information			





	Chloroquine nasal drops 0.03% six times a day for 10 days and 30 assigned to SOC	CIC	GB-325	resolution, infection and adverse events Notes: Non-blinded study. Concealment of allocation probably inappropriate.	Invasive mechanical ventilation: No information Symptom resolution or improvement: No information Symptomatic infection (prophylaxis studies): No information Adverse events: No information Hospitalization: No information
	Uncertai	inty in potential benefits a		arch is needed.	
Study; publication status	Patients and interventions analyzed	Comorbidities	Additional interventions	Risk of bias and study limitations	Interventions effects vs standard of care (standard of care) and GRADE certainty of the evidence
RCT					
ATENEA-Co-300 trial; ⁵² Cruz et al; preprint; 2020	Patients with mild to moderate COVID-19. 10 assigned to CIGB- 325 2.5 mg/kg/day during 5-consecutive days) and 10 assigned to standard of care	Mean age 45.3 ± 12, male 70%, hypertension 25%, diabetes 0%, cancer 5%, obesity 25%	Hydroxychloroquine 100%, lopinavir- ritonavir 100%, IFN 100%	High for mortality and invasive mechanical ventilation; high for symptom resolution, infection and adverse events Notes: Non-blinded study. Concealment of allocation probably inappropriate.	Mortality: No information Invasive mechanical ventilation: No information Symptom resolution or improvement: Very low certainty ⊕○○○ Symptomatic infection (prophylaxis studies): No information Adverse events:





					Very low certainty ⊕○○○ Hospitalization: No information
	Uncertai	Clarit inty in potential benefits	hromycin and harms. Further rese	arch is needed.	
Study; publication status	Patients and interventions analyzed	Comorbidities	Additional interventions	Risk of bias and study limitations	Interventions effects vs standard of care (standard of care) and GRADE certainty of the evidence
RCT					
Rashad et al; ³³ preprint ; 2020		Mean age 44.4 ± 18, male 29.8%	NR	High for mortality and mechanical ventilation; High for symptom resolution, infection and adverse events Notes: Non-blinded study. Concealment of allocation probably inappropriate.	Mortality: No information Invasive mechanical ventilation: No information Symptom resolution or improvement: No information Symptomatic infection (prophylaxis studies): No information Adverse events: No information Hospitalization: No information



	Cofactors (L-carnitine, N-acetylcysteine, nicotinamide, serine) Uncertainty in potential benefits and harms. Further research is needed.							
Study; publication status	Patients and interventions analyzed	Comorbidities	Additional interventions	Risk of bias and study limitations	Interventions effects vs standard of care (standard of care) and GRADE certainty of the evidence			
RCT			-	-				
COVID-19-MCS trial; ⁵³ Altay et al; preprint; 2020	Patients with mild to moderate COVID-19. 71 assigned to Cofactors (L- carnitine, N- acetylcysteine, nicotinamide, serine) and 22 assigned to standard of care	Mean age 35.6 ± 47, male 60%	Hydroxychloroquine 100%	Low for mortality and invasive mechanical ventilation; high for symptom resolution, infection and adverse events Notes: Outcome assessors not blinded. Possible reporting bias.	Mortality: No information Invasive mechanical ventilation: No information Symptom resolution or improvement: Very low certainty ⊕○○○ Symptomatic infection (prophylaxis studies): No information Adverse events: Very low certainty ⊕○○○ Hospitalization: No information			





c hicine rements, however certain reded.	ity of the evidence was low	7. Further research is
Additional interventions	Risk of bias and study limitations	Interventions effects vs standard of care (standard of care) and GRADE certainty of the evidence

Study; publication status	Patients and interventions analyzed	Comorbidities	Additional interventions	Risk of bias and study limitations	Interventions effects vs standard of care (standard of care) and GRADE certainty of the evidence
RCT					
GRECCO-19 trial; ⁵⁴ Deftereos et al; peer-reviewed; 2020	Patients with severe COVID-19 infection. 50 assigned to colchicine 1.5 mg once followed by 0.5 mg twice daily until hospital discharge or 21 days and 55 assigned to standard of care	Median age 64 ± 11, male 58.1%, hypertension 45%, diabetes 20%, chronic lung disease 4.8%, coronary heart disease 13.3%, immunosuppression 3.75%	Hydroxychloroquine 98%, lopinavir- ritonavir 31.4%, tocilizumab 3.8%, azithromycin 92%	Low for mortality and invasive mechanical ventilation; high for symptom resolution, infection and adverse events Notes: Non-blinded study which might have introduced bias to symptoms and adverse events outcomes results.	Mortality: RR 0.45 (95%Cl 0.18 to 1.12); RD -8.8% (95%Cl -13.1% to 1.9%); Low certainty ⊕⊕○○ Invasive mechanical ventilation: RR 0.48 (95%Cl 0.24 to 0.96); RD -9% (95%Cl -13.1% to - 0.7%); Moderate certainty ⊕⊕⊕○
<u>Lopes et al</u> ; ⁵⁵ preprint; 2020	Patients with moderate to severe COVID-19 infection. 19 assigned to colchicine 0.5 mg three times a day, for 5 days followed by 0.5 mg twice daily for 5 days and 19 assigned to standard of care	Median age 50.75 ± 26.2, male 40%, diabetes 31.4%, chronic lung disease 14.2%, coronary heart disease 40%	Steroids 40%, hydroxychloroquine 100%, azithromycin 100%, heparin 100%	High for mortality and invasive mechanical ventilation; high for symptom resolution, infection and adverse events Notes: Non-blinded study. Concealment of allocation probably inappropriate.	Symptom resolution or improvement: No information Symptomatic infection (prophylaxis studies): No information Adverse events: RR 0.78 (95%CI
Salehzadeh et al; ⁵⁶ preprint; 2020	Patients with moderate to critical COVID-19. 50 assigned to colchicine 1 mg a day for 6 days and 50 assigned to standard of care		Hydroxychloroquine 100%	High for mortality and invasive mechanical ventilation; high for symptom resolution, infection and adverse events Notes: Non-blinded study. Concealment of allocation probably	Adverse events: RR 0.78 (95%Cl 0.61 to 1); RD -2.2% (95%Cl -4% to 0%); High certainty ⊕⊕⊕⊕ Pulmonary embolism: RR 5.55 (95%Cl 1.23 to 25); RD 0.4% (95%Cl 0.02% to 2.2%); Low certainty ⊕⊕⊖⊖

Colchicine

needed.

Colchicine may reduce mortality and mechanical ventilation requirements, however





<u>Tardif et al</u> ; ⁵⁷ Preprint; 2020	Patients recently diagnosed mild COVID-19 and risk factors for severe disease. 2235 assigned to colchicine 1mg a day for 3 days followed by 0.5mg for a total of 27 days and 2253 assigned to SOC	46%, hypertension 36.3%, diabetes 19.9%, COPD 26.5%, CHD 5.4%, obesity	NR	inappropriate. Low for mortality and mechanical ventilation; Low for symptom resolution, infection and adverse events	Hospitalization: RR 0.8 (95%Cl 0.62 to 1.03); RD -1.5% (95%Cl -2.8% to 1.9%); Low certainty ⊕⊕⊖⊖
Convalescent plas Study; publication	Patients and interventions	duce mortality nor signifi	cent plasma cantly reduces mechanic n resolution. Additional interventions	al ventilation requirement Risk of bias and study limitations	s or improves time to Interventions effects vs standard
status	analyzed				of care and GRADE certainty of the evidence
Li et al; ⁵⁸ peer- reviewed; 2020	moderate to critical COVID-19 infection. 52 assigned to convalescent plasma 4 to 13 mL/kg of	hypertension 54.3%,	Steroids 39.2%, antivirals 89.3%, ATB 81%, IFN 20.2%, IVIG 25.4%	High for mortality and invasive mechanical ventilation; high for symptom resolution, infection and adverse events Notes: Non-blinded study. Concealment of allocation probably inappropriate.	Mortality: RR 1 (95%CI 0.93 to 1.07); RD 0% (95%CI -1.1% to 1.1%); Moderate certainty ⊕⊕⊕○ Invasive mechanical ventilation: RR 0.91 (95% CI 0.77 to 1.07); RD -1.6% (95%CI -4% to
CONCOVID trial; Gharbharan et al; ⁵⁹ preprint; 2020	Patients with moderate to critical COVID-19 infection. 43 assigned to convalescent plasma 300 ml once or twice and 43 assigned to standard of care	Median age 62 ± 18, male 72%, hypertension 26%, diabetes 24.4%, chronic lung disease 26.7%, coronary heart disease 23.2%, chronic kidney disease 8.1%, immunosuppression 12.8%, cancer 9.3%	NR	Low for mortality and invasive mechanical ventilation; High for symptom resolution, infection and adverse events Notes: Non-blinded study which might have introduced bias to	(95%CI -4% to 1.2%); Moderate certainty $\oplus \oplus \oplus \bigcirc$ Symptom resolution or improvement: RR 1.02 (95% CI 0.93 to 1.13); RD 1.2% (95%CI -4.2% to 7.9%); Moderate certainty $\oplus \oplus \oplus \bigcirc$





Avendaño-Solá et al; ⁶⁰ preprint; 2020	Patients with severe COVID-19. 38 assigned to convalescent plasma 250-300 ml once and 43 assigned to standard of care	Mean age 60.8 ± 15.5, male 54.3%, hypertension 39.5%, diabetes 20.9%, chronic lung disease 12.3%, asthma NR%, coronary heart disease 18.5%, chronic kidney disease 4.9%	Steroids 56.8%, remdesivir 4.94%, hydroxychloroquine 86.4%, lopinavir- ritonavir 41.9%, tocilizumab 28.4%, azithromycin 61.7%	symptoms and adverse events outcomes results. Low for mortality and invasive mechanical ventilation; high for symptom resolution, infection and adverse events Notes: Non-blinded study which might have introduced bias to symptoms and adverse events outcomes results.	Symptomatic infection (prophylaxis studies): No information Adverse events: RR 0.97 (95% CI 0.67 to 1.41); RD - 0.3% (95% CI -3.4% to 4.2%); Very low certainty ⊕○○○ Hospitalization: No information
PLACID trial; ⁶¹ Agarwal et al; preprint; 2020	Patients with severe COVID-19. 235 assigned to convalescent plasma 200 ml twice in 24hs and 229 assigned to standard of care	Median age 52 ± 18, male 76.3%, hypertension 37.3%, diabetes 43.1%, chronic lung disease 3.2%, coronary heart disease 6.9%, chronic kidney disease 3.7%, cerebrovascular disease 0.9%, cancer 0.2%, obesity 7.1%	Steroids 64.4%, remdesivir 4.3%, hydroxychloroquine 67.7%, lopinavir- ritonavir 14.2%, tocilizumab 9%, azithromycin 63.8%	Low for mortality and invasive mechanical ventilation; high for symptom resolution, infection and adverse events Notes: Non-blinded study which might have introduced bias to symptoms and adverse events outcomes results.	
PLASM-AR trial; ⁶² Simonovich et al; peer-reviewed; 2020	Patients with severe to critical COVID-19. 228 assigned to convalescent plasma and 105 assigned to standard of care	Mean age 62 ± 20 , male 67.6% , hypertension 47.7% , diabetes 18.3% , COPD 7.5%, asthma $4.2%$, coronary heart disease 3.3%, chronic kidney disease 4.2%	Steroids 93.3%, hydroxychloroquine 0.3%, lopinavir- ritonavir 3%, tocilizumab 4.2%	Low for mortality and mechanical ventilation; low for symptom resolution, infection and adverse events	
ILBS-COVID-02 trial; ⁶³ Bajpai et al; preprint; 2020	Patients with severe to critical COVID-19. 14 assigned to convalescent plasma 500 ml twice and 15 assigned to standard of care	Mean age 48.2 ± 9.8, male 75.9%,	Hydroxychloroquine 100%, azithromycin 100%,	Low for mortality and mechanical ventilation; high for symptom resolution, infection and adverse events Notes: Non-blinded study which might have	





	•		•	-
				introduced bias to symptoms and adverse events outcomes results.
<u>AlQahtani et al</u> ; ⁶⁴ preprint; 2020	Patients with severe to critical COVID-19. 20 assigned to convalescent plasma 200 ml twice and 20 assigned to standard of care	Mean age 51.6 ± 13.7, male 80%, hypertension 25%, diabetes 30%, COPD 7.5%, asthma %, coronary heart disease 10%, chronic kidney disease 5%	Steroids 12.5%, hydroxychloroquine 92.5%, lopinavir- ritonavir 85%, tocilizumab 30%, azithromycin 87.5%	High for mortality and mechanical ventilation; high for symptom resolution, infection and adverse events Notes: Non-blinded study. Concealment of allocation probably inappropriate.
Fundacion INFANT-Plasma trial; ⁶⁵ Libster et al; preprint; 2020	Patients with mild to moderate COVID-19. 80 assigned to convalescent plasma 250 ml and 80 assigned to standard of care	Mean age 77.1 \pm 8.6, male 47.5%, hypertension 71.2%, diabetes 22.5%, COPD 4.4%, asthma 3.8%, coronary heart disease 13.1%, chronic kidney disease 2.5%, cancer 3.8%, obesity 7.5%	NR	Low for mortality and mechanical ventilation; low for symptom resolution, infection and adverse events
<u>PICP19 trial</u> ; ⁶⁶ Ray et al; preprint; 2020	Patients with severe COVID-19. 40 assigned to convalescent plasma 200 ml and 40 assigned to standard of care	Mean age 61 ± 11.5, male 71.2%,	NR	High for mortality and mechanical ventilation; high for symptom resolution, infection and adverse events Notes: Non-blinded study. Concealment of allocation probably inappropriate.
RECOVERY- Plasma trial; ⁶⁷ Horby et al; Other; 2020	Patients with severe to critical COVID-19 infection. 5795 assigned to CP 275ml a day for two days and 5763 assigned to SOC	Median age 63.5 ± 14.7, male 64.2%, diabetes 26%, COPD 24%, CHD 22%	Steroids <1%, lopinavir-ritonavir <1%, azithromycin 10%, colchicine 14%	Low for mortality and mechanical ventilation; Some Concerns for symptom resolution, infection and adverse events Notes: Non-blinded study which might have introduced bias to symptoms and adverse events outcomes





				results.
Baklaushev et al; ⁶⁸ peer reviewed; 2020	Patients with moderate to severe COVID-19. 46 assigned to CP 640ml divided in two infusions and 20 assigned to SOC	Age 56.3 ± 11 , male 60.6%	NR	High for mortality and mechanical ventilation; high for symptom resolution, infection and adverse events Notes: Non-blinded study. Concealment of allocation probably inappropriate.
<u>O'Donnell et al</u> ; ⁶⁹ Preprint; 2021	Patients with severe to critical COVID-19 infection. 150 assigned to CP one infusion and 73 assigned to SOC	Median age 61 ± 23, male 65.9%, hypertension 33.6%, diabetes 36.8%, COPD 9%, CHD 37.7%, CKD 9.4%, obesity 48.8%	Steroids 81%, remdesivir 6%, hydroxychloroquine 6%	Some concerns for mortality and mechanical ventilation; some concerns for symptom resolution, infection and adverse events Notes: Sensitivity analysis including lost to follow-up patients significantly modified results. At the time mortality was measured the number of patients on IMV was significantly higher in the intervention arm.
Beltran Gonzalez et al; ⁷⁰ preprint; 2021	Patients with severe to critical COVID-19 infection. 130 assigned to CP 200 ml a day for 2 days and 60 assigned to IVIG	Mean age 58 ± 25, male 62.6%, hypertension 35.2%, diabetes 34.7%, COPD 4.7%, CHD 3.1%, CKD 3.1%, cerebrovascular disease 1.05%, cancer 0.53%, obesity 41.5%	Steroids 82.6%	High for mortality and mechanical ventilation; High for symptom resolution, infection and adverse events Notes: Non-blinded study. Concealment of allocation probably inappropriate.
Pouladzadeh et al; ⁷¹ peer reviewed; 2021	Patients with severe COVID-19 infection. 30 assigned to CP 500ml once or twice and 30 assigned to	Mean age 55.3 ± 13.6, male 55%, comorbidities 50%	NR	Low for mortality and mechanical ventilation; high for symptom resolution, infection and adverse events





				1	
	SOC			Notes: Non-blinded study which might have introduced bias to symptoms and adverse events outcomes results.	
SBU-COVID19 - Convalescent Plasma trial, ⁷² Bennett-Guerrero et al; peer reviewed; 2021	Patients with severe to critical COVID-19 infection. 59 assigned to CP 480ml once and 15 assigned to SOC	• •	Steroids 60.8%, remdesivir 24.3%, hydroxychloroquine 31%, tocilizumab 21.6%	Low for mortality and mechanical ventilation; low for symptom resolution, infection and adverse events	
Balcells et al; ⁷³ peer reviewed; 2020	Patients with moderate to severe COVID-19. 28 assigned to convalescent plasma at enrolment, 200 mg twice and 30 assigned to convalescent plasma when clinical deterioration was observed (43.3% received CP in this arm)	Mean age 65.8 ± 65, male 50%, hypertension 67.2%, diabetes 36.2%, chronic lung disease %, asthma 5.1%, coronary heart disease %, chronic kidney disease 8.6%, cerebrovascular disease 5.1%, immunosuppression 12%, cancer 7%, obesity 12%	Steroids 51.7%, hydroxychloroquine 12%, lopinavir- ritonavir 1.7%, tocilizumab 3.4%	Low for mortality and invasive mechanical ventilation; high for symptom resolution, infection and adverse events Notes: Non-blinded study which might have introduced bias to symptoms and adverse events outcomes results.	Mortality: Very Low certainty ⊕○○○Invasive mechanical ventilation: Very Low certainty ⊕○○○Symptom resolution or improvement: No informationSymptomatic infection (prophylaxis studies): No informationAdverse events: Very Low certainty ⊕○○○Hospitalization: No information
Non-RCT				·	
<u>Joyner et al</u> ; ⁷⁴ peer-reviewed; 2020	Patients with moderate to critical COVID-19 infection. 20000 received CP	Median age 62.3 ± 79.3, male 60.8%	NR	Low for specific transfusion related adverse events	Adverse events: Transfusion related circulatory overload 0.18%; Transfusion





					related lung injury 0.10%; Severe allergic transfusion reaction 0.10%
	Uncerta	Darunav inty in potential benefits a	ir-Cobicistat and harms. Further resea	rrch is needed.	
Study; publication status	Patients and interventions analyzed	Comorbidities	Additional interventions	Risk of bias and study limitations	Interventions effects vs standard of care and GRADE certainty of the evidence
RCT			<u>.</u>		
DC-COVID-19 trial; ⁷⁵ Chen et al; peer-reviewed; 2020	Patients with mild COVID-19 infection. 15 assigned to darunavir-Cobicistat 800mg/150 mg once a day for 5 days and 15 assigned to standard of care	Mean age 47.2 ± 2.8, male NR, diabetes 6.6%, coronary heart disease 26.6%	NR	High for mortality and invasive mechanical ventilation; high for symptom resolution, infection and adverse events Notes: Non-blinded study. Concealment of allocation probably inappropriate.	Mortality: No information Invasive mechanical ventilation: No information Symptom resolution or improvement: No information Symptomatic infection (prophylaxis studies): No information Adverse events: No information Hospitalization: No information





	Uncerta	Dut: inty in potential benefits a	asteride and harms. Further rese	arch is needed.	
Study; publication status	Patients and interventions analyzed	Comorbidities	Additional interventions	Risk of bias and study limitations	Interventions effects vs standard of care and GRADE certainty of the evidence
RCT					
AB-DRUG-SARS- 004 trial; ⁷⁶ Cadegiani et al; preprint; 2020	Patients with mild COVID-19. 64 assigned to dutasteride (dosage not reported) and 66 assigned to standard of care	Mean age 42 ± 12, male 100 %, diabetes 11%, COPD 0%, asthma 1%, coronary heart disease 1%, cancer 0%, obesity 15.4%	NR	High for mortality and mechanical ventilation; High for symptom resolution, infection and adverse events Notes: Concealment of allocation probably inappropriate.	Mortality: No information Invasive mechanical ventilation: No information Symptom resolution or improvement: Very
EAT-DUTA AndroCoV trial; ⁷⁷ Cadegiani et al; Peer reviewed; 2020	Patients with mild to moderate COVID-19. 43 assigned to Dutasteride 0.5mg a day for 30 days and 44 assigned to SOC	Mean age 41.9 ± 12.4, male 100%, hypertension 21.8%, diabetes 9.2%, COPD 0%, asthma 1.1%, CHD 1.1%, cancer 0%, obesity 10.3%	NR	High for mortality and mechanical ventilation; High for symptom resolution, infection and adverse events Notes: Significant lost to follow-up	Improvement: very Low certainty ⊕○○○ Symptomatic infection (prophylaxis studies): No information Adverse events: No information Hospitalization: Very Low certainty ⊕○○○1
	Uncerta	Electrol inty in potential benefits a	yzed saline and harms. Further rese	arch is needed.	
Study; publication status	Patients and interventions analyzed	Comorbidities	Additional interventions	Risk of bias and study limitations	Interventions effects vs standard of care and GRADE certainty of the evidence
RCT					
TX-COVID19 trial; ⁷⁸ Delgado- Enciso et al; preprint; 2020	Patients with mild to moderate COVID-19. 45 assigned to electrolyzed saline nebulizations 4 times a day for 10 days and	Mean age 47 ± 14.6, male 53.5%, hypertension 18.9%, diabetes 11.9%	Steroids 3.65%, remdesivir %, hydroxychloroquine 7.5%, ivermectin 9.4%, ATB 30.6%	High for mortality and invasive mechanical ventilation; high for symptom resolution, infection and adverse events	Mortality: Very low certainty ⊕○○○ Invasive mechanical ventilation: No

-1





	39 assigned to standard of care			Notes: Non-blinded study. Concealment of allocation probably inappropriate.	information Symptom resolution or improvement: No information Symptomatic infection (prophylaxis studies): Very low certainty ⊕○○○ Adverse events: No information Hospitalization: Very low certainty ⊕○○○
	Uncertai	Enis nty in potential benefits a	amium nd harms. Further resea	rch is needed.	
Study; publication status	Patients and interventions analyzed	Comorbidities	Additional interventions	Risk of bias and study limitations	Interventions effects vs standard of care and GRADE certainty of the evidence
RCT					
Preprint; 2020	Patients with moderate to severe COVID-19. assigned to enisamium 500mg 4 times a day for 7 days or SOC. Number of patients in each arm not reported.	NR	NR	High for mortality and mechanical ventilation; High for symptom resolution, infection and adverse events Notes: Concealment of allocation probably inappropriate.	Mortality: No information Invasive mechanical ventilation: No information Symptom resolution or improvement: Very low certainty ⊕○○○ Symptomatic infection (prophylaxis studies): No information Adverse events: No information





					Hospitalization: No information				
Famotidine Uncertainty in potential benefits and harms. Further research is needed.									
Study; publication status	Patients and interventions analyzed	Comorbidities	Additional interventions	Risk of bias and study limitations	Interventions effects vs standard of care and GRADE certainty of the evidence				
Non-RCT									
Samimagham et al; ⁸⁰ preprint; 2021	Patients with moderate to severe COVID-19 infection. 10 assigned to famotidine 160mg for up to 14 days and 10 assigned to SOC	Mean age 47.5 ± 13, male 60%,	NR	Low for mortality and mechanical ventilation; high for symptom resolution, infection and adverse events Notes: Non-blinded study which might have introduced bias to symptoms and adverse events outcomes results.	Mortality: Very low certainty ⊕○○○ Invasive mechanical ventilation: No information Symptom resolution or improvement: No information Symptomatic infection (prophylaxis studies): No information Adverse events: No information Hospitalization: No				
Faviniravir mav n	ot reduce mortality nor i		piravir	bly does not improve time t	o symptom resolution.				
			earch is needed.						
Study; publication status	Patients and interventions analyzed	Comorbidities	Additional interventions	Risk of bias and study limitations	Interventions effects vs standard of care and GRADE certainty of the evidence				
RCT									
<u>Chen et al;</u> preprint; ⁸¹ 2020	Patients with moderate to critical	Mean age not reported male 46.6%,	NR	High for mortality and invasive mechanical	Mortality: RR 1.09 (95%CI 0.72 to				



	COVID-19 infection. 116 assigned to favipiravir 1600 mg twice the first day followed by 600 mg twice daily for 7 days and 120 assigned to umifenovir 200 mg three times daily for 7 days	hypertension 27.9%, diabetes 11.4%		ventilation; high for symptom resolution, infection and adverse events Notes: Non-blinded study. Concealment of allocation probably inappropriate.	1.64); RD 1.4% (95%CI -4.5% to 10.2%); Low certainty ⊕⊕○○ Invasive mechanical ventilation: RR 1.24 (95%CI 0.72 to 2.12); RD 4.2% (95%CI -4.8% to 19.5%); Low
<u>Ivashchenko et</u> <u>al</u> ; ⁸² peer- reviewed; 2020	Patients with moderate COVID-19 infection. 20 assigned to favipiravir 1600 mg once followed by 600 mg twice a day for 12 days, 20 assigned to favipiravir and 20 assigned to standard of care	Mean age not reported	NR	High for mortality and invasive mechanical ventilation; high for symptom resolution, infection and adverse events Notes: Non-blinded study. Concealment of allocation probably inappropriate.	certainty ⊕⊕) Symptom resolution or improvement: RR 0.99 (95%Cl 0.9 to 1.09); RD -0.6% (95%Cl -6% to 5.6%); Moderate certainty ⊕⊕⊕) Symptomatic infection (prophylaxis
Lou et al; ³⁹ preprint; 2020	Patients with mild to severe COVID-19 infection. 10 assigned to baloxavir 80 mg a day on days 1, 4 and 7, 9 assigned to favipiravir and 10 assigned to standard of care	Mean age 52.5 ± 12.5, male 72.4%, hypertension 20.7%, diabetes 6.9%, coronary heart disease 13.8%,	Antivirals 100%, IFN 100%	High for mortality and invasive mechanical ventilation; high for symptom resolution, infection and adverse events Notes: Non-blinded study. Concealment of allocation probably inappropriate.	(propriyraxs studies): No information Adverse events: Very low certainty ⊕○○○ Hospitalization: Very low certainty ⊕○○○ Hospitalization: very low certainty ⊕○○○ Hospitalization: No information
Doi et al; ⁸³ peer- reviewed; 2020	Patients with mild COVID-19. 44 assigned to favipiravir (early) 1800 mg on day 1 followed by 800 mg twice daily for 10 days and 45 assigned to favipiravir (late) 1800mg on day 6 followed by 800 mg twice daily for 10 days		Steroids 2.3%, ATB 12.5%	High for mortality and invasive mechanical ventilation; high for symptom resolution, infection and adverse events Notes: Non-blinded study. Concealment of allocation probably inappropriate.	





				· · · · · · · · · · · · · · · · · · ·	
<u>Dabbous et al</u> ; ⁸⁴ preprint; 2020	Patients with mild to moderate COVID-19. 50 assigned to Favipiravir 3200 mg once followed by 1200 mg a day for 10 days and 50 assigned to hydroxychloroquine + oseltamivir 800 mg once followed by 400 mg a day for 10 days + 75 mg a day for 10 days	Mean age 36.3 ± 12, male 50%, any comorbidities 15%	NR	High for mortality and invasive mechanical ventilation; High for symptom resolution, infection and adverse events Notes: Non-blinded study. Concealment of allocation probably inappropriate.	
<u>Zhao et al</u> ; ⁸⁵ peer- reviewed; 2020	Patients with moderate to critical COVID-19 infection. 13 assigned to favipiravir 3200 mg once followed by 600 mg twice a day for 7 days, 7 assigned to TCZ 400 mg once or twice and 5 assigned to favipiravir + TCZ	Mean age 72 ± 40, male 54%, hypertension 42.3%, diabetes 11.5%, coronary heart disease 23.1%	NR	High for mortality and invasive mechanical ventilation; high for symptom resolution, infection and adverse events Notes: Non-blinded study. Concealment of allocation probably inappropriate.	
<u>Khamis et al</u> ; ⁸⁶ peer-reviewed; 2020	Patients with moderate to severe COVID-19. 44 assigned to favipiravir + inhaled interferon beta-1B 1600 mg once followed by 600 mg twice a day for 10 days + 8million UI for 5 days and 45 assigned to standard of care	Mean age 55 ± 14, male 58%, hypertension 54%, diabetes 45%, COPD 5.6%, coronary heart disease 15%, chronic kidney disease 20%	Steroids 67%, tocilizumab 35%, convalescent plasma 58%	High for mortality and invasive mechanical ventilation; high for symptom resolution, infection and adverse events Notes: Non-blinded study. Concealment of allocation probably inappropriate.	
<u>Ruzhentsova et</u> <u>al</u> : ⁸⁷ preprint; 2020	Patients with mild to moderate COVID-19. 112 assigned to favipiravir 1800 mg once followed by 800mg twice a day for 10 days and 56 assigned to standard of care	Mean age 42 ± 10.5, male 47%	NR	Low for mortality and mechanical ventilation; High for symptom resolution, infection and adverse events Notes: Non-blinded study which might have introduced bias to symptoms and adverse	



			•	
				events outcomes results.
<u>Promomed;</u> NCT04542694; Other; 2020	Patients with moderate COVID-19. 100 assigned to favipiravir 3200 mg once followed by 600 mg twice a day for 14 days and 100 assigned to standard of care	Mean age 49.68 ± 13.09, male 48.5%,	NR	High for mortality and mechanical ventilation; High for symptom resolution, infection and adverse events Notes: Non-blinded study. Concealment of allocation probably inappropriate.
<u>Udwadia et al</u> ; ⁸⁸ peer-reviewed; 2020	Patients with mild to moderate COVID-19. 72 assigned to favipiravir 3600 mg once followed by 800 mg twice a day for 14 days and 75 assigned to standard of care	Mean age 43.4 ± 11.7, male 73.5%, comorbidities 25.9%	NR	Low for mortality and mechanical ventilation; high for symptom resolution, infection and adverse events Notes: Non-blinded study which might have introduced bias to symptoms and adverse events outcomes results.
<u>Balykova et al</u> ; ⁸⁹ peer-reviewed; 2020	Patients with moderate to severe COVID-19. 100 assigned to favipiravir 3200mf once followed by 1200mg a day for 14 days and 100 assigned to SOC		NR	High for mortality and mechanical ventilation; high for symptom resolution, infection and adverse events Notes: Non-blinded study. Concealment of allocation probably inappropriate.
<u>Solaymani-</u> <u>Dodaran et al</u> ; ⁹⁰ peer-reviewed; 2021	Patients with severe to critical COVID-19 infection. 190 assigned to favipiravir 1800mg a day for 7 days and 183 assigned to Lopinavir- ritonavir	Mean age 57.6 ± 17.3, male 55%, hypertension 34.9%, diabetes 25.7%, COPD 3.5%, asthma 3.8%, CHD 10.7%, CKD 1.6%	Steroids 27.6%, remdesivir 1.1%,	Low for mortality and mechanical ventilation; Low for symptom resolution, infection and adverse events
<u>Zhao et al</u> ; ⁹¹ peer reviewed; 2021	Patients with COVID- 19 infection who were	Mean age 55.7 ± 13.6, male 45.5%,	Steroids 3.6%, remdesivir 0%,	High for mortality and mechanical ventilation;





FACCT trial; ⁹² Bosaeed et al; preprint; 2021	discharged from hospital. 36 assigned to Favipravir 3200mg once followed by 1200mg a day for 7 days and 19 assigned to SOC Patients with severe to critical COVID-19 infection. 125 assigned to favipiravir + HCQ 3600mg + 800mg once followed by 2400mg + 400mg a day for 5 days and 129 assigned to SOC	hypertension 30.9%, diabetes 14.5%, CHD 7.3%, cancer 7.3% Mean age 52 ± 13, male 59%, hypertension 40.9%, diabetes 42.1%, asthma 11.8%, CKD 2.4%	hydroxychloroquine 5.5%, lopinavir- ritonavir 16.4%, Steroids 88.6%, tocilizumab 9%	high for symptom resolution, infection and adverse events Notes: Non-blinded study. Concealment of allocation probably inappropriate. Low for mortality and mechanical ventilation; high for symptom resolution, infection and adverse events Notes: Non-blinded study which might have introduced bias to symptoms and adverse events outcomes results.	
	Uncerta	Feb inty in potential benefits a	uxostat and harms. Further rese	arch is needed.	
Study; publication status	Patients and interventions analyzed	Comorbidities	Additional interventions	Risk of bias and study limitations	Interventions effects vs standard of care and GRADE certainty of the evidence
RCT					
Davoodi et al; ⁹³ peer-reviewed; 2020	Patients with moderate to severe COVID-19 infection. 30 assigned to febuxostat 80 mg per day and 30 assigned to HCQ	Mean age 57.7 ± 8.4, male 59%, hypertension NR%, diabetes 27.8%, chronic lung disease 1.9%	NR	High for mortality and invasive mechanical ventilation; high for symptom resolution, infection and adverse events Notes: Non-blinded study. Concealment of allocation probably inappropriate.	Mortality: No information Invasive mechanical ventilation: No information Symptom resolution or improvement: No information Symptomatic infection (prophylaxis studies): No





					Adverse events: No information Hospitalization: Very low certainty ⊕○○○ Hospitalization: No information
	Uncertai	Fluve inty in potential benefits a	DXamine and harms. Further resea	rch is needed.	
Study; publication status	Patients and interventions analyzed	Comorbidities	Additional interventions	Risk of bias and study limitations	Interventions effects vs standard of care and GRADE certainty of the evidence
RCT	•		•		
Lenze et al; ⁹⁴ peer- reviewed; 2020	Patients with mild to moderate COVID-19. 80 assigned to fluvoxamine incremental dose to 100 mg three times a day for 15 days and 72 assigned to standard of care	Median age 45.5 ± 20.5, male 28.2%, hypertension 19.7%, diabetes 11%, asthma 17.1%, obesity 56.6%	NR	Low for mortality and mechanical ventilation; low for symptom resolution, infection and adverse events	Mortality: Very low certainty ⊕○○○ Invasive mechanical ventilation: Very low certainty ⊕○○○ Symptom resolution or improvement: No information Symptomatic infection (prophylaxis studies): No information Adverse events: Very low certainty ⊕○○○ Hospitalization: Very low certainty ⊕○○○ Hospitalization: No information



	Uncerta	Helium inty in potential benefits a	l (inhaled) nd harms. Further resea	nrch is needed.	
Study; publication status	Patients and interventions analyzed	Comorbidities	Additional interventions	Risk of bias and study limitations	Interventions effects vs standard of care and GRADE certainty of the evidence
RCT					
Shogenova et al; ⁹⁵ peer reviewed; 2020	Patients with severe to critical COVID-19. 38 assigned to Helium 50% to 79% mixed with oxygen and 32 assigned to SOC	Mean age 53.5 ± 16, male 51.4%	NR	High for mortality and mechanical ventilation; High for symptom resolution, infection and adverse events Notes: Non-blinded study. Concealment of allocation probably inappropriate.	Mortality: No information Invasive mechanical ventilation: No information Symptom resolution or improvement: No information Symptomatic infection (prophylaxis studies): No information Adverse events: No information Hospitalization: No information
	Uncerta	Honey + N inty in potential benefits a	Nigella sativa nd harms. Further resea	urch is needed.	
Study; publication status	Patients and interventions analyzed	Comorbidities	Additional interventions	Risk of bias and study limitations	Interventions effects vs standard of care and GRADE certainty of the evidence
RCT	• 			· · · · · · · · · · · · · · · · · · ·	
HNS-COVID-PK trial; ⁹⁶ Ashraf et al; preprint; 2021	Patients with moderate to severe COVID-19 infection. 157 assigned to honey + nigella sativa	> 60 age 52 ± , male 56.8%, hypertension 31.6%, diabetes 36.7%	Steroids 26.5%, azithromycin 73.8%, ivermectin 36.4%	Low for mortality and mechanical ventilation; low for symptom resolution, infection and adverse events	Mortality: Very low certainty ⊕○○○ Invasive mechanical ventilation: No





	1gr + 80mg/kg three times a day for 13 days and 156 assigned to SOC				information Symptom resolution or improvement: Very low certainty ⊕○○○ Symptomatic
					infection (prophylaxis studies): No information Adverse events: No information
					Hospitalization: No information
moderate certainty	oly does not reduce mort . When used prophylacti	cally in persons exposed t isk of bias and imprecision	ventilation nor significa o COVID-19 it may not s	UINE ntly improves time to sym significantly reduce the ris associated with a small in Risk of bias and	k of infection. However
publication status	interventions analyzed	comorbialities	interventions	study limitations	effects vs standard of care and GRADE certainty of the evidence
RCT					
<u>CloroCOVID19</u> <u>trial;</u> ⁹⁷ Borba et al; peer-reviewed; 2020	Patients with severe COVID-19 infection. 41 assigned to chloroquine 600 mg twice a day for 10 days and 40 assigned to chloroquine 450 mg twice on day 1 followed by 450 mg once a day for 5 days	Mean age 51.1 ± 13.9, male 75.3%, hypertension 45.5%, diabetes 25.5%, chronic lung disease NR%, asthma 7.4%, coronary heart disease 17.9%, chronic kidney disease 7.4%, alcohol use disorder 27.5%, HIV 1.8%, tuberculosis 3.6%,	Azithromycin 100%, oseltamivir 89.7%	Low for mortality and invasive mechanical ventilation; low for symptom resolution, infection and adverse events	Mortality: RR 1.07 (95%Cl 0.98 to 1.17); RD 1.1% (95%Cl -0.3% to 2.7%); Moderate certainty $\oplus \oplus \oplus \bigcirc$ Invasive mechanical ventilation: RR 1.07 (95%Cl 0.91 to 1.26); RD 1.2% (95%Cl -1.6% to 4.5%); Moderate
<u>Huang et al</u> ; ⁹⁸ peer-reviewed; 2020	Patients with moderate to severe COVID-19 infection. 10 assigned to chloroquine 500 mg	Mean age 44 ± 21, male 59.1%	NR	High for mortality and invasive mechanical ventilation; high for symptom resolution, infection and adverse	certainty ⊕⊕⊕⊖ Symptom resolution or improvement: RR 1.05 (95%Cl 0.95 to





RECOVERY - Hydroxychloroquin e trial; ⁹⁹ Horby et al; preprint; 2020	twice a day for 10 days and 12 assigned to lopinavir-Ritonavir 400/100 mg twice a day for 10 days Patients with Mild to critical COVID-19 infection. 1561 assigned to hydroxychloroquine 800 mg once followed by 400 mg twice a day for 9 days and 3155 assigned to standard of care		NR	events Notes: Non-blinded study. Concealment of allocation probably inappropriate. Low for mortality and invasive mechanical ventilation; some concerns for symptom resolution, infection and adverse events Notes: Non-blinded study which might have introduced bias to symptoms and adverse events outcomes results.	1.16); RD 3% (95%CI -3% to 9.7%); Moderate certainty $\oplus \oplus \oplus \bigcirc$ Symptomatic infection (prophylaxis studies): RR 0.97 (95%CI 0.65 to 1.45); RD -0.5% (95%CI -6.1% to 7.8%); Low certainty $\oplus \oplus \bigcirc \bigcirc$ Severe Adverse events: RR 0.9 (95%CI 0.59 to 1.37); RD -1% (95%CI -4.2% to 3.8%); Low certainty $\oplus \oplus \bigcirc \bigcirc$ Hospitalization:
BCN PEP CoV-2 trial; ¹⁰⁰ Mitja et al; preprint; 2020	Patients exposed to COVID-19. 1116 assigned to hydroxychloroquine 800 mg once followed by 400 mg x once a day for 6 days and 1198 assigned to standard of care	Mean age 48.6 ± 19, male 27%, diabetes 8.3%, chronic lung disease 4.8%, coronary heart disease 13.3%, Nervous system disease 4.1%	NR	Some concerns for mortality and invasive mechanical ventilation; some concerns for symptom resolution, infection and adverse events Notes: Non-blinded study which might have introduced bias to symptoms and adverse events outcomes results. Significant number of patients excluded from analysis.	Hospitalization: Very low certainty ⊕○○○ Hospitalization: No information
COVID-19 PEP trial; ¹⁰¹ Boulware et al; peer-reviewed; 2020	COVID-19. 414 assigned to hydroxychloroquine 800 mg once followed	Median age 40 ± 6.5, male 48.4%, hypertension 12.1%, diabetes 3.4%, asthma 7.6%, comorbidities 27.4%	NR	High for mortality and invasive mechanical ventilation; high for symptom resolution, infection and adverse events Notes: Significant loss of information that might have affected the study's results.	



			-		
Cavalcanti et al trial; ¹⁰² Cavalcanti et al; peer- reviewed; 2020	Patients with moderate to severe COVID-19 infection. 159 assigned to hydroxychloroquine 400 mg twice a day for 7 days, 172 assigned to HCQ + AZT and 173 assigned to standard of care	Mean age 50.3 \pm 14.6, male 58.3%, hypertension 38.8%, diabetes 19.1%, chronic lung disease 1.8%, asthma 16%, coronary heart disease 0.8%, chronic kidney disease 1.8%, cancer 2.9%, obesity 15.5%	Steroids 1.5%, ACE inhibitors 1.2%, ARBs 17.4%, NSAID 4.4%	Low for mortality and invasive mechanical ventilation; high for symptom resolution, infection and adverse events Notes: Non-blinded study which might have introduced bias to symptoms and adverse events outcomes results.	
Kamran SM et al trial; ¹⁰³ Kamran et al; preprint; 2020	Patients with mild COVID-19 infection. 349 assigned to hydroxychloroquine 400 mg twice a day once then 200 mg twice a day for 4 days and 151 assigned to standard of care	Mean age 36 ± 11.2, male 93.2%, diabetes 3%, comorbidities 7.6%	NR	High for symptom resolution, infection and adverse events Notes: Non-blinded study. Concealment of allocation probably inappropriate.	
COVID-19 PET trial; ¹⁰⁴ Skipper et al; peer-reviewed; 2020	Patients with mild COVID-19 infection. 212 assigned to hydroxychloroquine 1400 mg once followed by 600 mg once a day for 5 days and 211 assigned to standard of care	Median age 40 ± 9, male 44%, hypertension 11%, diabetes 4%, chronic lung disease %, asthma 11%,	NR	Low for mortality and invasive mechanical ventilation; low for symptom resolution, infection and adverse events	
BCN PEP CoV-2 trial; ¹⁰⁵ Mitja et al; preprint; 2020	Patients with mild COVID-19 infection. 136 assigned to hydroxychloroquine 800 mg once followed by 400 mg a day for 6 days and 157 assigned to standard of care	Mean age 41.6 ± 12.6, male 49%, comorbidities 53.2%	NR	High for symptom resolution, infection and adverse events Notes: Non-blinded study which might have introduced bias to symptoms and adverse events outcomes results.	
Tang et al; peer- reviewed; ¹⁰⁶ 2020	Patients with mild to moderate COVID-19 infection. 75 assigned to hydroxychloroquine		Steroids 7%, lopinavir-ritonavir 17%, umifenovir 47%, oseltamivir 11%,	Low for mortality and invasive mechanical ventilation; high for symptom resolution,	





	1200 mg daily for three days followed by 800 mg daily to complete 7 days and 75 assigned to standard of care	comorbidities 31%	entecavir 1%, ATB 39%, ribavirin 47%	infection and adverse events Notes: Non-blinded study which might have introduced bias to symptoms and adverse events outcome results.	
<u>Chen et al;</u> ¹⁰⁷ preprint; 2020	Patients with moderate COVID-19 infection. 31 assigned to hydroxychloroquine 200 mg twice a day for 5 days and 31 assigned to standard of care	Mean age 44 ± 15.3, male 46.8%,	ATB 100%, IVIG 100%, antivirals 100%	High for mortality and invasive mechanical ventilation; high for symptom resolution, infection and adverse events Notes: Non-blinded study. Concealment of allocation probably inappropriate.	
<u>Chen et al</u> ; ¹⁰⁸ preprint; 2020	Patients with moderate COVID-19 infection. 18 assigned to hydroxychloroquine 200 mg twice a day for 10 days, 18 assigned to chloroquine and 12 assigned to standard of care	Mean age 47.4 ± 14.46, male 45.8%, hypertension 16.7%, diabetes 18.7%	NR	High for mortality and invasive mechanical ventilation; high for symptom resolution, infection and adverse events Notes: Non-blinded study. Concealment of allocation probably inappropriate.	
<u>Chen et al</u> ; ¹⁰⁹ preprint; 2020	Patients with mild to severe COVID-19 infection. 21 assigned to hydroxychloroquine 400 mg twice on day one followed by 200 mg twice a day for 6 days and 12 assigned to standard of care		NR	High for mortality and invasive mechanical ventilation; high for symptom resolution, infection and adverse events Notes: Non-blinded study. Concealment of allocation probably inappropriate.	
<u>HC-nCoV trial</u> ; ¹¹⁰ Jun et al; peer- reviewed; 2020	Patients with mild to severe COVID-19 infection. 15 assigned to hydroxychloroquine	Mean age 48.6 ± 3.7, male 0.7%, hypertension 26.6%, diabetes 6.6%, chronic	Lopinavir-ritonavir 6.6%, umifenovir 73.3%, IFN 100%	High for mortality and invasive mechanical ventilation; high for symptom resolution,	





	400 mg once a day for 5 days and 15 assigned to standard of care	lung disease 3.3%		infection and adverse events Notes: Non-blinded study. Concealment of allocation probably inappropriate.	
<u>Abd-Elsalam et</u> <u>al;</u> ¹¹¹ peer- reviewed; 2020	Patients with mild to severe COVID-19 infection. 97 assigned to hydroxychloroquine 400 mg twice on day one followed by 200 mg tablets twice daily for 15 days and 97 assigned to standard of care	Mean age 40.7 ± 19.3, male 58.8%, chronic kidney disease 3.1%, obesity 61.9%, comorbidities 14.3%, liver disease 1%	NR	High for mortality and invasive mechanical ventilation; high for symptom resolution, infection and adverse events Notes: Non-blinded study. Concealment of allocation probably inappropriate.	
COVID-19 PREP trial; ¹¹² Rajasingham et al; peer-reviewed; 2020	Patients exposed to COVID-19. 989 assigned to hydroxychloroquine 400 mg twice in one day followed by 400 mg once weekly for 12 weeks or 400 mg twice weekly for 12 weeks and 494 assigned to standard of care	Median age 41 ± 15, male 49%, hypertension 14%, asthma 10%	NR	Low for infection and adverse events	
TEACH trial; ¹¹³ Ulrich et al; peer- reviewed; 2020	Patients with mild to moderate COVID-19. 67 assigned to hydroxychloroquine 800 mg on day 1 followed by 200 mg twice a day for 2 to 5 days and 61 assigned to standard of care	Mean age 66 ± 16.2, male 59.4%, hypertension 57.8%, diabetes 32%, chronic lung disease 7%, asthma 15.6%, coronary heart disease 26.6%, chronic kidney disease 7.8%, cerebrovascular disease 6.2%	Steroids 10.2%, remdesivir 0.8%, lopinavir-ritonavir 0.8%, azithromycin 23.4%, convalescent plasma 13.3%	High for mortality and invasive mechanical ventilation; high for symptom resolution, infection and adverse events Notes: Concealment of allocation probably inappropriate.	
PrEP_COVID trial; ¹¹⁴ Grau-Pujol et al; preprint; 2020	Patients exposed to COVID-19. 142 assigned to hydroxychloroquine	Median age 39 ± 20, male 26.8%, hypertension 1.8%, diabetes 0.4%, chronic	NR	Low for mortality and invasive mechanical ventilation; low for symptom resolution,	





	400 mg daily for four days followed by 400 mg weekly for 6 months and 127 assigned to standard of care	lung disease 2.6%		infection and adverse events	
PATCH trial; ¹¹⁵ Abella et al; peer- reviewed; 2020	Patients exposed to COVID-19. 64 assigned to hydroxychloroquine 600 mg a day for 8 weeks and 61 assigned to standard of care	Median age 33 ± 46, male 31%, hypertension 21%, diabetes 3%, asthma 17%	NR	Low for mortality and invasive mechanical ventilation; low for symptom resolution, infection and adverse events	
WHO SOLIDARITY trial; ¹¹⁶ Pan et al; preprint; 2020	Patients with moderate to critical COVID-19. 947 assigned to hydroxychloroquine 800 mg once followed by 200 mg twice a day for 10 days and 906 assigned to standard of care	Age < 70 years 61%, male 62%, diabetes 25%, COPD 6%, asthma 5%, coronary heart disease 21%, chronic kidney disease %	Steroids 15.1%, convalescent plasma 0.5%, Anti IL6 2.1%	Low for mortality and invasive mechanical ventilation; some concerns for symptom resolution, infection and adverse events Notes: Non-blinded study which might have introduced bias to symptoms and adverse events outcomes results.	
Davoodi et al; ⁹³ peer-reviewed; 2020	Patients with moderate to severe COVID-19 infection. 30 assigned to Febuxostat 80 mg per day and 30 assigned to hydroxychloroquine	1.9%	NR	High for mortality and invasive mechanical ventilation; high for symptom resolution, infection and adverse events Notes: Non-blinded study. Concealment of allocation probably inappropriate.	
COVID-19 PEP (University of Washington) trial; Barnabas et al; ¹¹⁷ Abstract; 2020	Patients exposed to COVID-19. 381 assigned to hydroxychloroquine 400mg for three days followed by 200 mg for 11 days and 400	Median age 39 ± 24, male 40%	NR	Low for symptom resolution, infection and adverse events	





			1	
	assigned to standard of care			
PETAL trial; ¹¹⁸ Self et al; peer- reviewed; 2020	Patients with moderate to severe COVID-19. 242 assigned to hydroxychloroquine 800 mg on day 1 followed for 200 mg twice a day for 5 days and 237 assigned to standard of care	Median age 58.5 ± 24.5, male 56%, hypertension 52.8%, diabetes 34.6%, COPD 8.1%, asthma %, coronary heart disease %, chronic kidney disease 8.8%,	Steroids 18.4%, remdesivir 21.7%, azithromycin 19%	Low for mortality and mechanical ventilation; low for symptom resolution, infection and adverse events
HAHPS trial; ¹¹⁹ Brown et al; peer- reviewed; 2020	Patients with moderate to critical COVID-19. 42 assigned to hydroxychloroquine 800 mg once followed by 200 mg twice a day for 5 days and 43 assigned to azithromycin	Median age 55 ± 23, male 61%, diabetes 26%, coronary heart disease 11%, chronic kidney disease 9%, cerebrovascular disease 8%, cancer 2%	Steroids 15%, remdesivir 11%, lopinavir-ritonavir 1%, tocilizumab 24%, convalescent plasma 24%	High for mortality and mechanical ventilation; high for symptom resolution, infection and adverse events Notes: Non-blinded study. Co-interventions were not balanced between study arms
HYCOVID trial; ¹²⁰ Dubee et al; peer reviewed; 2020	Patients with mild to moderate COVID-19. 124 assigned to hydroxychloroquine 800 mg once followed by 400 mg a day for 8 days and 123 assigned to standard of care	Median age 77 ± 28, male 48.4%, hypertension 53.4%, diabetes 17.3%, COPD 11.2%, cerebrovascular disease 17.3%, obesity 27.7%	Steroids 9.6%, lopinavir-ritonavir 1.2%, azithromycin 8.4%	Low for mortality and mechanical ventilation; low for symptom resolution, infection and adverse events
Q-PROTECT trial; ¹²¹ Omrani et al; peer-reviewed; 2020	Patients with mild COVID-19. 152 assigned to hydroxychloroquine 600 mg daily for 7 days and 152 assigned to hydroxychloroquine + azithromycin	Mean age 41 ± 16, male 98.4%,	NR	Low for mortality and mechanical ventilation; low for symptom resolution, infection and adverse events
<u>Dabbous et al</u> ; ¹²² peer reviewed; 2020	Patients with mild to moderate COVID-19. 44 assigned to favipiravir 3200mg	Mean age 35.5 ± 16.8, male 48.9%, comorbidities 18.4%	NR	High for mortality and mechanical ventilation; high for symptom resolution, infection and



	once followed by 600 mg twice a day for 10 days and 48 assigned to CQ			adverse events Notes: Non-blinded study. Concealment of allocation probably inappropriate.	
HYDRA trial; ¹²³ Hernandez- Cardenas et al; Preprint; 2020	Patients with severe to critical COVID-19. 106 assigned to HCQ 400mg a day for 10 days and 108 assigned to SOC	Mean age 49.6 ± 12, male 75%, hypertension 16%, diabetes 47%, CHD 11%, CKD 0%, obesity 66%	Steroids 52.4%, lopinavir-ritonavir 30.4%, tocilizumab 2.5%, azithromycin 24.5%	Low for mortality and mechanical ventilation; low for symptom resolution, infection and adverse events	
<u>COVID-19 Early</u> <u>Treatment trial</u> ; ¹²⁴ Johnston et al; peer-reviewed; 2020	• • •	Median age 37 ± , male 43.3%, hypertension 20.9%, diabetes 11.6%, COPD 9.3%, asthma 1.6%, immunosuppressive therapy 0.8%, obesity 76%	NR	Low for mortality and mechanical ventilation; low for symptom resolution, infection and adverse events	
Purwati et al; ¹²⁵ peer reviewed; 2020	Patients with mild to moderate COVID-19. 128 assigned to Lopinavir-Ritonavir 500/100 a day, 123 assigned to HCQ 200mg a day and 119 to SOC	Median age 36.5 ± NR, male 95.3%,	NR	High for mortality and mechanical ventilation; high for symptom resolution, infection and adverse events Notes: Non-blinded study. Concealment of allocation probably inappropriate.	
<u>Beltran et al</u> ; ¹²⁶ Preprint; 2020	Patients with moderate to severe COVID-19. 33 assigned to HCQ 800mg once followed by 400mg a day for 5 days and 37 assigned to SOC	Mean age 54 ± 23.5, male 46.8%, hypertension 19.1%, diabetes 9.6%, COPD 1%, CHD 7.4%, cerebrovascular disease 5.3%	Steroids 9.6%, Iopinavir-ritonavir 44.7%	High for mortality and mechanical ventilation; high for symptom resolution, infection and adverse events Notes: Non-blinded study. Concealment of allocation probably inappropriate.	





	1	1	1		
<u>PATCH 1 trial</u> ; ¹²⁷ Amaravadi et al; Preprint; 2020	Patients with mild COVID-19 infection. 17 assigned to HCQ 400mg a day and 17 assigned to SOC	Median age 53 ± 37, male 26%, hypertension 18%, diabetes 9%, , asthma 12%,	NR	Low for mortality and mechanical ventilation; high for symptom resolution, infection and adverse events Notes: Non-blinded study which might have introduced bias to symptoms and adverse events outcomes results.	
Bermejo Galan et al; ¹²⁸ peer reviewed; 2021	Patients with severe to critical COVID-19 infection. 53 assigned to Ivermectin 42mg and 115 assigned to HCQ or CQ	Mean age 53.4 ± 15.6, male 58.2%, hypertension 43.4%, diabetes 28.1%, COPD 5.3%, CKD 2.5%, cancer 3%, obesity 37.5%	Steroids 98%	Low for mortality and mechanical ventilation; low for symptom resolution, infection and adverse events	
<u>Seet et al</u> ; ¹²⁹ peer reviewed; 2021	Patients exposed to COVID-19 infection. 432 assigned to HCQ 400mg once followed by 200mg a day for 42 days and 619 assigned to SOC (vitamin C)	Mean age 33 , male 100%, hypertension 1%, diabetes 0.3%	NR	Low for mortality and mechanical ventilation; high for symptom resolution, infection and adverse events Notes: Non-blinded study which might have introduced bias to symptoms and adverse events outcomes results.	
TOGETHER trial; ¹³⁰ Reis et al; peer reviewed; 2021	Patients with mild to moderate COVID-19 infection. 214 assigned to HCQ 800mg once followed by 400mg a day for 9 days and 227 assigned to SOC	Mean age 53 ± 76, male 45%, hypertension 49.3%, diabetes 19.4%, COPD 2.5%, asthma 8.6%, CHD 3.9%, CKD 0.7%, cancer 1.2%, obesity 34.2%	NR	Low for mortality and mechanical ventilation; low for symptom resolution, infection and adverse events	
CLOROTRIAL trial; ¹³¹ Réa-Neto et al; peer reviewed; 2021	Patients with severe to critical COVID-19 infection. 53 assigned to HCQ 800mg once followed by 400mg a day for 5 days and 52	Median age 53 ± , male 66.7%, hypertension 38.1%, diabetes 25.7%, COPD 8.6%, immunosuppresive therapy 5.7%	Steroids 72.4%, azithromycin 89.5%	High for mortality and mechanical ventilation; high for symptom resolution, infection and adverse events	





	assigned to SOC			Notes: Non-blinded study. Concealment of allocation probably inappropriate.	
	Uncertai	Hyperba inty in potential benefits a	aric oxygen and harms. Further resea	ırch is needed.	
Study; publication status	Patients and interventions analyzed	Comorbidities	Additional interventions	Risk of bias and study limitations	Interventions effects vs standard of care and GRADE certainty of the evidence
RCT					
Hadanny et al; ¹³² preprint; 2021	Patients with severe to critical COVID-19 infection. 20 assigned to hyperbaric Oxygen two sesions a day for 4 days and 9 assigned to SOC	Median age 65.4 ± 7.8, male 60%, hypertension 72%, diabetes 60%, COPD %, asthma 8%, CHD 24%, cancer 4%, obesity 8%	Steroids 92%, tocilizumab 24%, convalescent plasma 80%	High for mortality and mechanical ventilation; High for symptom resolution, infection and adverse events Notes: Blinding and concealment probably inapropriate	Mortality: Very low certainty ⊕○○○Invasive mechanical ventilation: Very low certainty ⊕○○○Symptom resolution or improvement: Very low certainty ⊕○○○Symptomatic infection (prophylaxis studies): No informationAdverse events: No informationHospitalization: No information





	Uncerta	Icatiba inty in potential benefits a	nt / iC1e/K and harms. Further rese	arch is needed.	
Study; publication status	Patients and interventions analyzed	Comorbidities	Additional interventions	Risk of bias and study limitations	Interventions effects vs standard of care and GRADE certainty of the evidence
RCT					
Mansour et al; ¹³³ preprint; 2020	Patients with moderate to severe COVID-19 infection. 10 assigned to icatibant 30 mg every 8 hours for 4 days, and 10 assigned to iC1e/K	Mean age 51.6 ± 11.5, male 53.3%, hypertension 50%, diabetes 46.7%,%, asthma 3.3%, obesity 43.3%	NR	Low for mortality and invasive mechanical ventilation; high for symptom resolution, infection and adverse events Notes: Non-blinded study which might have introduced bias to symptoms and adverse events outcomes results.	Mortality: Very low certainty ⊕) Invasive mechanical ventilation: No information Symptom resolution or improvement: No information Symptomatic infection (prophylaxis studies): No information Adverse events: No information Hospitalization: No information
	Uncerta	I inty in potential benefits a	FX-1 and harms. Further rese	arch is needed.	
Study; publication status	Patients and interventions analyzed	Comorbidities	Additional interventions	Risk of bias and study limitations	Interventions effects vs standard of care and GRADE certainty of the evidence
RCT					
<u>Vlaar et al;</u> ¹³⁴ peer- reviewed; 2020	Patients with severe COVID-19 infection. 15 assigned to IFX-1 800 mg IV with a maximum of seven	Mean age 60 ± 9, male 73%, hypertension 30%, diabetes 27%, obesity 20%	NR	High for mortality and invasive mechanical ventilation; high for symptom resolution, infection and adverse	Mortality: Very low certainty ⊕○○○ Invasive mechanical ventilation: No





	doses and 15 assigned to standard of care			events Notes: Non-blinded study. Concealment of allocation probably inappropriate.	information Symptom resolution or improvement: No information Symptomatic infection (prophylaxis studies): No information Adverse events: Very low certainty ⊕○○○ Hospitalization: No information
INM00		(polyclonal frag		e antibodies) se events. Further researcl	ı is needed.
Study; publication status	Patients and interventions analyzed	Comorbidities	Additional interventions	Risk of bias and study limitations	Interventions effects vs standard of care and GRADE certainty of the evidence
RCT					
Lopardo et al; ¹³⁵ peer reviewed; 2020	Patients with moderate to severe COVID-19. 118 assigned to INM005 4mg/kg in two doses on days 1 and 3 and 123 assigned to SOC	Mean age 53.8 ± 12.5, male 65.1%, comorbidities 80%	Steroids 57.2%	Low for mortality and mechanical ventilation; low for symptom resolution, infection and adverse events Notes: Symptom resolution was reported as a composite outcome with hospital discharge. In the original protocol the outcome was not a composite.	Mortality: Very low certainty ⊕○○○ Invasive mechanical ventilation: Very low certainty ⊕○○○ Symptom resolution or improvement: RR 1.06 (95%CI 0.96 to 1.66); RD 3.6% (95%CI -2.4% to 10.3%); Low certainty ⊕⊕○○ Symptomatic infection (prophylaxis studies): No information



		erferon alpha-2b			Adverse events: RR 0.66 (95%Cl 0.37 to 1.18); RD - 3.5% (95%Cl -6.4% to 1.8%); Low certainty ⊕⊕⊖⊖ Hospitalization: No information
Study; publication status	Patients and interventions analyzed	Comorbidities	Additional interventions	Risk of bias and study limitations	Interventions effects vs standard of care and GRADE certainty of the evidence
RCT			<u> </u>	•	
ESPERANZA trial; ¹³⁶ Esquivel- Moynelo et al; preprint; 2020	Patients with mild to moderate COVID-19 infection. 30 assigned to interferon alpha-2b plus interferon gamma twice a week for two weeks (standard care) and 33 assigned to interferon alpha-2b three times a week (IM)	Median age 38 ± 63, male 54%, hypertension 22.2%, diabetes 4.7%, asthma 6.3%, coronary heart disease 6.3%, any comorbidities 50.8%	Hydroxychloroquine 100%, lopinavir- ritonavir 100%, antibiotics 100%	High for mortality and invasive mechanical ventilation; high for symptom resolution, infection and adverse events Notes: Non-blinded study. Concealment of allocation probably inappropriate.	Mortality: No information Invasive mechanical ventilation: No information Symptom resolution or improvement: No information Symptomatic infection (prophylaxis studies): No information Adverse events: No information Hospitalization: No information





IFN beta-1a probab	Interferon beta-1a IFN beta-1a probably does not reduce mortality nor invasive mechanical ventilation requirements. Inhaled interferon beta-1a may improve time to symptom resolution.							
Study; publication status	Patients and interventions analyzed	Comorbidities	Additional interventions	Risk of bias and study limitations	Interventions effects vs standard of care and GRADE certainty of the evidence			
RCT								
Davoudi-Monfared <u>et al</u> ; ¹³⁷ preprint; 2020	Patients with severe COVID-19 infection. 42 assigned to interferon beta-1a 44 µg subcutaneous, three times a week and 39 assigned to standard of care	Mean age 57.7 \pm 15, male 54.3%, hypertension 38.3%, diabetes 27.2%, chronic lung disease 1.2%, asthma 1.2%, coronary heart disease 28.4%, chronic kidney disease 3.7%, cancer 11.1%	Steroids 53%, hydroxychloroquine 97.5%, azithromycin 14.8%, ATB 81%, immunoglobulin 30.8%	High for mortality and invasive mechanical ventilation; high for symptom resolution, infection and adverse events Notes: Non-blinded study. Concealment of allocation probably inappropriate.	Mortality: RR 1.04 (95%Cl 0.88 to 1.23); RD 0.6% (95%Cl -1.9% to 3.7%); Moderate certainty ⊕⊕⊕○ Invasive mechanical ventilation: RR 0.98 (95%Cl 0.83 to 1.16); RD -0.3% (95%Cl -2.9% to			
WHO SOLIDARITY; ¹¹⁶ Pan et al; preprint; 2020	Patients with moderate to critical COVID-19. 2050 assigned to Interferon beta-1a three doses over six days of 44µg and 2050 assigned to standard of care	age < 70 years 61% , male 62%, hypertension %, diabetes 25%, COPD 6%, asthma 5%, coronary heart disease 21%,	Steroids 15.1%, convalescent plasma 0.5%, Anti IL6 2.1%	Low for mortality and invasive mechanical ventilation; some concerns for symptom resolution, infection and adverse events Notes: Non-blinded study which might have introduced bias to symptoms and adverse events outcomes results.				
COVIFERON trial; ¹³⁸ Darazam et al; Preprint; 2020	Patients with severe to critical COVID-19 infection. 20 assigned to interferon beta-1a 44 micrograms on days 1, 3 and 6, 20 assigned to interferon beta-1b 0.25mg on days 1, 3 and 6 and 20 assigned to SOC	Mean age 69 ± 27, male 51.7%, hypertension 33.3%, diabetes 23.3%, CHD 16.3%, CKD 8.3%, cancer 1.7%,	Hydroxychloroquine 100%, lopinavir- ritonavir 100%	Low for mortality and mechanical ventilation; high for symptom resolution, infection and adverse events Notes: Non-blinded study which might have introduced bias to symptoms and adverse events outcomes	information Adverse events: No information Hospitalization: No information			



Darazam et al; ¹³⁹ Preprint; 2020	Patients with severe to critical COVID-19. 85 assigned to interferon beta-1a 88 micrograms on days 1, 3 and 6 and 83 assigned to interferon beta-1a 44 micrograms on days 1, 3 and 6	Mean age 59.8 ± 16.5, male 61.9%, hypertension 37.3%, diabetes 26.8%, COPD 1.2%, asthma 1.8%, CHD 18.7%, CKD 8.3%, cerebrovascular disease 5.4%, cancer 0.6%	Steroids 1.1%, lopinavir-ritonavir 100%	results. Low for mortality and mechanical ventilation; High for symptom resolution, infection and adverse events Notes: Non-blinded study which might have introduced bias to symptoms and adverse events outcomes results.	
Monk P et al; ¹⁴⁰ et al; peer-reviewed ; 2020	assigned to Interferon beta-1a nebulized once a day for 15	male 59.2%,	NR	Low for mortality and mechanical ventilation; low for symptom resolution, infection and adverse events	Mortality: Very low certainty \oplus Invasive mechanical ventilation: Very low certainty \oplus Symptom resolution or improvement: HR 2.19 (95%CI 1.03 to 4.69); RD 26.4% (95%CI 1.1% to 38.1%); Low certainty $\oplus \oplus$ Symptomatic infection (prophylaxis studies): No informationAdverse events: Very low certainty \oplus Hospitalization: No information





	Interferon beta-1b Uncertainty in potential benefits and harms. Further research is needed.							
Study; publication status	Patients and interventions analyzed	Comorbidities	Additional interventions	Risk of bias and study limitations	Interventions effects vs standard of care and GRADE certainty of the evidence			
RCT				•				
Rahmani et al; ¹⁴¹ peer-reviewed; 2020	Patients with severe COVID-19. 33 assigned to Interferon beta-1b 250 mcg subcutaneously every other day for two consecutive weeks and 33 assigned to standard of care	Median age 60 ± 10.5, male 59%, hypertension 40.9%, diabetes 31.8%, chronic lung disease 4.5%, asthma NR%, coronary heart disease 30.3%, chronic kidney disease NR%, cerebrovascular disease NR%, immunosuppression NR%, cancer 3%, obesity NR%	Steroids 21.2%, ATB 51.5%, antivirals 100%	High for mortality and invasive mechanical ventilation; high for symptom resolution, infection and adverse events Notes: Non-blinded study. Concealment of allocation probably inappropriate.	Mortality: Very low certainty ⊕) Invasive mechanical ventilation: Very low certainty ⊕) Symptom resolution or improvement: Very low certainty ⊕) Symptomatic			
COVIFERON trial; ¹³⁸ Darazam et al; Preprint; 2020	Patients with severe to critical COVID-19 infection. 20 assigned to interferon beta-1a 44 micrograms on days 1, 3 and 6, 20 assigned to interferon beta-1b 0.25mg on days 1, 3 and 6 and 20 assigned to SOC	Mean age 69 ± 27, male 51.7%, hypertension 33.3%, diabetes 23.3%, CHD 16.3%, CKD 8.3%, cancer 1.7%,	Hydroxychloroquine 100%, lopinavir- ritonavir 100%	Low for mortality and mechanical ventilation; high for symptom resolution, infection and adverse events Notes: Non-blinded study which might have introduced bias to symptoms and adverse events outcomes results.	infection (prophylaxis studies): No information Adverse events: No information Hospitalization: No information			





	Interferon gamma Uncertainty in potential benefits and harms. Further research is needed.							
Study; publication status	Patients and interventions analyzed	Comorbidities	Additional interventions	Risk of bias and study limitations	Interventions effects vs standard of care and GRADE certainty of the evidence			
RCT								
Myasnikov et al; ¹⁴² Peer reviewed; 2021	Patients with moderate COVID-19 infection. 18 assigned to Interferon Gamma 500000 IU a day for 5 days and 18 assigned to SOC	Mean age 63 ± 12, male 44%	NR	High for mortality and mechanical ventilation; High for symptom resolution, infection and adverse events Notes: Non-blinded study. Concealment of allocation probably inappropriate.	Mortality: No information Invasive mechanical ventilation: No information Symptom resolution or improvement: No information Symptomatic infection (prophylaxis studies): No information Adverse events: No information Hospitalization: No information			
	Uncerta	Interferon k inty in potential benefits a	appa plus TFF2 and harms. Further reser					
Study; publication status	Patients and interventions analyzed	Comorbidities	Additional interventions	Risk of bias and study limitations	Interventions effects vs standard of care and GRADE certainty of the evidence			
RCT								
<u>Fu et al</u> ; ¹⁴³ peer- reviewed; 2020	Patients with moderate COVID-19. 40 assigned to interferon kappa plus TFF2 5 mg/2 mg	Mean age 35.2 ± 11.2, male 63.7%, hypertension 5%, diabetes 3.7%	NR	High for mortality and invasive mechanical ventilation; high for symptom resolution, infection and adverse	Mortality: Very low certainty ⊕○○○ Invasive mechanical ventilation: No			





	once a day for six days and 40 assigned to standard of care			events Notes: Non-blinded study. Concealment of allocation probably inappropriate.	information Symptom resolution or improvement: No information Symptomatic infection (prophylaxis studies): No information Adverse events: Very low certainty ⊕○○○ Hospitalization: No information
	Uncertai	Iota-Ca inty in potential benefits a	rrageenan Ind harms. Further resea	rch is needed.	
Study; publication status	Patients and interventions analyzed	Comorbidities	Additional interventions	Risk of bias and study limitations	Interventions effects vs standard of care and GRADE certainty of the evidence
RCT					
IVERCAR-TUC trial; ¹⁴⁴ Chahla et al; Preprint; 2020	Patients exposed to COVID-19. 117 assigned to ivermectin +lota- Carrageenan 12mg a week + 6 sprays a day for 4 weeks and 117 assigned to SOC	Median age 38 ± 12.5, male 42.7%, hypertension 9%, diabetes, 7.3%, CKD 2.1%, obesity 11.9%	NR	High for mortality and mechanical ventilation; high for symptom resolution, infection and adverse events Notes: Non-blinded study. Concealment of allocation probably inappropriate.	Mortality: Very low certainty ⊕) Invasive mechanical ventilation: No information Symptom resolution or improvement: No information
CARR-COV-02 trial; ¹⁴⁵ Figueroa et al; preprint; 2021	Patients exposed to COVID-19 infection. 196 assigned to lota- Carrageenan 1 puff four times a day for 21 days and 198 assigned to SOC	Mean age 38.6 ± 9.6, male 24.8%, hypertension 4.8%, diabetes 0.2%, COPD 3.3%, cancer 0%, obesity 5%	NR	Low for mortality and mechanical ventilation; High for symptom resolution, infection and adverse events Notes: Non-blinded study which might have introduced bias to	Symptomatic infection (prophylaxis studies): Very low certainty \oplus \bigcirc \bigcirc Adverse events: Very low certainty \oplus \bigcirc \bigcirc





				symptoms and adverse events outcomes results.	Hospitalization: Very low certainty ⊕○○○					
	Itolizumab Uncertainty in potential benefits and harms. Further research is needed.									
Study; publication status	Patients and interventions analyzed	Comorbidities	Additional interventions	Risk of bias and study limitations	Interventions effects vs standard of care and GRADE certainty of the evidence					
RCT										
ITOLI-C19-02-I-00 trial; ¹⁴⁶ Kumar et al; preprint; 2020	Patients with severe COVID-19. 20 assigned to itolizumab 1.6 mg/kg once followed by 0.8 mg/kg weekly and 10 assigned to standard of care	Mean age 49 ± 13, male 86.6%, hypertension 20%,	Nr	High for mortality and mechanical ventilation; high for symptom resolution, infection and adverse events Notes: Non-blinded study. Concealment of allocation probably inappropriate.	Mortality: Very low certainty ⊕○○○ Invasive mechanical ventilation: Very low certainty ⊕○○○ Symptom resolution or improvement: No information Symptomatic infection (prophylaxis studies): No information Adverse events: Very low certainty ⊕○○○ Hospitalization: No information					





Ivermectin may	Ivermectin Ivermectin may not reduce mortality and probably does not improve time to symptom resolution. It is uncertain if it affects mechanical ventilation requirements, symptomatic infection as prophylaxis or severe adverse events.						
Study; publication status	Patients and interventions analyzed	Comorbidities	Additional interventions	Risk of bias and study limitations	Interventions effects vs standard of care and GRADE certainty of the evidence		
RCT							
Zagazig University trial; ¹⁴⁷ Shouman et al; Other; 2020	Patients exposed to COVID-19. 203 assigned to ivermectin 15 to 24 mg and 101 assigned to standard of care	Mean age 38.72 ± 15.94, male 51.3%, hypertension 10.2%, diabetes 8.1%, CKD 1%, asthma 2.7%	NR	High for mortality and invasive mechanical ventilation; high for symptom resolution, infection and adverse events Notes: Non-blinded study. Concealment of allocation probably inappropriate.	Mortality: RR 0.94 (95%Cl 0.51 to 1.73); RD -0.96% (95%Cl -7.8% to 11.7%); Low certainty ⊕⊕⊖⊖ Invasive mechanical ventilation: RR 0.89 (95%Cl 0.38 to 2.07); RD -1.9% (95%Cl -10.7% to		
<u>Chowdhury et al</u> ; ¹⁴⁸ preprint; 2020	Patients with mild to moderate COVID-19. 60 assigned to ivermectin plus doxycycline 200 µgm/kg single dose + 100 mg BID for 10days and 56 assigned to hydroxychloroquine plus azithromycin	Mean age 33.9 ± 14.1, male 72.4%	NR	High for mortality and invasive mechanical ventilation; high for symptom resolution, infection and adverse events Notes: Non-blinded study. Concealment of allocation probably inappropriate.	18.5%); Very low certainty ⊕○○○ Symptom resolution or improvement: RR 1 (95%CI 0.9 to 1.11); RD 0% (95%CI -6% to 6.6%); Moderate certainty ⊕⊕⊕○ Symptomatic infection (prophylaxis		
Podder et al; ¹⁴⁹ peer-reviewed; 2020	Patients with mild to moderate COVID-19. 32 assigned to ivermectin 200 µgm/kg once and 30 assigned to standard of care	Mean age 39.16 ± 12.07, male 71%	NR	High for mortality and invasive mechanical ventilation; high for symptom resolution, infection and adverse events Notes: Non-blinded study. Concealment of allocation probably inappropriate.	studies):RR 0.14 (95%Cl 0.09 to 0.21); RD -15% (95%Cl -13.7% to - 15.8%); Very low certainty ⊕○○ Adverse events: RR 1.04 (95%Cl 0.32 to 3.38); RD 0.4% (95%Cl -6.9% to 24.2%); Very low		



Hashim HA et a (Alkarkh Health Directorate- Baghdad) trial; ¹⁵⁰ Hashim et al; preprint; 2020	Patients with mild to critical COVID-19. 70 assigned to Ivermectin plus doxycycline 200 µgm/kg two or three doses + 100 mg twice a day for 5 to 10 days and 70 assigned to standard of care	Mean age 48.7 ± 8.6, male %	Steroids 100%, azithromycin 100%,	High for mortality and mechanical ventilation; high for symptom resolution, infection and adverse events Notes: Non-blinded study. Concealment of allocation probably inappropriate.	certainty $\bigoplus \bigcirc \bigcirc$ Hospitalization: RR 0.66 (95%CI 0.69 to 2.30); RD 2.5% (95%CI -6% to 9.6%); Very low certainty $\bigoplus \bigcirc \bigcirc$
<u>Mahmud et al;</u> NCT04523831; Other; 2020	Patients with mild to moderate COVID-19. 183 assigned to Ivermectin plus doxycycline 12 mg once + 100 mg twice a day for 5 days and 180 assigned to standard of care	Mean age 39.6 ± 13.2, male 58.8%,	NR	High for mortality and mechanical ventilation; high for symptom resolution, infection and adverse events Notes: Concealment of allocation probably inappropriate.	
Elgazzar et al (mild); ¹⁵¹ preprint; 2020	Patients with mild to moderate COVID-19. 100 assigned to ivermectin 400 µgm/kg once for 4 days and 100 assigned to hydroxychloroquine	Mean age 55.2 ± 19.8, male 69.5%, hypertension 11.5%, diabetes 14.5%, COPD %, asthma 5.5%, coronary heart disease 4%, chronic kidney disease %	NR	High for mortality and mechanical ventilation; high for symptom resolution, infection and adverse events Notes: Non-blinded study. Concealment of allocation probably inappropriate.	
Elgazzar et al (severe); ¹⁵¹ preprint; 2020	Patients with severe COVID-19. 100 assigned to ivermectin 400 µgm/kg once for 4 days and 100 assigned to hydroxychloroquine	Mean age 58.9 ± 19.5, male 71%, hypertension 16%, diabetes 20%, COPD %, asthma 13%, coronary heart disease 7.5%	NR	High for mortality and mechanical ventilation; high for symptom resolution, infection and adverse events Notes: Non-blinded study. Concealment of allocation probably inappropriate.	
Elgazzar et al (prophylaxis); ¹⁵¹ preprint; 2020	Patients exposed to COVID-19. 100 assigned to ivermectin 400 µgm/kg twice (second dose after one week)	NR	NR	High for mortality and mechanical ventilation; high for symptom resolution, infection and adverse events	







	and 100 assigned to standard of care			Notes: Non-blinded study. Concealment of allocation probably inappropriate.	
Krolewiecki et al; ¹⁵² preprint; 2020	Patients with moderate to severe COVID-19. 20 assigned to ivermectin 0.6 mg/kg for 5 days and 12 assigned to standard of care	Mean age 40.2 ± 12, male 55.5%, hypertension 13.3%, diabetes 15.5%, COPD 11.1%	NR	Low for mortality and mechanical ventilation; high for symptom resolution, infection and adverse events Notes: Non-blinded study which might have introduced bias to symptoms and adverse events outcomes results.	
<u>Niaee et al</u> ; ¹⁵³ preprint; 2020	Patients with mild to severe COVID-19. 120 assigned to Ivermectin 200-800 microg/kg and 60 assigned to standard of care	Median age 67 ± 22, male 50%	NR	Some concerns for mortality and mechanical ventilation; Some concerns for symptom resolution, infection and adverse events Notes: Concealment of allocation possibly inappropriate.	
Ahmed et al; ¹⁵⁴ peer-reviewed; 2020	Patients with mild COVID-19. 55 assigned to ivermectin 12 mg a day for 5 days +/- doxycycline and 23 assigned to standard of care	Mean age 42 , male 46%,	NR	High for mortality and mechanical ventilation; high for symptom resolution, infection and adverse events Notes: Concealment of allocation probably inappropriate.	
SAINT trial; ¹⁵⁵ Chaccour et al; Peer reviewed; 2020	Patients Mild (early within 3 days of onset) COVID-19. 12 assigned to ivermectin 400 microg/kg and 12 assigned to SOC	Median age 26 ± 36, male 50%,	NR	Low for mortality and mechanical ventilation; low for symptom resolution, infection and adverse events	





<u>Cachar et al</u> ; ¹⁵⁶ peer-reviewed; 2020	Patients with mild COVID-19. 25 assigned to ivermectin 36mg once and 25 assigned to SOC	Mean age 40.6 ± 17, male 62%, hypertension 26%, diabetes 40%, obesity 12%	NR	High for mortality and mechanical ventilation; High for symptom resolution, infection and adverse events Notes: Non-blinded study. Concealment of allocation probably inappropriate.	
<u>Babalola et al</u> ; ¹⁵⁷ Preprint; 2020	Patients with mild to severe COVID-19. 42 assigned to ivermectin 12 to 24mg a week for 2 weeks and 20 assigned to lopinavir- ritonavir	Mean age 44.1 ± 14.7, male 69.4%, hypertension 14.5%, diabetes 3.2%,	Steroids 3.2%	High for mortality and mechanical ventilation; High for symptom resolution, infection and adverse events Notes: Concealment of allocation and blinding probably inappropriate.	
<u>Kirti et al</u> ; ¹⁵⁸ Preprint; 2020	Patients with mild to moderate COVID-19. 55 assigned to ivermectin 24mg divided in two doses and 57 assigned to SOC	Mean age 52.5 ± 14.7 , male 72.3% , hypertension 34.8% , diabetes 35.7% , COPD 0.9%, asthma $0.9%$, CHD 8.9% , CKD 2.7% , cerebrovascular disease 0% , cancer 5.4%, obesity $%$	6.3%, convalescent	Low for mortality and mechanical ventilation; low for symptom resolution, infection and adverse events	
IVERCAR-TUC trial; ¹⁴⁴ Chahla et al; Preprint; 2020	Patients exposed to COVID-19. 117 assigned to ivermectin + iota- carrageenan 12mg a week + 6 sprays a day for 4 weeks and 117 assigned to SOC	Median age 38 ± 12.5, male 42.7%, hypertension 9%, diabetes, 7.3%, CKD 2.1%, obesity 11.9%	NR	High for mortality and mechanical ventilation; high for symptom resolution, infection and adverse events Notes: Non-blinded study. Concealment of allocation probably inappropriate.	
<u>Mohan et al</u> ; ¹⁵⁹ Unpublished; 2020	Patients with mild to moderate COVID-19 assigned to Ivermectin 0.2-0.4 mg/kg once or SOC	NR	NR	High for mortality and mechanical ventilation; High for symptom resolution, infection and adverse events Notes: Non-blinded	





				-	
				study. Concealment of allocation probably inappropriate. RoB assessment from secondary sources as publication not available.	
<u>Rezai et al</u> ; ¹⁵⁹ Unpublished; 2020	Patients with moderate to severe COVID-19 assigned to Ivermectin 0.2 mg/kg once or SOC	NR	NR	Low for mortality and mechanical ventilation; low for symptom resolution, infection and adverse events	
				Notes: RoB assessment from secondary sources as publication not available.	
<u>Spoorthi et al</u> ; ¹⁵⁹ Unpublished; 2020	Patients with mild to moderate COVID-19 assigned to Ivermectin 0.2 mg/kg once or SOC	NR	NR	High for mortality and mechanical ventilation; high for symptom resolution, infection and adverse events	
				Notes: Non-blinded study. Concealment of allocation probably inappropriate. RoB assessment from secondary sources as publication not available.	
<u>Raad et al</u> ; ¹⁵⁹ Unpublished; 2020	Patients with mild COVID-19. 100 assigned to Ivermectin 0.2 mg/kg once and assigned to	NR	NR	High for mortality and mechanical ventilation; high for symptom resolution, infection and adverse events	
	SOC			Notes: Concealment of allocation probably inappropriate. RoB assessment from secondary sources as publication not available.	



	1				
<u>Bukhari et al</u> ; ¹⁶⁰ Preprint; 2020	Patients with mild to moderate COVID-19. 45 assigned to Ivermectin 12 mg once and 41 assigned to SOC	NR	NR	High for mortality and mechanical ventilation; high for symptom resolution, infection and adverse events Notes: Non-blinded study. Concealment of allocation probably inappropriate.	
<u>Okumus et al</u> ; ¹⁶¹ Preprint; 2021	Patients with severe COVID-19. 30 assigned to Ivermectin 0.2 mg/kg for 5 days and 30 assigned to SOC	Mean age 62 ± 12, male 66%, hypertension 21.6%, diabetes 45%, COPD 1.6%, CHD 1.6%, cancer 1.6%	NR	High for mortality and mechanical ventilation; high for symptom resolution, infection and adverse events Notes: Non-blinded study. Concealment of allocation probably inappropriate.	
<u>Beltran et al</u> ; ¹²⁶ Preprint; 2021	Patients with moderate to severe COVID-19. 36 assigned to Ivermectin 12-18 mg once and 37 assigned to SOC	Mean age 54 ± 23.5, male 46.8%, hypertension 19.1%, diabetes 9.6%, COPD 1%, CHD 7.4%, cerebrovascular disease 5.3%	Steroids 9.6%, Iopinavir-ritonavir 44.7%	High for mortality and mechanical ventilation; High for symptom resolution, infection and adverse events Notes: Non-blinded study. Concealment of allocation probably inappropriate.	
Lopez-Medina et al; ¹⁶² Peer reviewed; 2021	Patients with mild to moderate COVID-19 infection. 200 assigned to Ivermectin 300 µg/kg a day for 5 days and 198 assigned to SOC	Median age 37 ± 19, male 42%, hypertension 13.4%, diabetes 5.5%, COPD 3%, CHD 1.7%, cancer %, obesity 18.9%	Steroids 4.5%	Low for mortality and mechanical ventilation; Low for symptom resolution, infection and adverse events	
Bermejo Galan et al; ¹²⁸ peer reviewed; 2021	Patients with severe to critical COVID-19 infection. 53 assigned to Ivermectin 42mg and 115 assigned to HCQ or CQ	Mean age 53.4 ± 15.6, male 58.2%, hypertension 43.4%, diabetes 28.1%, COPD 5.3%, CKD 2.5%, cancer 3%, obesity 37.5%	Steroids 98%	Low for mortality and mechanical ventilation; Low for symptom resolution, infection and adverse events	





Pott-Junior et al; ¹⁶³ Peer reviewed; 2021	Patients with moderate to critical COVID-19 infection. 27 assigned to Ivermectin 100 to 400 mcg/kg and 4 assigned to SOC	Mean age 49.4 ± 14.6, male 45.2%	Steroids 32.3%,	Low for mortality and mechanical ventilation; High for symptom resolution, infection and adverse events Notes: Non-blinded study which might have introduced bias to symptoms and adverse events outcomes results.	
<u>Kishoria et al</u> ; ¹⁶⁴ other; 2021	Patients with moderate to severe COVID-19 infection. 19 assigned to ivermectin 12mg and 16 assigned to SOC	Mean age 38 ± , male 66%	Hydroxychloroquine 100%	Low for mortality and mechanical ventilation; High for symptom resolution, infection and adverse events Notes: Non-blinded study which might have introduced bias to symptoms and adverse events outcomes results.	
<u>Seet et al</u> ; ¹²⁹ peer reviewed; 2021	Patients exposed to COVID-19 infection. 617 assigned to ivermectin 12gr once and 619 assigned to SOC (vitamin C)	Mean age 33 , male 100%, hypertension 1%, diabetes 0.3%	NR	Low for mortality and mechanical ventilation; High for symptom resolution, infection and adverse events Notes: Non-blinded study which might have introduced bias to symptoms and adverse events outcomes results.	





Intravenous immunoglobulin (IVIG) Uncertainty in potential benefits and harms. Further research is needed.						
Study; publication status	Patients and interventions analyzed	Comorbidities	Additional interventions	Risk of bias and study limitations	Interventions effects vs standard of care and GRADE certainty of the evidence	
RCT						
<u>Sakoulas et al</u> ; ¹⁶⁵ preprint; 2020	Patients with severe COVID-19 infection. 16 assigned to IVIG 0.5 g/kg/day for 3 days and 17 assigned to standard of care	Mean age 54 ± NR, male 60.6%, hypertension 33.3%, diabetes 36.3%, chronic lung disease 12%, coronary heart disease 3%, chronic kidney disease 3%, immunosuppression 3%	Steroids 78.7%, remdesivir 51.5%, convalescent plasma 15.2%	High for mortality and invasive mechanical ventilation; high for symptom resolution, infection and adverse events Notes: Non-blinded study. Concealment of allocation probably inappropriate.	Mortality: Very low certainty ⊕○○○ Invasive mechanical ventilation: Very low certainty ⊕○○○ Symptom resolution or improvement: No information	
<u>Gharebaghi et</u> <u>al</u> ; ¹⁶⁶ preprint; 2020	Patients with severe to critical COVID-19. 30 assigned to IVIG 5 gr a day for 3 days and 29 assigned to standard of care	Mean age 56 ± 16, male 69.5%, hypertension 22%, diabetes 27.1%, chronic lung disease 3.3%,	NR	Some concerns for mortality and invasive mechanical ventilation; some concerns for symptom resolution, infection and adverse events Notes: Concealment of allocation probably inappropriate.	Symptomatic infection (prophylaxis studies): No information Adverse events: Very Low certainty ⊕○○○ Hospitalization: No information	
<u>Tabarsi et al</u> ; ¹⁶⁷ peer-reviewed; 2020	Patients with severe COVID-19. 52 assigned to IVIG 400 mg/Kg daily for three doses and 32 assigned to standard of care	Mean age 53 ± 13, male 77.4%, hypertension 20.2%, diabetes 21.4%, COPD 1.2%, asthma %, coronary heart disease %, chronic kidney disease 4.7%, cancer 1.2%,	NR	High for mortality and mechanical ventilation; high for symptom resolution, infection and adverse events Notes: Non-blinded study. Concealment of allocation probably inappropriate.		
<u>Raman et al</u> ; ¹⁶⁸ Peer reviewed; 2020	Patients with moderate to severe COVID-19. 50	Mean age 48.7 ± 12, male 33%, hypertension 31%,	NR	High for mortality and mechanical ventilation; High for symptom		

PAHO Pan American Health Organization Americas



101

	assigned to IVIG 0.4/gr/kg for 5 days and 50 assigned to SOC	obesity 16%		resolution, infection and adverse events Notes: Non-blinded study. Concealment of allocation probably inappropriate.	
	Uncerta	KB109 (microb inty in potential benefits a	biome modificate and harms. Further resea		
Study; publication status	Patients and interventions analyzed	Comorbidities	Additional interventions	Risk of bias and study limitations	Interventions effects vs standard of care and GRADE certainty of the evidence
RCT		•			
Haran et al; ¹⁶⁹ preprint; 2021	Patients with mild to moderate COVID-19 infection. 169 assigned to KB109 9- 36gr twice a day for 14 days and 172 assigned to SOC	Median age 36 ± 56, male 40.8%, hypertension 18%, diabetes 2.5%, COPD 8.8%, cerebrovascular disease 2.3%, cancer 0.8%, obesity 3.7%	NR	Low for mortality and mechanical ventilation; High for symptom resolution, infection and adverse events Notes: Non-blinded study which might have introduced bias to symptoms and adverse events outcomes results.	Mortality: Very low certainty ⊕○○○Invasive mechanical ventilation: No informationSymptom resolution or improvement: Very low certainty ⊕○○○Symptomatic infection (prophylaxis studies): No informationAdverse events: Very Low certainty ⊕○○○Hospitalization: No information





	Lactococcus lactis (intranasal) Uncertainty in potential benefits and harms. Further research is needed.						
Study; publication status	Patients and interventions analyzed	Comorbidities	Additional interventions	Risk of bias and study limitations	Interventions effects vs standard of care and GRADE certainty of the evidence		
RCT	•						
PROBCO trial; ¹⁷⁰ Endam et al; preprint; 2021	Patients with mild recently diagnosed COVID-19 infection. 12 assigned to Lactococcus lactis (intranasal) two nasal irrigations a day and 11 assigned to SOC	Mean age 30.4 ± 9.1, male 30%	NR	High for mortality and mechanical ventilation; high for symptom resolution, infection and adverse events Notes: Non-blinded study. Concealment of allocation probably inappropriate.	Mortality: No information Invasive mechanical ventilation: No information Symptom resolution or improvement:Very low certainty ⊕○○○ Symptomatic infection (prophylaxis studies): No information Adverse events: Very Low certainty ⊕○○○ Hospitalization: No information		
	Uncerta	Leflu inty in potential benefits a	Inomide and harms. Further reso	earch is needed.			
Study; publication status	Patients and interventions analyzed	Comorbidities	Additional interventions	Risk of bias and study limitations	Interventions effects vs standard of care and GRADE certainty of the evidence		
RCT							
<u>Hu et al</u> ; ¹⁷¹ peer- reviewed; 2020	Patients with mild to critical COVID-19 infection. 5 assigned	Mean age 52.5 ± 11.5, male 30%, hypertension 60%,	Umifenovir 100%	High for mortality and invasive mechanical ventilation; high for	Mortality: No information		



	to Leflunomide 50mg every 12hs (three doses) followed by 20 mg a day for 10 days and 5 assigned to standard of care	chronic lung disease 10%		symptom resolution, infection and adverse events Notes: Non-blinded study. Concealment of allocation probably inappropriate.	Invasive mechanical ventilation: No information Symptom resolution or improvement: No information
Wang et al; ¹⁷² peer-reviewed; 2020	Patients with moderate to severe COVID-19. 24 assigned to Leflunomide 100 mg on the first day followed by 20 mg a day for 8 days and 24 assigned to standard of care	Median age 55.7 ± 21.5, male 50%, hypertension 27.2%, diabetes 4.5%, chronic lung disease 4.5%, coronary heart disease 2.3%, cancer 2.3%	Steroids 34.1%, hydroxychloroquine 56.8%, lopinavir- ritonavir 11.4%, umifenovir 75%, IVIG 20.4%, ATB 63.6%, IFN 100%	High for mortality and invasive mechanical ventilation; high for symptom resolution, infection and adverse events Notes: Non-blinded study. Concealment of allocation probably inappropriate.	Symptomatic infection (prophylaxis studies): No information Adverse events: No information Hospitalization: No information
	Uncerta	Lenz inty in potential benefits a	vilumab nd harms. Further resea	rch is needed.	
Study; publication status	Patients and interventions analyzed	Comorbidities	Additional interventions	Risk of bias and study limitations	Interventions effects vs standard of care and GRADE certainty of the evidence
RCT	•				
LIVE-AIR trial; ¹⁷³ Temesgen et al; preprint; 2021	Patients with severe COVID-19 infection. 236 assigned to lenzilumab 1800mg once and 243 assigned to SOC	Mean age 60.5 ± 13.9, male 64.7%, diabetes 53.4%, COPD 7.3%, asthma 10.6%, CHD 13.6%, CKD 14%,	Steroids 93.7%, remdesivir 72.4%,	Low for mortality and mechanical ventilation; low for symptom resolution, infection and adverse events	Mortality: RR 0.7 (95%Cl 0.42 to 1.15); RD -4.8% (95%Cl -9.3% to 2.4%); Low certainty ⊕⊕⊕⊖
					Invasive
					mechanical ventilation: RR 0.71 (95%CI 0.48 to 1.04); RD -5% (95%CI -9% to 0.7%); Low certainty ⊕⊕⊕⊖





	Uncerta	Lev: inty in potential benefits a	amisole and harms. Further resea	nrch is needed.	information Symptomatic infection (prophylaxis studies): No information Adverse events: RR 0.82 (95%CI 0.62 to 1.07); RD - 1.8% (95%CI -3.9% to 0.7%); Low certainty ⊕⊕⊕○ Hospitalization: No information
Study; publication status	Patients and interventions analyzed	Comorbidities	Additional interventions	Risk of bias and study limitations	Interventions effects vs standard of care and GRADE certainty of the evidence
RCT					
Roostaei et al; ¹⁷⁴ Preprint; 2020	Patients with mild to moderate COVID-19. 25 assigned to levamisole 150mg a day for 3 days and 25 assigned to SOC	Mean age 36.6 ± 13.7, male 60%,	Hydroxychloroquine 100%,	High for mortality and mechanical ventilation; High for symptom resolution, infection and adverse events Notes: Concealment of allocation probably inappropriate.	Mortality: No information Invasive mechanical ventilation: No information Symptom resolution or improvement: Mortality: Very low certainty ⊕○○○ Symptomatic infection (prophylaxis studies): No information Adverse events: No information Hospitalization: Very low certainty





			oomuoin		⊕○○○ Hospitalization: No information
	Uncertai	inty in potential benefits a	comycin and harms. Further resea	arch is needed.	
Study; publication status	Patients and interventions analyzed	Comorbidities	Additional interventions	Risk of bias and study limitations	Interventions effects vs standard of care and GRADE certainty of the evidence
RCT					
<u>Guvenmez et al</u> ; ³⁰ peer-reviewed; 2020	Patients with moderate COVID-19 infection. 12 assigned to lincomycin 600 mg twice a day for 5 days and 12 assigned to azithromycin 500 mg on first day followed by 250 mg a day for 5 days	Mean age 58.7 ± 16, male 70.8%,	NR	High for mortality and invasive mechanical ventilation; high for symptom resolution, infection and adverse events Notes: Non-blinded study. Concealment of allocation probably inappropriate.	Mortality: No information Invasive mechanical ventilation: No information Symptom resolution or improvement: No information Symptomatic infection (prophylaxis studies): No information Adverse events: No information Hospitalization: No information



Lopinavir-Ritonavir Lopinavir-ritonavir probably does not reduce mortality with moderate certainty. Lopinavir-ritonavir may not be associated with a significant increase in severe adverse events. However, the certainty is low because of risk of bias and imprecision.								
Study; publication status	Patients and interventions analyzed	Comorbidities	Additional interventions	Risk of bias and study limitations	Interventions effects vs standard of care and GRADE certainty of the evidence			
RCT	•			·				
LOTUS China trial; ¹⁷⁵ Cao et al; peer-reviewed; 2020	Patients with severe to critical COVID-19 infection. 99 assigned to Lopinavir-Ritonavir 400/100 mg daily for 14 days and 100 assigned to standard of care	Median age 58 ± 9.5, male 60.3%, Diabetes 11.6%, disease 6.5%, cancer 3%	Steroids 33.7%, remdesivir NR%, IFN 11.1%, ATB 95%	Low for mortality and invasive mechanical ventilation; High for symptom resolution, infection and adverse events Notes: Non-blinded study which might have introduced bias to symptoms and adverse events outcomes results.	Mortality: RR 1.02 (95%Cl 0.92 to 1.22); RD 0.3% (95%Cl -1.3% to 1.9%); Moderate certainty ⊕⊕⊕ \bigcirc Invasive mechanical ventilation: RR 1.07 (95%Cl 0.98 to 1.17); RD 1.2% (95%Cl -0.3% to 2.9%); High certainty ⊕⊕⊕⊕			
ELACOI trial; ¹⁷⁶ Li et al; peer- reviewed; 2020	Patients with moderate to severe COVID-19 infection. 34 assigned to Lopinavir-Ritonavir 200/50 mg twice daily for 7-14 days, 35 assigned to Umifenovir and 17 assigned to standard of care	Mean age 49.4 ± 14.7, male 41.7%	Steroids 12.5%, intravenous immunoglobulin 6.3%	Low for mortality and invasive mechanical ventilation; High for symptom resolution, infection and adverse events Notes: Non-blinded study which might have introduced bias to symptoms and adverse events outcomes results.	Symptom resolution or improvement: RR 1.03 (95%Cl 0.92 to 1.15); RD 1.8% (95%Cl -4.8% to 9%); Moderate certainty ⊕⊕⊕○ Symptomatic infection (prophylaxis studies): No information			
RECOVERY - Lopinavir-ritonavir trial; ¹⁷⁷ Horby et al; other; 2020	Patients with mild to critical COVID-19 infection. 1616 assigned to lopinavir- ritonavir 400/100 mg twice a day for 10 days and 3424 assigned to standard of care	Mean age 66.2 ± 15.9, male 60.5%, diabetes 27.5%, chronic lung disease 23.5%, coronary heart disease 26%	NR	Low for mortality and invasive mechanical ventilation; some concerns for symptom resolution, infection and adverse events Notes: Non-blinded study which might have	Severe Adverse events: RR 0.6 (95%Cl 0.37 to 0.98); RD -4.1% (95%Cl -6.5% to - 0.2%); Low certainty $\oplus \oplus \bigcirc \bigcirc$ Hospitalization: Very low certainty $\oplus \bigcirc \bigcirc \bigcirc$			



		1			
				introduced bias to symptoms and adverse events outcomes results.	
<u>Huang et al;</u> peer- reviewed; ⁹⁸ 2020	Patients with moderate to severe COVID-19 infection. 10 assigned to CQ 500 mg twice a day for 10 days and 12 assigned to lopinavir- ritonavir 400/100 mg twice a day for 10 days	Mean age 44 ± 21, male 59.1%	NR	High for mortality and invasive mechanical ventilation; high for symptom resolution, infection and adverse events Notes: Non-blinded study. Concealment of allocation probably inappropriate.	
<u>Zheng et al;</u> preprint; ¹⁷⁸ 2020	Patients with moderate to severe COVID-19 infection. 30 assigned to novaferon 40 microg twice a day (inh), 30 assigned to novaferon plus lopinavir-Ritonavir 40 microg twice a day (inh) + 400/100 mg a day and 29 assigned to lopinavir-Ritonavir	Median age 44.5 ± NR, male 47.1%	NR	High for mortality and invasive mechanical ventilation; High for symptom resolution, infection and adverse events Notes: Non-blinded study. Concealment of allocation probably inappropriate.	
<u>Chen et al;</u> preprint; ¹⁷⁹ 2020	Patients with mild to moderate COVID-19 infection. 33 assigned to ribavirin 2gr IV loading dose followed by orally 400-600 mg every 8 hours for 14 days, 36 assigned to lopinavir-ritonavir and 32 assigned to Ribavirin plus Lopinavir-Ritonavir	Mean age 42.5 ± 11.5, male 45.5%	NR	High for mortality and invasive mechanical ventilation; high for symptom resolution, infection and adverse events Notes: Non-blinded study. Concealment of allocation probably inappropriate.	
<u>WHO</u> <u>SOLIDARITY -</u> <u>trial</u> ; ¹¹⁶ Pan et al; preprint; 2020	Patients with moderate to critical COVID-19. 1399 assigned to lopinavir- ritonavir 200/50 mg	Age 61% < 70 years, male 62%, diabetes 25%, COPD 6%, asthma 5%, coronary heart disease 21%	Steroids 15.1%, convalescent plasma 0.5%, Anti IL6 2.1%	Low for mortality and invasive mechanical ventilation; some concerns for symptom resolution, infection and	







	twice a day for 14 days and 1372 assigned to standard of care			adverse events Notes: Non-blinded study which might have introduced bias to symptoms and adverse events outcomes results.	
<u>Sali et al</u> ; ¹⁸⁰ Peer reviewed; 2020	Patients with moderate to severe COVID-19. 22 assigned to Sofosbuvir 400mg a day and 32 assigned to Lopinavir-Ritonavir 400/100mg every 12 hours	Mean age 56.5 ± 14, male 53.7%, diabetes 33%,	NR	High for mortality and mechanical ventilation; High for symptom resolution, infection and adverse events Notes: Non-blinded study. Concealment of allocation probably inappropriate.	
Purwati et al; ¹⁸¹ Peer reviewed; 2020	Patients with mild to moderate COVID-19. 128 assigned to Lopinavir-Ritonavir 500/100 a day, 123 assigned to HCQ 200mg a day and 119 to SOC	Median age 36.5 ± NR, male 95.3%,	NR	High for mortality and mechanical ventilation; High for symptom resolution, infection and adverse events Notes: Non-blinded study. Concealment of allocation probably inappropriate.	
Kasgari et al; ¹⁸² peer-reviewed; 2020	Patients with moderate COVID-19 infection. 24 assigned to sofosbuvir/daclatasvir 400/60 mg twice daily and 24 assigned to hydroxychloroquine plus lopinavir-ritonavir	diabetes 37.5%, chronic lung disease 2%	NR	High for mortality and invasive mechanical ventilation; high for symptom resolution, infection and adverse events Notes: Non-blinded study. Concealment of allocation probably inappropriate.	
Yadollahzadeh et <u>al</u> ; ¹⁸³ Preprint; 2021	Patients with mild to moderate COVID-19 infection. 58 assigned to sofosbuvir/daclatasvir 400/60mg a day for	Mean age 57.4 ± 15, male 44.6%, hypertension 25%, diabetes 21.4%, COPD 3.6%, CHD 15.2%, CKD 6.2%,	Hydroxychloroquine 100%	High for mortality and mechanical ventilation; High for symptom resolution, infection and adverse events	





TOGETHER trial; ¹³⁰ Reis et al; peer reviewed; 2021	Ritonavir	immunosuppression 3.6%, cancer 10.7% Mean age 53 ± 76, male 45%, hypertension 49.3%, diabetes 19.4%, COPD 2.5%, asthma 8.6%, CHD 3.9%, CKD 0.7%, cancer 1.2%, obesity 34.2%	NR	Notes: Non-blinded study. Concealment of allocation probably inappropriate. Low for mortality and mechanical ventilation; low for symptom resolution, infection and adverse events	
	Uncertai	Mavri inty in potential benefits a	limumab nd harms. Further resea	rch is needed.	
Study; publication status	Patients and interventions analyzed	Comorbidities	Additional interventions	Risk of bias and study limitations	Interventions effects vs standard of care and GRADE certainty of the evidence
RCT					
MASH-COVID trial; ¹⁸⁴ Cremer et al; Peer reviewed; 2021	Patients with severe to critical COVID-19 infection. 21 assigned to mavrilimumab 6 mg/kg once and 19 assigned to SOC	Mean age 56.7 ± 23.8, male 65%, hypertension 55%, diabetes 43%, COPD 8%, CKD 8%, cerebrovascular disease 3%	NR	Low for mortality and mechanical ventilation; Low for symptom resolution, infection and adverse events	Mortality: Very low certainty ⊕○○○ Invasive mechanical ventilation: Very low certainty ⊕○○○ Symptom resolution or improvement: Very low certainty ⊕○○○ Symptomatic infection (prophylaxis studies): No information Adverse events: Very low certainty ⊕○○○





					Hospitalization: No information
	Uncerta	Me inty in potential benefits a	latonin and harms. Further rese	earch is needed.	
Study; publication status	Patients and interventions analyzed	Comorbidities	Additional interventions	Risk of bias and study limitations	Interventions effects vs standard of care and GRADE certainty of the evidence
RCT		•			
Farnoosh et al; ¹⁸⁵ Preprint; 2020	Patients with mild to moderate COVID-19. 24 assigned to melatonin 9mg a day for 14 days and 20 assigned to SOC	Mean age 51.85 ± 14.25, male 59.1%, hypertension 25%, diabetes 22.7%, CHD 6.8%, cancer 6.8%,	NR	High for mortality and mechanical ventilation; High for symptom resolution, infection and adverse events Notes: Concealment of allocation probably inappropriate. Significant loss to follow-up.	Mortality: Very low certainty ⊕○○○ Invasive mechanical ventilation: No information Symptom resolution or improvement: Very low certainty ⊕○○○ Symptomatic infection (prophylaxis studies): No information Adverse events: No information Hospitalization: No information
		Iesenchymal ster			
Study;	Patients and	Comorbidities	Additional	Risk of bias and	Interventions
publication status	interventions analyzed	Comorbidities	interventions	study limitations	effects vs standard of care and GRADE certainty of the evidence
RCT					
<u>Shu et al</u> ; ¹⁸⁶ peer- reviewed; 2020	Patients with severe COVID-19 infection.	Median age 61 ± 10, male 58.5%,	Steroids 100%, antibiotics 87.8%,	High for mortality and invasive mechanical	Mortality: Very low certainty ⊕○○○



<u>Shi et al</u> ; ¹⁸⁷ preprint; 2020	12 assigned to mesenchymal stem cell 2 × 10^6 cells/kg one infusion and 29 assigned to standard of care Patients with severe COVID-19. 65 assigned to mesenchymal stem cell three infusions with 4.0×107 cells each and 35 assigned to standard of care	hypertension 22%, diabetes 19.5% Mean age 60.3 ± 8.4, male 56%, hypertension 27%, diabetes 17%, COPD 2%	antivirals 100% Steroids 22%	ventilation; high for symptom resolution, infection and adverse events Notes: Non-blinded study. Concealment of allocation probably inappropriate. Low for mortality and mechanical ventilation	Invasive mechanical ventilation: No information Symptom resolution or improvement: Very low certainty ⊕○○○ Symptomatic infection (prophylaxis studies): No information Adverse events: No information
<u>Lanzoni et al</u> ; ¹⁸⁸ preprint; 2020	Patients with severe to critical COVID-19. 12 assigned to mesenchymal stem cell 100±20 x106 UC- MSC twice and 12 assigned to standard of care	Mean age 58.7 ± 17.5, male 54.1%, hypertension 66.7%, diabetes 45.8%, coronary heart disease 12.5%, , cancer 4.2%, obesity 66.6%	Steroids 90.4%, remdesivir 66.7%, hydroxychloroquine 12.5%, tocilizumab 20.8%, convalescent plasma 29.1%	High for mortality and mechanical ventilation; high for symptom resolution, infection and adverse events Notes: Concealment of allocation probably inappropriate.	Hospitalization: No information
	Uncerta	Metis inty in potential benefits a	soprinol and harms. Further resea	nrch is needed.	
Study; publication status	Patients and interventions analyzed	Comorbidities	Additional interventions	Risk of bias and study limitations	Interventions effects vs standard of care and GRADE certainty of the evidence
RCT					
Borges et al; ¹⁸⁹ peer reviewed; 2020	Patients with mild to moderate COVID-19. 30 assigned to metisoprinol 1500 mg/kg/day for 14 days and 30 assigned to SOC	Mean age 33.2 ± 16, male 53.3%, COPD 10%, CKD 16.6%, cancer 3.3%,	NR	High for mortality and mechanical ventilation; High for symptom resolution, infection and adverse events Notes: Non-blinded study. Concealment of allocation probably	Mortality: No information Invasive mechanical ventilation: No information Symptom resolution or





	Uncerta	Moln inty in potential benefits a	upiravir nd harms. Further resea	inappropriate.	improvement: No information Symptomatic infection (prophylaxis studies): No information Adverse events: No information Hospitalization: No information
Study; publication status	Patients and interventions analyzed	Comorbidities	Additional interventions	Risk of bias and study limitations	Interventions effects vs standard of care and GRADE certainty of the evidence
RCT					
Painter et al; ¹⁹⁰ Preprint; 2020		Mean age 39.6 ± 39, male 82.8%,	NR	Low for adverse events	Mortality: No information Invasive mechanical ventilation: No information Symptom resolution or improvement: No information Symptomatic infection (prophylaxis studies): No information Adverse events: Very low certainty ⊕○○○ Hospitalization: No information



	Mouthwash Uncertainty in potential benefits and harms. Further research is needed.							
Study; publication status	Patients and interventions analyzed	Comorbidities	Additional interventions	Risk of bias and study limitations	Interventions effects vs standard of care and GRADE certainty of the evidence			
RCT								
<u>Mukhtar et al</u> ; ¹⁹¹ preprint ; 2020	Patients with mild to critical COVID-19. 46 assigned to mouthwash with hydrogen peroxide 2% and chlorhexidine gluconate mixed solution three times a day and 46 assigned to standard of care	Mean age 49, male 78.2%, hypertension 37%, diabetes 41.3%, coronary heart disease 6.5%, chronic kidney disease 12%, c obesity 31.5%	Steroids 53.2%, remdesivir 26%, hydroxychloroquine 21.7%, lopinavir- ritonavir 54.3%, azithromycin 57.6%, convalescent plasma 13%	High for mortality and mechanical ventilation; high for symptom resolution, infection and adverse events Notes: Non-blinded study. Concealment of allocation probably inappropriate.	Mortality: Very low certainty ⊕○○○ Invasive mechanical ventilation: Very low certainty ⊕○○○ Symptom resolution or			
GARGLES trial; ¹⁹² Mohamed et al; preprint; 2020	Patients with COVID- 19. 10 assigned to mouthwash with povidone iodine or essential oils 3 times a day and 10 assigned to mouthwash with water or no mouthwash	Median age 28.9 ± nr, male 80%	NR	High for mortality and mechanical ventilation; high for symptom resolution, infection and adverse events Notes: Non-blinded study. Concealment of allocation probably inappropriate.	improvement: Very low certainty ⊕○○○ Symptomatic infection (prophylaxis studies): No information Adverse events: No information			
KILLER trial; ¹⁹³ Guenezan et al; peer reviewed; 2020	Patients with mild COVID-19. 12 assigned to Mouthwash with 25ml of 1% povidone iodine and 12 assigned to SOC	Mean age 45 ± 23, male 33%, hypertension 12.5%, diabetes 4%,	NR	High for mortality and mechanical ventilation; High for symptom resolution, infection and adverse events Notes: Non-blinded study. Concealment of allocation probably inappropriate.				
<u>Elzein et al</u> ; ¹⁹⁴ preprint; 2021	Patients with mild to severe COVID-19 infection. 52 assigned to mouthwash with povidone or	Mean age 45.3 ± 16.7, male 40.9%	NR	High for mortality and mechanical ventilation; High for symptom resolution, infection and adverse events				

PAHO Pan American Health Organization Americas

<u>Santos et al</u> ; ¹⁹⁵ preprint; 2021	chlorhexidine and 9 assigned to SOC Patients with mild to moderate COVID-19 infection. 20 assigned to Mouthwash with anionic iron tetracarboxyphthalocy anine derivative 5 times a day and 21	Mean age 53.7 ± 44.5, male 63%	NR	Notes: Non-blinded study. Concealment of allocation probably inappropriate. Low for mortality and mechanical ventilation; Low for symptom resolution, infection and adverse events	
BBCovid trial; ¹⁹⁶ Carrouel et al; preprint; 2021	assigned to SOC Patients with mild COVID-19 infection. 76 assigned to Mouthwash with ß- cyclodextrin-citrox three times a day and 78 assigned to SOC	Mean age 43.8 ± 15.5, male 45.7%,	NR	Low for mortality and mechanical ventilation; Low for symptom resolution, infection and adverse events	
<u>Huang et al</u> ; ¹⁹⁷ peer reviewed; 2021	Patients with moderate to critical COVID-19 infection. 66 assigned to mouthwash chlorhexidine 0.12% 15ml twice a day for 4 days and 55 assigned to SOC	Median age 62 ± 66, male 58%	Steroids 100%, remdesivir 100%,	High for mortality and mechanical ventilation; High for symptom resolution, infection and adverse events Notes: Non-blinded study. Concealment of allocation probably inappropriate.	
	Uncertai	N-acet inty in potential benefits a	ylcysteine and harms. Further resea	urch is needed.	
Study; publication status	Patients and interventions analyzed	Comorbidities	Additional interventions	Risk of bias and study limitations	Interventions effects vs standard of care and GRADE certainty of the evidence
RCT					
<u>de Alencar et al</u> ; ¹⁹⁸ peer-reviewed; 2020	Patients with severe COVID-19. 68 assigned to NAC 21	Mean age 58.5 ± 22.5, male 59.2%, hypertension 46.6%,	NR	Low for mortality and invasive mechanical ventilation; low for	Mortality: Very low certainty ⊕⊖⊖⊖





Gaynitdinova et al; ¹⁹⁹ peer reviewed; 2021	gr once and 67 assigned to standard of care Patients with severe to critical COVID-19 infection. 24 assigned to NAC 1200-1500mg once and 22 assigned to SOC	diabetes 37.7%, cancer 12.6%, Mean age 57.9 ± 12.7	NR	symptom resolution, infection and adverse events High for mortality and mechanical ventilation; High for symptom resolution, infection and adverse events Notes: Non-blinded study. Concealment of allocation probably inappropriate.	Invasive mechanical ventilation: Very low certainty ⊕○○○ Symptom resolution or improvement: No information Symptomatic infection (prophylaxis studies): No information Adverse events: Very Low certainty ⊕○○○ Hospitalization: No information
	Uncertai	Nasal hyp inty in potential benefits a	ertonic saline nd harms. Further resea	rch is needed.	
Study; publication status	Patients and interventions analyzed	Comorbidities	Additional interventions	Risk of bias and study limitations	Interventions effects vs standard of care and GRADE certainty of the evidence
RCT					
Kimura et al; ²⁰⁰ peer-reviewed; 2020	Patients with mild to moderate COVID-19. 14 assigned to nasal hypertonic saline 250 cc twice daily, 14 assigned to nasal hypertonic saline plus surfactant and 17 assigned to standard of care	Mean age 37.9 ± 15.7, male 53.3%, hypertension 24.4%, diabetes 6.6%, chronic lung disease 15.5%, coronary heart disease 4.4%,	NR	High for mortality and invasive mechanical ventilation; high for symptom resolution, infection and adverse events Notes: Non-blinded study. Concealment of allocation probably inappropriate.	Mortality: No information Invasive mechanical ventilation: No information Symptom resolution or improvement: Very low certainty ⊕○○○ Symptomatic infection (prophylaxis studies): No information





	Uncertai	Neem (Azadirac inty in potential benefits 2			Adverse events: No information Hospitalization: No information
Study; publication status	Patients and interventions analyzed	Comorbidities	Additional interventions	Risk of bias and study limitations	Interventions effects vs standard of care and GRADE certainty of the evidence
RCT Nesari et al; ²⁰¹ other; 2021	Patients exposed to COVID-19 infection. 70 assigned to neem 50mg for 28 days and 84 assigned to SOC	Mean age 37 , male %	NR	High for mortality and mechanical ventilation; high for symptom resolution, infection and adverse events Notes: Non-blinded study. Concealment of allocation probably inappropriate. Significant lost to follow-up.	Mortality: No information Invasive mechanical ventilation: No information Symptom resolution or improvement: No information Symptomatic information Symptomatic information Adverse events: No information Hospitalization: No information





	Nitazoxanide Uncertainty in potential benefits and harms. Further research is needed.						
Study; publication status	Patients and interventions analyzed	Comorbidities	Additional interventions	Risk of bias and study limitations	Interventions effects vs standard of care and GRADE certainty of the evidence		
RCT							
SARITA-2 trial; ²⁰² Rocco et al; preprint; 2020	Patients with mild COVID-19. 194 assigned to nitazoxanide 500 mg three times a day for 5 days and 198 assigned to standard of care	Age range 18 - 77 , male 47%, comorbidities 13.2%	NR	Low for mortality and mechanical ventilation; high for symptom resolution, infection and adverse events Notes: Non-blinded study which might have introduced bias to symptoms and adverse events outcomes results. Significant lost to follow up.	Mortality: Very low certainty ⊕○○○ Invasive mechanical ventilation: Very low certainty ⊕○○○ Symptom resolution or improvement: Very low certainty ⊕○○○		
Fontanesi et al; ²⁰³ preprint ; 2020	Patients with mild to critical COVID-19. 25 assigned to nitazoxanide 1200mg a day for 7 days and 25 assigned to SOC	age > 65 46% , male 30%	NR	High for mortality and mechanical ventilation; High for symptom resolution, infection and adverse events Notes: Concealment of allocation and blinding probably inappropriate.	Symptomatic infection (prophylaxis studies): No information Adverse events: Very low certainty ⊕○○○ Hospitalization:		
<u>Silva et al</u> ; ²⁰⁴ preprint; 2021	Patients with mild to moderate COVID-19 infection. 23 assigned to nitazoxanide 2-3 gr a day for 14 days and 13 assigned to SOC		NR	High for mortality and mechanical ventilation; High for symptom resolution, infection and adverse events Notes: Non-blinded study. Concealment of allocation probably inappropriate.	 Wery low certainty ⊕○○○ 		
<u>Vanguard trial:</u> ²⁰⁵ Rossignol et al; preprint; 2021	Patients with mild to moderate COVID-19 infection. 184	Mean age 40.3 ± 15.4, male 43.5%, comorbidities 34%	NRazithromycin %, convalescent plasma %	Low for mortality and mechanical ventilation; low for symptom			





	assigned to nitazoxanide 600mg a day for 5 days and 195 assigned to SOC			resolution, infection and adverse events Notes:	
	Uncertai	Nitr inty in potential benefits a	ic oxide and harms. Further resea	urch is needed.	
Study; publication status	Patients and interventions analyzed	Comorbidities	Additional interventions	Risk of bias and study limitations	Interventions effects vs standard of care and GRADE certainty of the evidence
RCT	-				
Moni et al; ²⁰⁶ preprint; 2021	Patients with severe COVID-19 infection. 14 assigned to iNO pulses of 30min for 3 days and 11 assigned to SOC	Mean age 59.8 ± 10, male 72%, hypertension 44%, diabetes 56%, COPD 12%, CHD 24%	NR	Low for mortality and mechanical ventilation; high for symptom resolution, infection and adverse events Notes: Non-blinded study which might have introduced bias to symptoms and adverse events outcomes results.	Mortality: Very low certainty ⊕○○○Invasive mechanical ventilation: Very low certainty ⊕○○○Symptom resolution or improvement: No informationSymptomatic infection (prophylaxis studies): No informationAdverse events: Very low certainty ⊕○○○Hospitalization: No information



	Novaferon Uncertainty in potential benefits and harms. Further research is needed.							
Study; publication status	Patients and interventions analyzed	Comorbidities	Additional interventions	Risk of bias and study limitations	Interventions effects vs standard of care and GRADE certainty of the evidence			
RCT		-						
Zheng et al; ¹⁷⁸ preprint; 2020	Patients with moderate to severe COVID-19 infection. 30 assigned to novaferon 40 microg twice a day (inh), 30 assigned to novaferon plus lopinavir-Ritonavir 40 microg twice a day (inh) + 400/100 mg a day and 29 assigned to lopinavir-Ritonavir	Median age 44.5 ± NR, male 47.1%	NR	High for mortality and invasive mechanical ventilation; high for symptom resolution, infection and adverse events Notes: Non-blinded study. Concealment of allocation probably inappropriate.	Mortality: No information Invasive mechanical ventilation: No information Symptom resolution or improvement: No information Symptomatic infection (prophylaxis studies): No information Adverse events: No information Hospitalization: No information			
Current best eviden	ce suggests no associatio	t eroidal anti-infl a n between NSAID consum ery low because of risk of	ption and COVID-19 re	lated mortality. However c	certainty of the evidence			
Study; publication status	Patients and interventions analyzed	Comorbidities	Additional interventions	Risk of bias and study limitations	Interventions effects vs standard of care and GRADE certainty of the evidence			
Non-RCT								
Eilidh et al; ²⁰⁷ peer- reviewed; 2020	Patients with moderate to severe COVID-19 infection.	Age < 65 31.7%, male 56.5%, hypertension 50.3%, diabetes 27%,	NR	High for mortality Notes: Non-randomized	Mortality: OR 0.82 (95%CI 0.66 to 1.02); Very low			



54 received NSAID



coronary heart disease

BE AWARE. PREPARE. ACT. www.paho.org/coronavirus

study with retrospective

certainty $\oplus \bigcirc \bigcirc \bigcirc$

	and 1168 received alternative treatment schemes	22.3%, chronic kidney disease 38.7%,		design. Regression was implemented to adjust for potential confounders (age, sex, smoking status, CRP levels, diabetes, hypertension, coronary artery disease, reduced renal function)	
Jeong et al; ²⁰⁸ preprint; 2020	Patients with moderate to severe COVID-19 infection. 354 received NSAID and 1470 received alternative treatment schemes	Age >65 36%, male 41%, hypertension 20%, diabetes 12%, chronic lung disease 16%, asthma 6%, chronic kidney disease 2%, cancer 6%	NR	High for mortality and invasive mechanical ventilation Notes: Non-randomized study with retrospective design. Propensity score and IPTW were implemented to adjust for potential confounders (age, sex, health insurance type, hypertension, hyperlipidemia, diabetes mellitus, malignancy, asthma, chronic obstructive pulmonary disease, atherosclerosis, chronic renal failure, chronic liver disease, rheumatoid arthritis, osteoarthritis, gastrointestinal, conditions, and use of co-medications)	
Lund et al; ²⁰⁹ peer- reviewed; 2020	Patients with mild to severe COVID-19 infection. 224 received NSAID and 896 received alternative treatment schemes	Median age 54 ± 23, male 41.5%, chronic lung disease 3.9%, asthma 5.4%, coronary heart disease 10.2%, cerebrovascular disease 3.4%, cancer 7.1%, obesity 12.5%	Steroids 7.1%	High for mortality and invasive mechanical ventilation Notes: Non-randomized study with retrospective design. Propensity score and matching were implemented to adjust for potential confounders (age, sex, relevant comorbidities,	





121

r	-		•	
				use of selected prescription drugs, and phase of the outbreak
<u>Rinott et al</u> ; ²¹⁰ peer-reviewed; 2020	Patients with moderate to critical COVID-19 infection. 87 received NSAID and 316 received alternative treatment schemes	Median age 45 ± 37, male 54.6%, diabetes 9.4%, coronary heart disease 12.9%,	NR	High for mortality and invasive mechanical ventilation Notes: Non-randomized study with retrospective design. No adjustment for potential confounders.
<u>Wong et a</u> l; ²¹¹ preprint; 2020	Patients exposed to COVID-19 infection. 535519 received NSAID and 1924095 received alternative treatment schemes	Median age 51 ± 23, male 42.7%, hypertension 19.6%, diabetes 9.6%, chronic lung disease 2.4%, asthma %, coronary heart disease 0.5%, chronic kidney disease 2.8%, cancer 5.2%,	Steroids 2.2%, hydroxychloroquine 0.6%	High for mortality Notes: Non-randomized study with retrospective design. Regression was implemented to adjust for potential confounders (age, sex, relevant comorbidities, use of selected prescription drugs, vaccination and deprivation)
<u>Imam et al</u> ; ²¹² peer-reviewed; 2020	Patients with moderate to critical COVID-19 infection. 466 received NSAID and 839 received alternative treatment schemes	Mean age 61 ± 16.3 , male 53.8% , hypertension 56.2% , diabetes 30.1% , chronic lung disease 8.2%, asthma $8.8%$, coronary heart disease 15.9%, chronic kidney disease 17.5% , immunosuppression 1%, cancer $6.4%$,	NR	High for mortality Notes: Non-randomized study with retrospective design. Regression was implemented to adjust for potential confounders (not specified)
<u>Esba et al</u> ; ²¹³ preprint; 2020	Patients with mild to severe COVID-19 infection. 146 received NSAID and 357 received alternative treatment schemes	Median age 41.7 ± 30, male 57.2%, hypertension 20.4%, diabetes 22.5%, chronic lung disease 5.2%, chronic kidney disease 3.2%, cancer 1.4%	NR	High for mortality Notes: Non-randomized study with retrospective design. Regression was implemented to adjust for potential confounders (age; sex; comorbidities:



				hypertension, diabetes mellitus (DM), dyslipidemia, asthma or chronic obstructive pulmonary disease (COPD), cardiovascular disease (CVD), renal or liver impairment, and malignancy).	
	Uncerta	Omega-3 inty in potential benefits a	3 fatty acids and harms. Further resea	urch is needed.	
Study; publication status	Patients and interventions analyzed	Comorbidities	Additional interventions	Risk of bias and study limitations	Interventions effects vs standard of care and GRADE certainty of the evidence
RCT	·				
<u>Sedighiyan et al</u> ; ²¹⁴ Preprint; 2020	Patients with mild to moderate COVID-19. 15 assigned to omega-3 670mg three times a day for 2 weeks and 15 assigned to SOC	Mean age 66.7 ± 2.5, male 60%	Hydroxychloroquine 100%,	High for mortality and mechanical ventilation; High for symptom resolution, infection and adverse events Notes: Non-blinded study. Concealment of allocation probably inappropriate.	Mortality: Very low certainty ⊕○○○ Invasive mechanical ventilation: No information Symptom resolution or improvement: No
Doaei et al; ²¹⁵ peer reviewed; 2021	Patients with critical COVID-19 infection. 28 assigned to omega-3 1000mg a day and 73 assigned to SOC	Mean age 64 ± 14, male 59.4%	NR	Some Concerns for mortality and mechanical ventilation; High for symptom resolution, infection and adverse events Notes: Blinding probably inappropiate. Significant lost to follow up.	information Symptomatic infection (prophylaxis studies): No information Adverse events: No information Hospitalization: No information





	Otilimab Uncertainty in potential benefits and harms. Further research is needed.							
Study; publication status	Patients and interventions analyzed	Comorbidities	Additional interventions	Risk of bias and study limitations	Interventions effects vs standard of care and GRADE certainty of the evidence			
RCT	•							
OSCAR trial; ²¹⁶ Patel et al; preprint; 2021	Patients with severe to critical COVID-19 infection. 386 assigned to Otilimab 90mg once and 393 assigned to SOC	Mean age 59.6 ± 12, male 71.6%, hypertension 49.7%, diabetes 36.7%, CHD 11.9%	Steroids 83%, remdesivir 34%, tocilizumab 1.2%, convalescent plasma 6%	Low for mortality and mechanical ventilation; low for symptom resolution, infection and adverse events	Mortality: Very low certainty ⊕○○○ Invasive mechanical ventilation: No information Symptom resolution or improvement: No information Symptomatic infection (prophylaxis studies): No information Adverse events: Very low certainty ⊕○○○ Hospitalization: No information			
	Uncerta	O inty in potential benefits a	ZONE and harms. Further resea	urch is needed.				
Study; publication status	Patients and interventions analyzed	Comorbidities	Additional interventions	Risk of bias and study limitations	Interventions effects vs standard of care and GRADE certainty of the evidence			
RCT								
PROBIOZOVID trial; ²¹⁷ Araimo et al; peer-reviewed; 2020	Patients with moderate to severe COVID-19. 14 assigned to Ozone	Mean age 61.7 ± 13.2, male 50%,	NR	High for mortality and mechanical ventilation; high for symptom resolution, infection and	Mortality: Very low certainty ⊕⊖⊖⊖ Invasive			





<u>SEOT trial</u> ; ²¹⁸ Shah et al; Peer reviewed; 2020	250 ml ozonized blood and 14 assigned to standard of care Patients with mild to moderate COVID-19. 30 assigned to Ozone 150ml rectal insufflation plus 5ml with venous blood once a day for 10 days and 30 assigned to SOC		NR	adverse events Notes: Non-blinded study. Concealment of allocation probably inappropriate. High for mortality and mechanical ventilation; high for symptom resolution, infection and adverse events Notes: Non-blinded study. Concealment of allocation probably inappropriate.	mechanical ventilation: No informationSymptom resolution or improvement: Very low certainty ⊕○○○Symptomatic infection (prophylaxis studies): No informationAdverse events: Very low certainty ⊕○○○Hospitalization: No information
	Uncertai	Peg-interfe inty in potential benefits a	FON (IFN) alfa and harms. Further resea	rch is needed.	
Study; publication status	Patients and interventions analyzed	Comorbidities	Additional interventions	Risk of bias and study limitations	Interventions effects vs standard of care and GRADE certainty of the evidence
RCT					
	Patients with mild to moderate COVID-19 infection. 20 assigned to pegylated interferon alfa 1 µg/kg once and 19 assigned to SOC	Mean age 49.2 ± 13.5, male 75%	NR	High for mortality and mechanical ventilation; High for symptom resolution, infection and adverse events Notes: Non-blinded study. Concealment of allocation probably inappropriate.	Mortality: No information Invasive mechanical ventilation: No information Symptom resolution or improvement: Very low certainty ⊕○○○ Symptomatic infection (prophylaxis studies): No information





					Adverse events: Very No information Hospitalization: No information
	Uncerta	Peg-interfer inty in potential benefits :	ON (IFN) lamda		
Study; publication status	Patients and interventions analyzed	Comorbidities	Additional interventions	Risk of bias and study limitations	Interventions effects vs standard of care and GRADE certainty of the evidence
RCT					
ILIAD trial; ²²⁰ Feld et al; preprint; 2020	Patients with mild to severe COVID-19. 30 assigned to Peg-IFN lambda 180 µg subcutaneous injection once and 30 assigned to standard of care	Median age 46 ± 22, male 58%, comorbidities 15%	NR	Low for mortality and mechanical ventilation; low for symptom resolution, infection and adverse events Notes:	Mortality: No information Invasive mechanical ventilation: No information Symptom resolution or
<u>COVID-Lambda</u> <u>tria</u> l; ²²¹ Jagannathan et al; preprint; 2020	Patients with mild COVID-19. 60 assigned to Peg-IFN lambda 180 mcg subcutaneous injection once and 60 assigned to standard of care	Median age 36 ± 53, male 68.3%,	NR	Low for mortality and mechanical ventilation; high for symptom resolution, infection and adverse events Notes: Non-blinded study which might have introduced bias to symptoms and adverse events outcomes results.	improvement: Very low certainty $⊕$ \bigcirc \bigcirc Symptomatic infection (prophylaxis studies): studies): No information Adverse events: Very low certainty $⊕$ $⊕$ \bigcirc Hospitalization: Very low certainty $⊕$ \bigcirc





	Pentoxifylline Uncertainty in potential benefits and harms. Further research is needed.						
Study; publication status	Patients and interventions analyzed	Comorbidities	Additional interventions	Risk of bias and study limitations	Interventions effects vs standard of care and GRADE certainty of the evidence		
RCT							
Maldonado et al; ²²² peer-reviewed; 2020	Patients with severe to critical COVID-19. 26 assigned to pentoxifylline 400 mg three times a day while hospitalized and 12 assigned to standard of care	Mean age 57.5 ± 11.7, male 55.2%, hypertension 39.4%, diabetes 50%, obesity 55.2%	NR	High for mortality and mechanical ventilation; high for symptom resolution, infection and adverse events Notes: Non-blinded study. Concealment of allocation probably inappropriate.	Mortality: Very low certainty ⊕○○○ Invasive mechanical ventilation: Very low certainty ⊕○○○ Symptom resolution or improvement:No information Symptomatic infection (prophylaxis studies): No information Adverse events: No information Hospitalization: No information		
	Uncertai	PNB001 (CC inty in potential benefits a	K-A antagonist and harms. Further resea				
Study; publication status	Patients and interventions analyzed	Comorbidities	Additional interventions	Risk of bias and study limitations	Interventions effects vs standard of care and GRADE certainty of the evidence		
RCT							
BCR-PNB-001 trial; ²²³ Lattaman et al; preprint; 2021	Patients with moderate COVID-19 infection. 20 assigned to PNB001 200mg a	Mean age 52, 65% male	NR	High for mortality and mechanical ventilation; high for symptom resolution, infection and	Mortality: Very low certainty ⊕○○○ Invasive mechanical		





	day for 14 days and 20 assigned to SOC			adverse events Notes: Non-blinded study. Concealment of allocation probably inappropriate.	ventilation: No information Symptom resolution or improvement: Very low certainty ⊕○○○ Symptomatic infection (prophylaxis studies): No information Adverse events: No information Hospitalization: No information
	Uncertai	Povidone inty in potential benefits a	iodine spray and harms. Further resea	arch is needed.	
Study; publication status	Patients and interventions analyzed	Comorbidities	Additional interventions	Risk of bias and study limitations	Interventions effects vs standard of care and GRADE certainty of the evidence
RCT					
<u>Seet et al</u> ; ¹²⁹ peer reviewed; 2021	Patients exposed to COVID-19 infection. 735 assigned to povidone iodine spray 3 times a day for 42 days and 619 assigned to SOC (vitamin C)	Mean age 33 , male 100%, hypertension 1%, diabetes 0.3%	NR	Low for mortality and mechanical ventilation; High for symptom resolution, infection and adverse events Notes: Non-blinded study which might have introduced bias to symptoms and adverse events outcomes results.	Mortality: Very low certainty ⊕○○○ Invasive mechanical ventilation: No information Symptom resolution or improvement:No information Symptomatic infection (prophylaxis studies): Very low certainty ⊕○○○ Adverse events: Very low certainty



Study;	Uncertai Patients and	Prog inty in potential benefits a Comorbidities	esterone and harms. Further resea	nrch is needed. Risk of bias and	⊕○○○ Hospitalization: Very low certainty ⊕○○○ Interventions
publication status	interventions analyzed		interventions	study limitations	effects vs standard of care and GRADE certainty of the evidence
RCT					
<u>Ghandehari et</u> <u>al</u> ; ²²⁴ preprint; 2020	Patients with severe COVID-19. 18 assigned to progesterone 100 mg twice a day for 5 days and 22 assigned to standard of care	Mean age 55.3 ± 16.4, male 100%, hypertension 48%, diabetes 25%, obesity 45%	Steroids 60%, remdesivir 60%, hydroxychloroquine 2.5%, tocilizumab 12.5%, azithromycin 50%, convalescent plasma 5%	High for mortality and mechanical ventilation; high for symptom resolution, infection and adverse events Notes: Non-blinded study. Concealment of allocation probably inappropriate.	Mortality: Very low certainty ⊕○○○Invasive mechanical ventilation: Very low certainty ⊕○○○Symptom resolution or improvement: No informationSymptomatic infection (prophylaxis studies): No informationAdverse events: Very low certainty ⊕○○○Hospitalization: No information



	Prolectin-M Uncertainty in potential benefits and harms. Further research is needed.						
Study; publication status	Patients and interventions analyzed	Comorbidities	Additional interventions	Risk of bias and study limitations	Interventions effects vs standard of care and GRADE certainty of the evidence		
RCT							
Prolectin-M trial; ²²⁵ Sigamani et al; preprint; 2020	Patients with mild COVID-19. 5 assigned to prolectin- M 40 gr a day and 5 assigned to standard of care	Mean age 28.5 ± 3.85, male 20%	NR	High for mortality and mechanical ventilation; high for symptom resolution, infection and adverse events Notes: Non-blinded study. Concealment of allocation probably inappropriate.	Mortality: No information Invasive mechanical ventilation: No information Symptom resolution or improvement: No information Symptomatic infection (prophylaxis studies): No information Adverse events: No information Hospitalization: No information		
	Uncerta	Pr inty in potential benefits a	opolis Ind harms. Further rese	arch is needed.			
Study; publication status	Patients and interventions analyzed	Comorbidities	Additional interventions	Risk of bias and study limitations	Interventions effects vs standard of care and GRADE certainty of the evidence		
RCT							
<u>Bee-Covid trial</u> ; ²²⁶ Duarte Silveira et al; Preprint; 2020	Patients with moderate to critical COVID-19. 82 assigned to propolis 400-800mg a day for	Mean age 50 ± 12.8, male 69.4%, hypertension 45.2%, diabetes 21%, COPD 7.3%, asthma %,	Steroids 80.6%, hydroxychloroquine 3.2%, azithromycin 95.2%,	Low for mortality and mechanical ventilation; high for symptom resolution, infection and adverse events	Mortality: Very low certainty ⊕○○○ Invasive mechanical ventilation: Very		



	7 days and 42 assigned to SOC	obesity 51.6%		Notes: Non-blinded study which might have introduced bias to symptoms and adverse events outcomes results.	low certainty ⊕○○○Symptom resolution or improvement:Very low certainty ⊕○○○Symptomatic infection (prophylaxis studies): No informationAdverse events: No informationAdverse events: No informationHospitalization: No information
Pre	oxalutide may improve t		xalutide n and reduce hospitaliza	tions. Further research is n	ieeded.
Study; publication status	Patients and interventions analyzed	Comorbidities	Additional interventions	Risk of bias and study limitations	Interventions effects vs standard of care and GRADE certainty of the evidence
RCT					
<u>Cadegiani et al</u> ; ²²⁷ Preprint; 2020	Patients with mild COVID-19. 114 assigned to proxalutinde 200mg a day for 15 days and 100 assigned to SOC	NR	NR	High for mortality and mechanical ventilation; High for symptom resolution, infection and adverse events Notes: Randomization and concealment methods probably not appropriate	Mortality: Very low certainty ⊕○○○ Invasive mechanical ventilation: Very low certainty ⊕○○○ Symptom resolution or improvement: RR
AB-DRUG-SARS- 004 trial; ²²⁸ Cadegiani et al; Peer reviewed; 2020	Patients with mild to moderate COVID-19 infection. 171 assigned to Proxalutide 200mg a day for 15 days and 65 assigned to SOC	Mean age 45.3 ± 13, male 54.2%, hypertension 22.5%, diabetes 8.9%, COPD 0%, asthma 5%, CKD 0.4%, cancer 17%, obesity 15.7%	NR	High for mortality and mechanical ventilation; High for symptom resolution, infection and adverse events Notes: Concealment of allocation and blinding probably inappropriate.	3.34 (95%Cl 2.17 to 5.15); RD 57.1% (95%Cl -28.5% to 76%); Low certainty ⊕⊕⊖○ Symptomatic infection (prophylaxis studies): No





	Uncertai	Pyrid c inty in potential benefits a	Ostigmine nd harms. Further resea	urch is needed.	information Adverse events: No information Hospitalization: RR 0.02 (95%CI 0.001 to 0.26); RD -7.3% (95%CI -7.4% to - 5.5%); Low certainty ⊕⊕⊖⊖
Study; publication status	Patients and interventions analyzed	Comorbidities	Additional interventions	Risk of bias and study limitations	Interventions effects vs standard of care and GRADE certainty of the evidence
RCT					
0	Patients with moderate to severe COVID-19 infection. 94 assigned to pyridostigmine 60mg a day for 14 days and 94 assigned to SOC	Median age 52 ± 20, male 59.6%, hypertension 35.1%, diabetes 36.2%, COPD 4.3%, asthma %, CHD 2.1%, obesity 43.1%	Steroids 74.5%, tocilizumab 5.3%	High for mortality and mechanical ventilation; high for symptom resolution, infection and adverse events Notes: Concealment of allocation and blinding probably inappropriate.	Mortality: Very low certainty ⊕○○○Invasive mechanical ventilation: Very low certainty ⊕○○○Symptom resolution or improvement: Very low certainty ⊕○○○Symptomatic infection (prophylaxis studies): No informationAdverse events: Very low certainty ⊕○○○Hospitalization: No information





	Uncertai	Qu inty in potential benefits a	e rcetin Ind harms. Further resea	arch is needed.	
Study; publication status	Patients and interventions analyzed	Comorbidities	Additional interventions	Risk of bias and study limitations	Interventions effects vs standard of care and GRADE certainty of the evidence
RCT					
<u>Onal et al</u> ; ²³⁰ Preprint; 2020	Patients with moderate to severe COVID-19. 52 assigned to Quercetin 1000mg and 395 assigned to SOC	Age > 50 65.7% , male 56.6%, hypertension 38.7%, diabetes 28.2%, COPD 6%, asthma 13.9%, CHD 22.6%, CKD 0.2%, cancer 3.6%, obesity 0.9%	Hydroxychloroquine 97.5%, favipiravir 13.2%	High for mortality and mechanical ventilation; High for symptom resolution, infection and adverse events Notes: Randomization and concealment process probably inappropriate. Non- blinded study	Mortality: Very low certainty ⊕○○○Invasive mechanical ventilation: No informationSymptom resolution or improvement: Very low certainty ⊕○○○Symptomatic infection (prophylaxis studies): No informationAdverse events: No informationHospitalization: No information
	Uncertai	Ra inty in potential benefits a	mipril and harms. Further resea	urch is needed.	
Study; publication status	Patients and interventions analyzed	Comorbidities	Additional interventions	Risk of bias and study limitations	Interventions effects vs standard of care and GRADE certainty of the evidence
RCT					
RASTAVI trial; ²³¹ Amat-Santos et al; preprint; 2020	Patients exposed to COVID-19. 50 assigned to Ramipril 2.5 mg a day	Mean age 82.3 ± 6.1, male 56.9%, hypertension 54.15%, diabetes 20.65%,	NR	Low for mortality and invasive mechanical ventilation; high for symptom resolution,	Mortality: Very low certainty ⊕○○○ Invasive mechanical





				1	
	progressively increased to 10 mg a day and 52 assigned to standard of care	chronic lung disease 7.35%, coronary heart disease 22.45%, chronic kidney disease 34.15%, cerebrovascular disease 11.15%		infection and adverse events Notes: Non-blinded study which might have introduced bias to symptoms and adverse events outcomes results.	ventilation: No informationSymptom resolution or improvement: No informationSymptomatic infection (prophylaxis studies): Very low certainty ⊕○○○Adverse events: No informationHospitalization: No information
l.				0	
		ombinant Super			
	Uncerta	inty in potential benefits a	ind narms. Further resea	irch is needed.	
Study; publication status	Patients and interventions analyzed	Comorbidities	Additional interventions	Risk of bias and study limitations	Interventions effects vs standard of care and GRADE certainty of the evidence
RCT	• •		• •		
Li et al; ²³² peer- reviewed; 2020	Patients with moderate to severe COVID-19 infection. 46 assigned to Recombinant Super- Compound interferon 12 million IU twice daily (nebulization) and 48 assigned to Interferon alfa	Median age 54 ± 23.5, male 46.8%, hypertension 19.1%, diabetes 9.6%, chronic lung disease 1.1%, coronary heart disease 7.4%, cerebrovascular disease 5.3%, liver disease 6.4%	Steroids 9.6%, ATB 22.3%, intravenous immunoglobulin 3.2%, Lopinavir-ritonavir 44.7%	High for mortality and invasive mechanical ventilation; high for symptom resolution, infection and adverse events Notes: Non-blinded study. Concealment of allocation probably inappropriate.	Mortality: Very low certainty ⊕○○○Invasive mechanical ventilation: No informationSymptom resolution or improvement: Very low certainty ⊕○○○Symptomatic infection (prophylaxis studies): No informationAdverse events: No information





					Hospitalization: No information			
	REGN-COV2 (Regeneron) Uncertainty in potential benefits and harms. Further research is needed.							
Study; publication status	Patients and interventions analyzed	Comorbidities	Additional interventions	Risk of bias and study limitations	Interventions effects vs standard of care and GRADE certainty of the evidence			
RCT								
Weinreich et al; ²³³ Peer reviewed; 2020	Patients with mild COVID-19. 143 assigned to REGN- COV2 (Regeneron) 2.4 to 8gr single infusion and 78 assigned to SOC	Median age 44 ± 17, male 49%, obesity 42%, comorbidities 64%	NR	Low for mortality and mechanical ventilation; low for symptom resolution, infection and adverse events Notes:	Mortality: No information Invasive mechanical ventilation: No information Symptom resolution or improvement: No information Symptomatic infection (prophylaxis studies): No information Adverse events: Very low certainty ⊕○○○ Hospitalization: No information			





Regdabivimab may	Regdanvimab (monoclonal antibody) Regdabivimab may improve time to symptom resolution. Its effects on mortality and mechanical ventilation are uncertain. Further research is needed.						
Study; publication status	Patients and interventions analyzed	Comorbidities	Additional interventions	Risk of bias and study limitations	Interventions effects vs standard of care and GRADE certainty of the evidence		
RCT							
Eom et al; ²³⁴ Preprint; 2021	Patients with mild to moderate COVID-19 infection. 204 assigned to Regdanvimab 40- 80mg/kg once and 103 assigned to SOC	Mean age 51 ± 20, male 44.6%, comorbidities 73%	NR	Low for mortality and mechanical ventilation; Low for symptom resolution, infection and adverse events	Mortality: Very low certainty \oplus Invasive mechanical ventilation: Very low certainty \oplus Symptom resolution or improvement: RR 0.94 (95%Cl 0.82 to 1.08); RD 13.9% (95%Cl 1.8% to 27.3%); Low certainty \oplus Symptomatic infection (prophylaxis studies): No informationAdverse events: Very low certainty \oplus Hospitalization: Very low certainty \oplus		





Remdesivir Remdesivir may slightly reduce mortality, mechanical ventilation requirement and improve time to symptom resolution without significantly increasing the risk of severe adverse events. However, the certainty is low because of risk of bias and imprecision.						
Study; publication status	Patients and interventions analyzed	Comorbidities	Additional interventions	Risk of bias and study limitations	Interventions effects vs standard of care and GRADE certainty of the evidence	
RCT						
ACTT-1 trial; Beigel et al; ²³⁵ peer-reviewed; 2020	Patients with mild to critical COVID-19 infection. 541 assigned to remdesivir intravenously 200 mg loading dose on day 1 followed by a 100 mg maintenance dose administered daily on days 2 through 10 or until hospital discharge or death and 522 assigned to standard of care	Mean age 58.9 ± 15, male 64.3%, hypertension 49.6%, diabetes 29.7%, chronic lung disease 7.6%, coronary heart disease 11.6%,	NR	Low for mortality and invasive mechanical ventilation; low for symptom resolution, infection and adverse events	Mortality: RR 0.95 (95%Cl 0.83 to 1.08); RD -0.8% (95%Cl -2.7% to 1.3%); Low certainty ⊕⊕ \bigcirc Invasive mechanical ventilation: RR 0.71 (95%Cl 0.43 to 1.18); RD -5% (95%Cl -9.9% to 3.1%); Low certainty ⊕⊕ \bigcirc Symptom	
<u>SIMPLE trial;</u> Goldman et al; ²³⁶ peer-reviewed; 2020	Patients with severe COVID-19 infection. 200 assigned to remdesivir (5 days) 200 mg once followed 100mg for 5 days and 197 assigned to remdesivir (10 days)	Median age 61.5 ± 20, male 63.7%, hypertension 49.8%, diabetes 22.6%, asthma 12.3%	NR	Low for mortality and invasive mechanical ventilation; high for symptom resolution, infection and adverse events Notes: Non-blinded study which might have introduced bias to symptoms and adverse events outcomes results.	resolution or improvement: RR 1.17 (95%Cl 1.03 to 1.33); RD 10.3% (95%Cl 1.8% to 20%); Low certainty ⊕⊕○○ Symptomatic infection (prophylaxis studies): No information Severe Adverse events: RR 0.8	
<u>CAP-China</u> <u>remdesivir 2</u> <u>trial</u> ; ²³⁷ Wang et al; peer-reviewed; 2020	Patients with severe to critical COVID-19 infection. 158 assigned to remdesivir 200 mg on day 1 followed by 100 mg on days 2–10 in	Median age 65 ± 7.5, male 60.5%, hypertension 43%, diabetes 23.7%, coronary heart disease 7.2%	Steroids 65.6%, Iopinavir-ritonavir 28.4%, IFN 32.2%, ATB 91.1%	Low for mortality and invasive mechanical ventilation; low for symptom resolution, infection and adverse events	(95%Cl 0.48 to 1.33); RD -2% (95%Cl -5.3% to 3.4%); Low certainty ⊕⊕⊖⊖ Hospitalization: No information	



		[
	single daily infusions and 79 assigned to standard of care			
SIMPLE 2 trial; Spinner et al; ²³⁸ peer-reviewed; 2020	Patients with moderate COVID-19 infection. 384 assigned to remdesivir 200 mg on day 1 followed by 100 mg a day for 5 to 10 days and 200 assigned to standard of care		Steroids 17%, hydroxychloroquine 21.33%, lopinavir- ritonavir 11%, tocilizumab 4%	Some Concerns for mortality and invasive mechanical ventilation; high for symptom resolution, infection and adverse events Notes: Non-blinded study. Additional treatments unbalanced between arms which suggests that patients might have been treated differently.
WHO SOLIDARITY; ¹¹⁶ Pan et al; preprint; 2020	Patients with moderate to critical COVID-19. 2743 assigned to remdesivir 200 mg once followed by 100 mg a day for 10 days and 2708 assigned to standard of care	age < 70 years 61%, male 62%, hypertension %, diabetes 25%, COPD 6%, asthma 5%, coronary heart disease 21%	Steroids 15.1%, convalescent plasma 0.5%, Anti IL6 2.1%	Low for mortality and invasive mechanical ventilation; Some Concerns for symptom resolution, infection and adverse events Notes: Non-blinded study which might have introduced bias to symptoms and adverse events outcomes results.
<u>Mahajan et al</u> ; ²³⁹ peer reviewed; 2021	Patients with mild to severe COVID-19 infection. 34 assigned to Remdesivir 200mg once followed by 100mg once a day for 5 days and 36 assigned to SOC	male 65.5%, hypertension 45.7%, diabetes 60%, asthma 1.4%, CHD 12.9%,	NR	High for mortality and mechanical ventilation; High for symptom resolution, infection and adverse events Notes: Non-blinded study. Concealment of allocation probably inappropriate.



		G-CSF (in paties inty in potential benefits a			
Study; publication status	Patients and interventions analyzed	Comorbidities	Additional interventions	Risk of bias and study limitations	Interventions effects vs standard of care and GRADE certainty of the evidence
RCT					
<u>Cheng et al</u> ; ²⁴⁰ peer-reviewed; 2020	Patients with moderate to severe COVID-19 and lymphopenia. 100 assigned to rhG-CSF six doses and 100 assigned to standard of care	Mean age 45 ± 15, male 56%	Lopinavir-ritonavir 15.5%, IFN 9%, umifenovir 18%	High for mortality and invasive mechanical ventilation; high for symptom resolution, infection and adverse events Notes: Non-blinded study. Concealment of allocation probably inappropriate.	Mortality: Very low certainty ⊕○○○ Invasive mechanical ventilation: No information Symptom resolution or improvement: Very low certainty ⊕○○○ Symptomatic infection (prophylaxis studies): No information Severe Adverse events: Very low certainty ⊕○○○ Hospitalization: No information
	Uncerta	Rit inty in potential benefits a	Davirin and harms. Further res	search is needed.	
Study; publication status	Patients and interventions analyzed	Comorbidities	Additional interventions	Risk of bias and study limitations	Interventions effects vs standard of care and GRADE certainty of the evidence
RCT					
<u>Chen et al</u> ; ¹⁷⁹ preprint; 2020	Patients with mild to moderate COVID-19 infection. 33 assigned	Mean age 42.5 ± 11.5, male 45.5%	NR	High for mortality and invasive mechanical ventilation; high for	Mortality: No information Invasive





to ribavirin 2 gr IV loading dose followed by orally 400-600mg every 8 hs for 14 days, 36 assigned to lopinavir-ritonavir and 32 assigned to ribavirin plus lopinavir-Ritonavir	symptom resolution, infection and adverse events Notes: Non-blinded study. Concealment of allocation probably inappropriate.	mechanical ventilation: No information Symptom resolution or improvement: No information Symptomatic infection (prophylaxis studies): No information Adverse events: No information Hospitalization: No information
---	--	--



Ribavirin plus Interferon beta-1b Uncertainty in potential benefits and harms. Further research is needed.								
Study; publication status	Patients and interventions analyzed	Comorbidities	Additional interventions	Risk of bias and study limitations	Interventions effects vs standard of care and GRADE certainty of the evidence			
RCT	•							
Hung et al; ²⁴¹ peer- reviewed; 2020	Patients with mild to moderate COVID-19 infection. 86 assigned to ribavirin plus interferon beta-1b 400 mg every 12 hours (ribavirin), and subcutaneous injection of one to three doses of interferon beta-1b 1 mL (8 million international units [IU]) on alternate days, for 14 days and 41 assigned to standard of care	Median age 52 ± 15, male 54%, hypertension 18.3%, diabetes 13.3%, coronary heart disease 7.9% cerebrovascular disease 1.5%, cancer 1.5%	Steroids 6.2%, ATB 53.3%	Low for mortality and invasive mechanical ventilation; high for symptom resolution, infection and adverse events Notes: Non-blinded study which might have introduced bias to symptoms and adverse events outcomes results.	Mortality: No information Invasive mechanical ventilation: No information Symptom resolution or improvement: No information Symptomatic infection (prophylaxis studies): No information Adverse events: No information Hospitalization: No information			
	Uncerta	Rux inty in potential benefits a	olitinib and harms. Further resea	nrch is needed.				
Study; publication status	Patients and interventions analyzed	Comorbidities	Additional interventions	Risk of bias and study limitations	Interventions effects vs standard of care and GRADE certainty of the evidence			
RCT								
<u>Cao et al</u> ; ²⁴² peer- reviewed; 2020	Patients with severe COVID-19 infection. 22 assigned to ruxolitinib 5mg twice a day and 21	Mean age 63 ± 10, male 58.5%, hypertension 39%, diabetes 19.5%, coronary heart disease	Steroids 70.7%, IVIG 43.9%, umifenovir 73%, oseltamivir 27%	Low for mortality and invasive mechanical ventilation; low for symptom resolution, infection and adverse	Mortality: No information Invasive mechanical ventilation: No			





	assigned to standard of care	7.3%,		events	information Symptom resolution or improvement: Very low certainty ⊕○○○ Symptomatic infection (prophylaxis studies): No information Adverse events: No information Hospitalization: No information
Sarilumab may redu	ice mortality and mecha		ilumab ents. However certainty	of the evidence is low. Fur	ther research is needed.
Study; publication status	Patients and interventions analyzed	Comorbidities	Additional interventions	Risk of bias and study limitations	Interventions effects vs standard of care and GRADE certainty of the evidence
RCT					
REMAP-CAP - tocilizumab trial; ²⁴³ Gordon et al; preprint; 2020	Patients with severe to critical COVID-19 infection. 353 assigned to TCZ 8mg/kg once or twice, 48 assigned to sarilumab 400mg once and 402 assigned to SOC	Mean age 61.4 ± 12.7, male 72.7%, diabetes 35.4%, COPD 24%, CHD 10.2%, immunosuppressive therapy 1.4%, cancer %, obesity %	Steroids 75.6%, remdesivir 32.8%	Low for mortality and mechanical ventilation; high for symptom resolution, infection and adverse events Notes: Non-blinded study which might have introduced bias to symptoms and adverse events outcomes results.	Mortality: RR 0.75 (95%Cl 0.48 to 1.16); RD -4% (95%Cl -8.3% to 2.5%); Low certainty ⊕⊕⊖○ Invasive mechanical ventilation: RR 0.67 (95%Cl 0.42 to 1.05); RD -5.6% (95%Cl -10% to 0.8%); Low certainty
Lescure et al; ²⁴⁴ peer-reviewed; 2020	Patients with severe to critical COVID-19. 332 assigned to sarilumab 200-400mg once and 84 assigned to SOC	Mean age 59 ± 18, male 62.7%, hypertension 42.5%, diabetes 26.4%, COPD 4.3%, asthma 4.1%, CHD 5.3%, CKD 4.3%, cancer 10.1%, obesity	Steroids 46.4%, hydroxychloroquine 34.5%, azithromycin 46.4%,	Low for mortality and mechanical ventilation; Low for symptom resolution, infection and adverse events	⊕⊕○○ Symptom resolution or improvement: RR 0.95 (95%CI 0.85 to 1.06); RD -3% (95%CI -9% to 3.7%); Low certainty



		20.7%			⊕⊕○○ Symptomatic infection (prophylaxis studies): No information Severe adverse events: RR 1.17 (95%CI 0.77 to
					1.79); RD 1.8% (95%CI -2.3% to 8.1%); Low certainty ⊕⊕⊖⊖
					Hospitalization: No information
	ne or in combination with	probably does not improv	may not reduce mortalit re time to symptom resol	y or mechanical ventilation ution.	-
Study; publication status	Patients and interventions analyzed	Comorbidities	Additional interventions	Risk of bias and study limitations	Interventions effects vs standard of care and GRADE certainty of the evidence
RCT					
Kasgari et al; ¹⁸² peer-reviewed; 2020	Patients with moderate COVID-19 infection. 24 assigned to sofosbuvir/daclatasvir 400/60 mg twice daily and 24 assigned to	diabetes 37.5%, chronic lung disease	NR	High for mortality and invasive mechanical ventilation; high for symptom resolution, infection and adverse events	Mortality: RR 1.14 (95%CI 0.82 to 1.57); RD 2.2% (95%CI -2.9% to 9.1%); Low certainty ⊕⊕○○ Invasive
	hydroxychloroquine plus lopinavir-ritonavir			Notes: Non-blinded study. Concealment of allocation probably inappropriate.	mechanical ventilation: RR 1.5 (95%Cl 0.73 to 3.09); RD 8.6% (95%Cl -4.7% to
Sadeghi et al; ²⁴⁵ peer-reviewed; 2020	Patients with moderate to severe COVID-19 infection. 33 assigned to sofosbuvir/daclatasvir 400/60 mg once a day for 14 days and 33 assigned to	Median age 58 ± 13, male 20.21%, hypertension 34.8%, diabetes 42.4%, chronic lung disease 22.7%, asthma 3%, coronary heart disease 15.1%, cancer 4.5%,	Steroids 30.2%, lopinavir-ritonavir 48.4%, antibiotics 89.4%	High for mortality and invasive mechanical ventilation; high for symptom resolution, infection and adverse events Notes: Only outcome	36.1%); Low certainty ⊕⊕○○ Symptom resolution or improvement: RR 1 (95%Cl 0.94 to 1.07); RD 0% (95%Cl -3.6% to







	standard of care	obesity 25.7%		assessors and data analysts were blinded. Concealment of allocation probably inappropriate.	4.2%); Moderate certainty ⊕⊕⊖⊖ Symptomatic infection (prophylaxis studies): No
<u>Yakoot et al</u> ; ²⁴⁶ preprint; 2020	Patients with mild to severe COVID-19. 44 assigned to sofosbuvir/daclatasvir 400/60 mg once a day for 10 days and 45 assigned to standard of care	Median age 49 ± 27, male 42.7%, hypertension 26%, diabetes 19%, COPD %, asthma 1%, coronary heart disease 8%	Hydroxychloroquine 100% azithromycin 100%	High for mortality and mechanical ventilation; high for symptom resolution, infection and adverse events Notes: Non-blinded study. Concealment of allocation probably inappropriate.	information Adverse events: No information Hospitalization: Very low certainty ⊕○○○
Roozbeh et al; ²⁴⁷ Peer reviewed; 2020	Patients with moderate COVID-19. 27 assigned to sofosbuvir/daclatasvir 400/60mg once a day for 7 days and 28 assigned to SOC	Median age 53 ± 16, male 47%, comorbidities 38%	Azithromycin 100%, Hydroxychloroquine 100%	High for symptom resolution, infection and adverse events Notes: Blinding method possibly inappropriate which might have introduced bias to symptoms and adverse events outcomes results.	
<u>Sali et al</u> ; ¹⁸⁰ Peer reviewed; 2020	Patients with moderate to severe COVID-19. 22 assigned to Sofosbuvir 400mg a day and 32 assigned to Lopinavir-Ritonavir 400/100mg every 12 hours	Mean age 56.5 ± 14, male 53.7%, diabetes 33%,	NR	High for mortality and mechanical ventilation; High for symptom resolution, infection and adverse events Notes: Non-blinded study. Concealment of allocation probably inappropriate.	
DISCOVER trial; ²⁴⁸ Mobarak et al; Preprint; 2021	Patients with moderate to severe COVID-19 infection. 541 assigned to sofosbuvir/daclatasvir 400/60mg a day for 10 days and 542 assigned to SOC	Median age 58 ± 54, male 54%, hypertension 34%, diabetes 27.6%, COPD 2.1%, asthma 4.8%, CHD 9.1%	Steroids 69.9%, remdesivir 15.6%, hydroxychloroquine 12.8%, lopinavir- ritonavir 33.1%, azithromycin 22.1%,	Low for mortality and mechanical ventilation; Low for symptom resolution, infection and adverse events	



RCT RESIST trial; ²⁶ Ghati et al;	Patients with moderate to severe	Mean age 53.1 ± 9.2, male 73.3%,	Steroids 27.3%, remdesivir 20.6%,	High for mortality and mechanical ventilation;	certainty of the evidence Mortality: Very low certainty ⊕◯◯◯
Study; publication status	Patients and interventions analyzed	Comorbidities	Additional interventions	Risk of bias and study limitations	Interventions effects vs standard of care and GRADE
Steroids reduce me				in patients with severe CC of severe adverse events	OVID-19 infection with
	sofosbuvir/ledipasvir 400/90 mg a day for 10 days and 40 assigned to SOC	45.1%, COPD 4.9%, CHD 31.7%, cancer 3.6%,		resolution, infection and adverse events Notes: Non-blinded study which might have introduced bias to symptoms and adverse events outcomes results.	
<u>Khalili et al</u> ; ²⁵⁰ Peer reviewed; 2020	Patients with mild to moderate COVID-19. 42 assigned to	Median age 62.2 ± 23.1, hypertension 45.1%, diabetes	Steroids 8.5%, hydroxychloroquine 10.9%,	Low for mortality and mechanical ventilation; High for symptom	
<u>Yadollahzadeh et</u> <u>al</u> ; ¹⁸³ Preprint; 2021	Patients with mild to moderate COVID-19 infection. 58 assigned to sofosbuvir/daclatasvir 400/60mg a day for 10 days and 54 assigned to lopinavir- ritonavir 400/100mg twice a day for 7 days	Mean age 57.4 \pm 15, male 44.6%, hypertension 25%, diabetes 21.4%, COPD 3.6%, CHD 15.2%, CKD 6.2%, immunosuppression 3.6%, cancer 10.7%	Hydroxychloroquine 100%	High for mortality and mechanical ventilation; High for symptom resolution, infection and adverse events Notes: Non-blinded study. Concealment of allocation probably inappropriate.	
<u>Alavi-moghaddam</u> <u>et al</u> ; ²⁴⁹ Preprint; 2021	Patients with severe to critical COVID-19 infection. 27 assigned to Sofosbuvir 400mg a da and 30 assigned to SOC	Mean age 57.2 ± , male 49.1%, hypertension 21%, diabetes 29.8%, COPD 7%, CHD 19.3%, CKD 1.7%, obesity 1.7%	NR	High for mortality and mechanical ventilation; High for symptom resolution, infection and adverse events Notes: Non-blinded study. Concealment of allocation probably inappropriate.	





					
preprint; 2021	COVID-19 infection. 221 assigned to atorvastatin 40mg once a day for 10 days and 219 assigned to SOC	hypertension 28.6%, diabetes 27.7%, CHD 1.1%, CKD 2.4%	hydroxychloroquine 9.9%, tocilizumab 0.6%, convalescent plasma 0.2%	High for symptom resolution, infection and adverse events Notes: Blinding and concealment probably inappropriate	Invasive mechanical ventilation: Very Low certainty ⊕○○○ Symptom resolution or improvement: No information Symptomatic infection (prophylaxis studies): No information Adverse events: No information Hospitalization: No information
Steroids reduce mo				in patients with severe CO of severe adverse events	OVID-19 infection with
Study; publication status	Patients and interventions analyzed	Comorbidities	Additional interventions	Risk of bias and study limitations	Interventions effects vs standard of care and GRADE certainty of the evidence
RCT					
GLUCOCOVID trial; ²⁵¹ Corral- Gudino et al; preprint; 2020	moderate to severe COVID-19 infection. 56 assigned to methylprednisolone	Mean age 69.5 ± 11.5, male 61.9%, hypertension 47.6%, diabetes 17.5%, chronic lung disease 7.9%, cerebrovascular disease 12.7%	Hydroxychloroquine 96.8%, lopinavir- ritonavir 84.1%, azithromycin 92%	High for mortality and invasive mechanical ventilation; high for symptom resolution, infection and adverse events Notes: Non-blinded study. Concealment of allocation probably inappropriate.	Mortality: RR 0.90 (95%Cl 0.80 to 1.02); RD -1.6% (95%Cl -3.2% to 0.3%); Moderate certainty ⊕⊕⊕○ Invasive mechanical ventilation: RR 0.87 (95%Cl 0.72 to 1.05); RD -2.2% (95%Cl -4.8% to
Metcovid trial; ²⁵² Prado Jeronimo et al; peer-reviewed; 2020	Patients with severe COVID-19 infection. 194 assigned to methylprednisolone	Mean age 55 ± 15, male 64.6%, hypertension 48.9%, diabetes 29.1%,	Remdesivir 0%, tocilizumab 0%, convalescent plasma 0%	Low for mortality and invasive mechanical ventilation; low for symptom resolution,	0.8%); Moderate certainty ⊕⊕⊕⊖ Symptom resolution or





RECOVERY - Dexamethasone trial; ²⁵³ Horby et al; peer-reviewed; 2020	for 5 days and 199 assigned to standard of care Patients with moderate to critical COVID-19 infection. 2104 assigned to Dexa 6mg once daily for 10 days and 4321 assigned to standard of care	0.5%, asthma 2.5%, coronary heart disease 6.9%, alcohol use disorder 27%, liver disease 5.5% Mean age 66.1 ± 15.7, male 64%, diabetes 24%, chronic lung disease 21%, asthma NR%, coronary heart disease 27%, chronic kidney disease 8%, liver disease 2%, any comorbidities 56%	Steroids NA%, remdesivir 0.08%, hydroxychloroquine 1%, lopinavir-ritonavir 0.5%, tocilizumab 3%, azithromycin 25%	events Low for mortality and invasive mechanical ventilation; some concerns for symptom resolution, infection and adverse events Notes: Non-blinded study which might have introduced bias to symptoms and adverse events outcomes results.	1.27 (95%Cl 0.98 to 1.65); RD 16.4% (95%Cl -1.2% to 39.4%); Low certainty ⊕⊕○○ Symptomatic infection (prophylaxis studies): No information Severe adverse events: RR 0.89 (95%Cl 0.68 to 1.17); RD -1.1% (95%Cl -3.3% to 1.7%); Low certainty ⊕⊕○○ Hospitalization: No information
DEXA-COVID19 trial; ²⁵⁴ Villar et al; unpublished; 2020	Patients with severe to critical COVID-19. Seven assigned to dexamethasone 20 mg a day for 5 days followed by 10 mg a day for 5 days and 12 assigned to standard of care	NR	NR	Low for mortality and invasive mechanical ventilation Notes: RoB judgment from published SR	
<u>CoDEX trial</u> ; ²⁵⁵ Tomazini et al; peer-reviewed; 2020	Patients with critical COVID-19. 151 assigned to dexamethasone 20 mg a day for 5 days followed by 10 mg a day for 5 days and 148 assigned to standard of care	Mean age 61.4 ± 14.4, male 62.5%, hypertension 66.2%, diabetes 42.1%, coronary heart disease 7.7%, chronic kidney disease 5.3%, obesity 27%	hydroxychloroquine 21.4%, azithromycin 71.2%, ATB 87%	Low for mortality and invasive mechanical ventilation; high for symptom resolution, infection and adverse events Notes: Non-blinded study which might have introduced bias to symptoms and adverse events outcomes results.	
REMAP-CAP <u>trial</u> ; ²⁵⁶ Arabi et al; peer-reviewed; 2020	Patients with severe to critical COVID-19. 278 assigned to hydrocortisone 50 mg every 6 hours for 7	Mean age 59.9 ± 13, male 71%, diabetes 32%, chronic lung disease 20.3%, coronary heart disease	NR	Low for mortality and invasive mechanical ventilation; high for symptom resolution, infection and adverse	



	days and 99 assigned to standard of care	7.5%, chronic kidney disease 9.2%, immunosuppression 4.9%		events Notes: Non-blinded study which might have introduced bias to symptoms and adverse events outcomes results.	
COVID STEROID trial; ²⁵⁴ Petersen et al; Unpublished; 2020	Patients with severe to critical COVID-19. 15 assigned to hydrocortisone 200 mg a day for 7 days and 14 assigned to standard of care	NR	NR	Low for mortality and invasive mechanical ventilation Notes: Risk of bias judgment from published SR	
CAPE COVID trial; ²⁵⁷ Dequin et al; peer-reviewed; 2020	to critical COVID-19. 76 assigned to Hydrocortisone		Remdesivir 3.4%, hydroxychloroquine 46.9%, lopinavir- ritonavir 14.1%, tocilizumab 2%, azithromycin 34.2%	Low for mortality and invasive mechanical ventilation; Low for symptom resolution, infection and adverse events	
<u>Steroids-SARI</u> <u>trial</u> ; ²⁵⁴ Unpublished; 2020	Patients with severe to critical COVID-19. 24 assigned to Methylprednisolone 40 mg twice a day for 5 days and 23 assigned to standard of care	NR	NR	Low for mortality and invasive mechanical ventilation Notes: Risk of bias judgment from published SR	
<u>Farahani et al</u> ; ²⁵⁸ preprint; 2020	Patients with severe to critical COVID-19. 14 assigned to methylprednisolone 1000 mg/day for three days followed by prednisolone 1 mg/kg for 10 days, and 15 assigned to standard of care	Mean age 64 ± 13.5	Hydroxychloroquine 100%, lopinavir- ritonavir 100%, azithromycin 100%	High for mortality and invasive mechanical ventilation; high for symptom resolution, infection and adverse events Notes: Non-blinded study. Concealment of allocation probably inappropriate.	



148

	1			1	
Edalatifard et al; ²⁵⁹ peer-reviewed; 2020	Patients with severe COVID-19. 34 assigned to methylprednisolone 250 mg/day for 3 days and 28 assigned to standard of care	Mean age 58.5 ± 16.6 , male 62.9% , hypertension 32.3% , diabetes 35.5% , chronic lung disease 9.7%, coronary heart disease 17.7% , chronic kidney disease 11.3% , cancer 4.8%	Hydroxychloroquine 100%, lopinavir- ritonavir 100%	High for mortality and invasive mechanical ventilation; high for symptom resolution, infection and adverse events Notes: Non-blinded study. Concealment of allocation probably inappropriate.	
Tang et al; ²⁶⁰ Peer reviewed; 2020	Patients with moderate to severe COVID-19. 43 assigned to methylprednisolone 1 mg/kg for 7 days and 43 assigned to SOC	Median age 56 ± 27, male 47.7%, hypertension 36%, diabetes 9.3%, COPD 3.5%, asthma 2.4%, CHD 7%, CKD 1.2%	NR	Low for mortality and mechanical ventilation; Low for symptom resolution, infection and adverse events	
<u>Jamaati et al</u> ; ²⁶¹ Peer-reviewed ; 2020	Patients with moderate to severe COVID-19. 25 assigned to dexamethasone 20mg a day for 5 days followed by 10mg a day until day 10 and 25 assigned to SOC	Median age 62 ± 16.5, male 72%, hypertension 50%, diabetes 54%, COPD 20%, CHD 14%	NR	High for mortality and mechanical ventilation; High for symptom resolution, infection and adverse events Notes: Non-blinded study. Concealment of allocation probably inappropriate.	
Rashad et al; ²⁶² peer reviewed; 2021	Patients with severe to critical COVID-19 infection. 75 assigned to dexamethasone 4mg/kg a day for 3 days followed by 8mg a day for 10 days and 74 assigned to TCZ		NR	High for mortality and mechanical ventilation; high for symptom resolution, infection and adverse events Notes: Non-blinded study. Concealment of allocation probably inappropriate. Significant lost to follow-up as patients who died in the first 3 days after randomization were excluded.	





Ranjbar et al; ²⁶³ Preprint; 2020	Patients with severe to critical COVID-19 infection. 44 assigned to Methylprednisolone 2mg/kg daily for 5 days followed by tapering using same scheme at half dose every 5 days, 42 assigned to dexamethasone 6mg a day for 10 days	30.2%, CKD 2.3%, Steroid	NR s (inhaled) may decrease hos[pitali	Some concerns for mortality and mechanical ventilation; Some concerns for symptom resolution, infection and adverse events Notes: Unbalanced prognostic factors (age and gender)	Mortality: Very low certainty ⊕○○○ Invasive mechanical ventilation: Very low certainty ⊕○○○ Symptom resolution or information Symptomatic infection (prophylaxis studies): No information Adverse events: No information Hospitalization: No information
Study; publication status	Patients and interventions analyzed	Comorbidities	Additional interventions	Risk of bias and study limitations	Interventions effects vs standard of care and GRADE certainty of the evidence
RCT					
STOIC trial; ²⁶⁴ Ramakrishnan et al; peer reviewed ; 2020	Patients with mild to moderate COVID-19. 71 assigned to budesonide (inh) 800µg twice a day and 69 assigned to SOC	Mean age 45 ± 56, male 42.4%	NR	Low for mortality and mechanical ventilation; High for symptom resolution, infection and adverse events Notes: Non-blinded study which might have introduced bias to symptoms and adverse events outcomes results.	ventilation: Very low certainty ⊕○○○ Symptom resolution or improvement: RR 1.10 (95%CI 1.03 to 1.17); RD 6%
PRINCIPLE trial; ²⁶⁵ Yu et al; preprint;	Patients with mild to moderate COVID-19	Mean age 68.2 , male 46.3%, hypertension	NR	Some Concerns for mortality and	(95%Cl 1.8% to 10.3%); Low certainty ⊕⊕⊖⊖





2021	infection. 751 assigned to budesonide (inh) 800µg twice daily for 14 days and 1028 assigned to SOC	21.9%, diabetes 20.5%, COPD 18.3%, CHD 15.4%, disease 6.2%		mechanical ventilation; Some Concerns for symptom resolution, infection and adverse events Notes: Non-blinded study. Significant lost to follow-up	Symptomatic infection (prophylaxis studies): No information Hospitalization: RR 0.82 (95%CI 0.61 to 1.12); RD -1.3% (95%CI -2.8% to 0.9%); Low certainty ⊕⊕◯◯ Adverse events: No information
	Uncertai	Sulo inty in potential benefits a	dexide nd harms. Further resea	rch is needed.	
Study; publication status	Patients and interventions analyzed	Comorbidities	Additional interventions	Risk of bias and study limitations	Interventions effects vs standard of care and GRADE certainty of the evidence
RCT					
ERSul trial; ²⁶⁶ Gonzalez Ochoa et al; preprint; 2020	Patients with mild (early within 3 days of onset) COVID-19. 124 assigned to sulodexide 500 RLU twice a day for 3 weeks and 119 assigned to standard of care	Median age 52 ± 10.6, male 47.4%, hypertension 34.2%, diabetes 22.2%, COPD 23%, coronary heart disease 21%,	Steroids 62.5%, hydroxychloroquine 33.7%, ivermectin 43%	Some Concerns for mortality and mechanical ventilation; some concerns for symptom resolution, infection and adverse events Notes: Significant loss to follow up.	Mortality: Very low certainty ⊕○○○Invasive mechanical ventilation: Very low certainty ⊕○○○Symptom resolution or improvement: No informationSymptomatic infection (prophylaxis studies): No informationAdverse events: Very low certainty ⊕○○○Hospitalization: Very low certainty



					000				
TD-0903 (inhaled JAK-inhibitor) Uncertainty in potential benefits and harms. Further research is needed.									
Study; publication status	Patients and interventions analyzed	Comorbidities	Additional interventions	Risk of bias and study limitations	Interventions effects vs standard of care and GRADE certainty of the evidence				
RCT	-								
Singh et al; ²⁶⁷ Preprint; 2021	Patients with severe to critical COVID-19 infection. 19 assigned to TD-0903 1-10mg once a day for 7 days and 6 assigned to SOC	Mean age 57.1 ± 12.3, male 68%, hypertension 68%, diabetes 40%	Steroids 92%, remdesivir 12%,	High for mortality and mechanical ventilation; High for symptom resolution, infection and adverse events Notes: Non-blinded study. Concealment of allocation probably inappropriate.	Mortality: Very low certainty ⊕○○○Invasive mechanical ventilation: No informationSymptom resolution or improvement: No informationSymptomatic informationSymptomatic informationSymptomatic informationSymptomatic informationSymptomatic informationSymptomatic informationHospitalization: No information				
	Uncerta	Teln inty in potential benefits a	nisartan and harms. Further rese	arch is needed.					
Study; publication status	Patients and interventions analyzed	Comorbidities	Additional interventions	Risk of bias and study limitations	Interventions effects vs standard of care and GRADE certainty of the evidence				
RCT									
<u>Duarte et al</u> ; ²⁶⁸ preprint; 2020	Patients with mild to severe COVID-19	Mean age 61.9 ± 18.2, male 61.5%,	NR	High for mortality and invasive mechanical	Mortality: Very low certainty ⊕⊖⊖⊖				



	infection. 38 assigned to Telmisartan 80 mg twice daily and 40 assigned to standard of care	hypertension 30.7%, diabetes 11.5%, chronic lung disease 11.5%, asthma 1.3%, chronic kidney disease 2.6%, cerebrovascular disease 7.7%, obesity 12.8%		ventilation; high for symptom resolution, infection and adverse events Notes: Non-blinded study. Concealment of allocation probably inappropriate.	Invasive mechanical ventilation: Very low certainty ⊕○○○ Symptom resolution or improvement: No information Symptomatic infection (prophylaxis studies): No information Adverse events: No information Hospitalization: No information
	Uncerta	Thali inty in potential benefits a	idomide and harms. Further resea	arch is needed	
Study;					
publication status	Patients and interventions analyzed	Comorbidities	Additional interventions	Risk of bias and study limitations	Interventions effects vs standard of care and GRADE certainty of the evidence
publication	interventions	Comorbidities			effects vs standard of care and GRADE certainty of the





Tocilizum Study; publication status	nab probably reduces mo Patients and interventions analyzed		lizumab ntilation requirements v Additional interventions	vithout increasing severe a Risk of bias and study limitations	Adverse events: Very low certainty ⊕○○○ Hospitalization: No information dverse events. Interventions effects vs standard of care and GRADE
RCT					certainty of the evidence
COVACTA trial; Rosas et al; ²⁷⁰ peer-reviewed; 2020	Patients with severe COVID-19. 294 assigned to tocilizumab 8 mg/kg once and 144 assigned to standard of care	Mean age 60.8 ± 14, male 70%, hypertension 62.1%, diabetes 38.1%, chronic lung disease 16.2%, coronary heart disease 28%, obesity 20.5%	Steroids 42.2%, convalescent plasma 3.6%, Antivirals 31.5%	Low for mortality and invasive mechanical ventilation; low for symptom resolution, infection and adverse events	Mortality: RR 0.89 (95%CI 0.77 to 1.03); RD -1.8% (95%CI -3.7% to 0.5%); Moderate certainty ⊕⊕⊕⊖ Invasive mechanical
Wang et al; ²⁷¹ preprint; 2020	Patients with moderate to severe COVID-19. 34 assigned to tocilizumab 400 mg once or twice and 31 assigned to standard of care	Median age 63 ± 16, male 50.8%, hypertension 30.8%, diabetes 15.4%	NR	High for mortality and invasive mechanical ventilation; high for symptom resolution, infection and adverse events Notes: Non-blinded study. Concealment of allocation probably inappropriate.	ventilation: RR 0.83 (95%Cl 0.77 to 0.89); RD -2.9% (95%Cl -4% to - 1.9%); High certainty ⊕⊕⊕⊕ Symptom resolution or improvement: RR 1.10 (95%Cl 0.99 to 1.22); RD 6% (95%Cl -0.6% to 13.3%); Low
<u>Zhao et al</u> ; ⁹¹ peer- reviewed; 2020	Patients with moderate to critical COVID-19 infection. 13 assigned to favipiravir 3200 mg once followed by 600mg twice a day for 7 days, 7 assigned to tocilizumab 400 mg once or twice and 5	Mean age 72 ± 40, male 54%, hypertension 42.3%, diabetes 11.5%, coronary heart disease 23.1%	NR	High for mortality and invasive mechanical ventilation; High for symptom resolution, infection and adverse events Notes: Non-blinded study. Concealment of allocation probably	certainty ⊕⊕⊖⊖ Symptomatic infection (prophylaxis studies): No information Adverse events: RR 0.89 (95%Cl 0.75 to 1.07); RD - 1.1% (95%Cl -2.6%





	assigned to favipiravir plus tocilizumab			inappropriate.	to 0.7%); Moderate certainty ⊕⊕⊕⊖
RCT-TCZ-COVID- <u>19 trial;</u> ²⁷² Salvarani et al; peer-reviewed; 2020	Patients with severe COVID-19. 60 assigned to tocilizumab 8 mg/kg twice on day 1 and 66 assigned to standard of care	-	Hydroxychloroquine 91.3%, azithromycin 20.6%, antivirals 41.3%	Low for mortality and mechanical ventilation; high for symptom resolution, infection and adverse events Notes: Non-blinded study which might have introduced bias to symptoms and adverse events outcomes results.	Hospitalization: No information
BACC Bay Tocilizumab Trial trial; ²⁷³ Stone et al; peer-reviewed; 2020	Patients with severe COVID-19. 161 assigned to tocilizumab 8 mg/kg once and 81 assigned to standard of care	Median age 59.8 ± 15.1, male 58%, hypertension 49%, diabetes 31%, COPD 9%, asthma 9%, coronary heart disease 10%, chronic kidney disease 17%, cancer 12%,	Steroids 9.5%, remdesivir 33.9%, hydroxychloroquine 3.7%,	Low for mortality and mechanical ventilation; low for symptom resolution, infection and adverse events	
CORIMUNO-TOCI <u>1 trial</u> ; ²⁷⁴ Hermine et al; peer- reviewed; 2020	Patients with moderate to severe COVID-19. 63 assigned to tocilizumab 8 mg/kg once followed by an optional 400 mg dose on day 3 and 67 assigned to standard of care	Median age 63.6 ± 16.2, male 67.7%, diabetes 33.6%, COPD 4.7%, asthma 6.3%, coronary heart disease 31.2%, chronic kidney disease 14%, cancer 7%,	Steroids 43%, remdesivir 0.7%, hydroxychloroquine 6.2%, lopinavir- ritonavir 3%, azithromycin 15.4%,	Low for mortality and mechanical ventilation; High for symptom resolution, infection and adverse events Notes: Non-blinded study which might have introduced bias to symptoms and adverse events outcomes results.	
EMPACTA trial; ²⁷⁵ Salama et al; preprint; 2020	Patients with moderate to severe COVID-19. 249 assigned to tocilizumab 8 mg/kg once and 128 assigned to standard of care	Mean age 55.9 ± 14.4 , male 59.2% , hypertension 48.3% , diabetes 40.6% , COPD 4.5%, asthma $11.4%$, coronary heart disease 1.9%, cerebrovascular disease 3.4% , obesity 24.4%	Steroids 59.4%, remdesivir 54.6%,	Low for mortality and mechanical ventilation; low for symptom resolution, infection and adverse events	





REMAP-CAP - tocilizumab trial; ²⁴³ Gordon et al; peer- reviewed; 2020	assigned to TCZ	Mean age 61.4 ± 12.7, male 72.7%, diabetes 35.4%, COPD 24%, CHD 10.2%, immunosuppressive therapy 1.4%, cancer %, obesity %	Steroids 75.6%, remdesivir 32.8%, hydroxychloroquine %, lopinavir-ritonavir %, tocilizumab %, azithromycin %, convalescent plasma %	Low for mortality and mechanical ventilation; high for symptom resolution, infection and adverse events Notes: Non-blinded study which might have introduced bias to symptoms and adverse events outcomes results.	
<u>Veiga et al</u> ; ²⁷⁶ peer reviewed; 2020	Patients with severe to critical COVID-19. 65 assigned to TCZ 8mg/kg once and 64 assigned to SOC	Mean age 57.4 ± 14.6, male 68%, hypertension 49.6%, diabetes 32.6%, COPD 3%, CHD 5.5%, cancer 7%,	Steroids 71.3%	Low for mortality and mechanical ventilation; Some Concerns for symptom resolution, infection and adverse events Notes: Non-blinded study which might have introduced bias to symptoms and adverse events outcomes results.	
RECOVERY-TCZ trial; ²⁷⁷ Horby et al; peer reviewed; 2020	Patients with severe to critical COVID-19. 2022 assigned to TCZ 400-800mg once or twice and 2094 assigned to SOC	Mean age 63.6 ± 13.6, male 67.3%, diabetes 28.5%, COPD 23%, asthma %, CHD 23%, CKD 5.5%	Steroids 82%, hydroxychloroquine 2%, lopinavir-ritonavir 3%, tocilizumab %, azithromycin 9%,	Low for mortality and mechanical ventilation; Some Concerns for symptom resolution, infection and adverse events Notes: Non-blinded study which might have introduced bias to symptoms and adverse events outcomes results.	





	Uncerta	Tri inty in potential benefits	AZAVIRIN and harms. Further rese	earch is needed.	
Study; publication status	Patients and interventions analyzed	Comorbidities	Additional interventions	Risk of bias and study limitations	Interventions effects vs standard of care and GRADE certainty of the evidence
RCT					
Wu et al; ²⁷⁸ peer- reviewed; 2020	Patients with mild to critical COVID-19. 26 assigned to triazavirin 250 mg orally three or four times a day for 7 days and 26 assigned to standard of care	diabetes 15.4%, chronic lung disease	Steroids 44.2%, hydroxychloroquine 26.9%, lopinavir- ritonavir 9.6%, antibiotics 69.2%, interferon 48.1%, umifenovir 61.5%, ribavirin 28.9%,	Low for mortality and invasive mechanical ventilation; low for symptom resolution, infection and adverse events	Mortality: Very low certainty ⊕○○○ Invasive mechanical ventilation: No information Symptom resolution or improvement: Very low certainty ⊕○○○ Symptomatic infection (prophylaxis studies): No information Adverse events: Very low certainty ⊕○○○ Hospitalization: No information
	Uncerta	Um inty in potential benefits	ifenovir and harms. Further rese	earch is needed.	
Study; publication status	Patients and interventions analyzed	Comorbidities	Additional interventions	Risk of bias and study limitations	Interventions effects vs standard of care and GRADE certainty of the evidence
RCT					
<u>Chen et al</u> ; ⁸¹ preprint; 2020	Patients with moderate to critical COVID-19 infection.	Mean age NR ± NR, male 46.6%, hypertension 27.9%,	NR	High for mortality and invasive mechanical ventilation; high for	Mortality: No information





	116 assigned to favipiravir 1600 mg twice the first day followed by 600 mg twice daily for 7 days and 120 assigned to Umifenovir 200 mg three times daily for 7 days	diabetes 11.4%		symptom resolution, infection and adverse events Notes: Non-blinded study. Concealment of allocation probably inappropriate.	Invasive mechanical ventilation: No information Symptom resolution or improvement: No information Symptomatic
<u>ELACOI trial;</u> Li et al; ¹⁷⁶ peer- reviewed; 2020	Patients with moderate to severe COVID-19 infection. 34 assigned to Lopinavir-Ritonavir 200/50 mg twice daily for 7-14 days, 35 assigned to Umifenovir and 17 assigned to standard of care	Mean age 49.4 ± 14.7, male 41.7%	Steroids 12.5%, IVIG 6.3%	Low for mortality and invasive mechanical ventilation; high for symptom resolution, infection and adverse events Notes: Non-blinded study which might have introduced bias to symptoms and adverse events outcomes results.	infection (prophylaxis studies): No information Adverse events: No information Hospitalization: No information
<u>Nojomi et al</u> ; ²⁷⁹ preprint; 2020	Patients with severe COVID-19. 50 assigned to umifenovir 100 mg two twice a day for 7 to 14 days and 50 assigned to Lopinavir- ritonavir 400 mg a day for 7 to 14 days	Mean age 56.4 ± 16.3, male 60%, hypertension 39%, diabetes 28%, asthma 2%, coronary heart disease 9%, chronic kidney disease 2%	Hydroxychloroquine 100%	Low for mortality and invasive mechanical ventilation; high for symptom resolution, infection and adverse events Notes: Non-blinded study which might have introduced bias to symptoms and adverse events outcomes results.	
<u>Yethindra et al</u> ; ²⁸⁰ peer-reviewed; 2020	Patients with mild COVID-19. 15 assigned to umifenovir 200 mg three times a day for 1 to 5 days and 15 assigned to standard of care	Mean age 35.5 ± 12.1, male 60%	NR	High for mortality and invasive mechanical ventilation; high for symptom resolution, infection and adverse events Notes: Non-blinded study. Concealment of allocation probably inappropriate.	



<u>Ghaderkhani S et</u> <u>al (Tehran</u> <u>University of</u> <u>Medical Sciences)</u> <u>trial</u> ; ²⁸¹ Ghaderkhani et al; preprint; 2020	Patients with mild to moderate COVID-19. 28 assigned to Umifenovir 200 mg three times a day for 10 days and 25 assigned to standard of care	Mean age 44.2 ± 19, male 39.6%,	Hydroxychloroquine 100%	High for mortality and mechanical ventilation; High for symptom resolution, infection and adverse events Notes: Non-blinded study. Concealment of allocation probably inappropriate.	
	Uncerta	Vita inty in potential benefits a	amin C and harms. Further rese	arch is needed.	
Study; publication status	Patients and interventions analyzed	Comorbidities	Additional interventions	Risk of bias and study limitations	Interventions effects vs standard of care and GRADE certainty of the evidence
RCT	•		•		
<u>Zhang et al</u> ; ²⁸² preprint; 2020	Patients with severe COVID-19 infection. 26 assigned to vitamin C 12 gr twice a day for 7 days and 28 assigned to standard of care	Mean age 67.4 ± 12.4 , male 66.7% , hypertension 44.4% , diabetes 29.6% , chronic lung disease 5.6%, coronary heart disease 22.2% , chronic kidney disease 1.85% , cancer 5.6% , nervous system disease 20.4%	NR	High for mortality and invasive mechanical ventilation; high for symptom resolution, infection and adverse events Notes: Non-blinded study. Concealment of allocation probably inappropriate.	Mortality: Very low certainty ⊕○○ Invasive mechanical ventilation: Very low certainty ⊕○○○ Symptom resolution or improvement: Very low certainty
<u>Kumari et al</u> ; ²⁸³ Peer reviewed; 2020	Patients with severe COVID-19. 75 assigned to Vit C 50mg/kg a day and 75 assigned to SOC	Mean age 52.5 ± 11.5	NR	High for mortality and mechanical ventilation; High for symptom resolution, infection and adverse events Notes: Non-blinded study. Concealment of allocation probably inappropriate.	 ⊕○○○ Symptomatic infection (prophylaxis studies): No information Adverse events: No information Hospitalization: Very low certainty
<u>Jamali Moghadam</u> <u>Siahkali et a</u> l; ²⁸⁴ Preprint; 2020	Patients with severe to critical COVID-19. 30 assigned to Vit C 5gr a day for 5 days	Mean age 59.2 ± 17, male 50%, hypertension 41.6%, diabetes 38.3%, COPD	Hydroxychloroquine 100%, lopinavir- ritonavir 100%	High for mortality and mechanical ventilation; High for symptom resolution, infection and	⊕000



					Γ
COVIDAtoZ - Vit C	and 30 assigned to SOC Patients with mild	10%, Mean age 45.2 ± 14.6,	Steroids 8.4%,	adverse events Notes: Non-blinded study. Concealment of allocation probably inappropriate.	
trial, ²⁸⁵ Thomas et al; peer reviewed; 2020	COVID-19. 48 assigned to Vit C 8000mg a day and 50 assigned to SOC	male 38.3%, hypertension 32.7%, diabetes 13.6%, COPD %, asthma 15.4%		mechanical ventilation; Some Concerns for symptom resolution, infection and adverse events	
				Notes: Non-blinded study which might have introduced bias to symptoms and adverse events outcomes results.	
	Uncertai	Vit: inty in potential benefits a	nmin D nd harms. Further resea	arch is needed.	
Study; publication status	Patients and interventions analyzed	Comorbidities	Additional interventions	Risk of bias and study limitations	Interventions effects vs standard of care and GRADE certainty of the evidence
publication	interventions	Comorbidities			effects vs standard of care and GRADE certainty of the
publication status	interventions	Mean age 52.95 ± 10, male 59.2%, hypertension 34.2%, diabetes 10.5%, chronic lung disease			effects vs standard of care and GRADE certainty of the





Murai et al; ²⁸⁸ peer-reviewed; 2020	assigned to standard of care Patients with severe COVID-19. 117 assigned to vitamin D 200,000 IU once and 120 assigned to standard of care	Mean age 56.3 ± 14.6, male 56.3%, hypertension 52.5%, diabetes 35%, COPD %, asthma 6.3%, coronary heart disease 13.3%, chronic kidney disease 1%,	NR	Notes: Non-blinded study. Concealment of allocation probably inappropriate. Low for mortality and mechanical ventilation; Low for symptom resolution, infection and adverse events	Adverse events: Very low certainty ⊕○○○ Hospitalization: No information
Lakkireddy et al; ²⁸⁹ preprint; 2021	Patients with mild to moderate with low plasmatic vitamin D COVID-19 infection. 44 assigned to Vit D 60000 IU a day for 8 to 10 days and 43 assigned to SOC	Mean age 45.5 ± 13.3, male 75%	NR	High for mortality and mechanical ventilation; High for symptom resolution, infection and adverse events Notes: Non-blinded study. Concealment of allocation probably inappropriate.	
		swine glyco-hum inty in potential benefits a			
Study; publication status	Patients and interventions analyzed	Comorbidities	Additional interventions	Risk of bias and study limitations	Interventions effects vs standard of care and GRADE certainty of the evidence
RCT					
POLYCOR trial; ²⁹⁰ Gaborit et al; preprint; 2021	Patients with severe COVID-19 infection. 12 assigned to XAV- 19 0.5 to 2 mg/kg on days 1 and 5 and 5 assigned to SOC	Mean age 71 ± 24, male 64.7%, hypertension 47.1%, diabetes 11.8%, COPD %, asthma 17.6%, CHD 29.4%, CKD 5.9%, cancer 11.8%, obesity 17.6%	Steroids 100%, remdesivir 47.1%	Low for mortality and mechanical ventilation; low for symptom resolution, infection and adverse events	Mortality: Very low certainty ⊕○○○ Invasive mechanical ventilation: No information Symptom resolution or improvement: No information Symptomatic





	1	1			
					infection (prophylaxis studies): No information
					Adverse events: Very low certainty ⊕○○○
					Hospitalization: No information
	Uncerta	inty in potential benefits a	Linc and harms. Further resea	urch is needed.	
Study; publication status	Patients and interventions analyzed	Comorbidities	Additional interventions	Risk of bias and study limitations	Interventions effects vs standard of care and GRADE certainty of the evidence
RCT			-		
<u>Hassan et al</u> ; ²⁹¹ preprint; 2020	Patients with mild to critical COVID-19. 49 assigned to zinc 220 mg twice a day and 56 assigned to standard of care	Mean age 45.9 ± 17.5, male 58.2%, hypertension 10.4%, diabetes 11.2%, coronary heart disease 3%,	NR	High for mortality and mechanical ventilation; high for symptom resolution, infection and adverse events Notes: Concealment of allocation probably inappropriate.	Mortality: Very low certainty ⊕○○○ Invasive mechanical ventilation: Very low certainty ⊕○○○ Symptom resolution or
Abd-Elsalam et al; ²⁹² peer- reviewed; 2020	assigned to zinc 220	Mean age 43 ± 14, male 57.7%, hypertension 18.4%, diabetes 12.9%	Hydroxychloroquine 100%,	High for mortality and mechanical ventilation; high for symptom resolution, infection and adverse events Notes: Non-blinded study. Concealment of allocation probably inappropriate.	improvement: Very low certainty ⊕○○○ Symptomatic infection (prophylaxis studies): Very low certainty ⊕○○ Adverse events: No information
<u>Abdelmaksoud et</u> <u>al</u> ; ²⁹³ Peer reviewed; 2020	Patients with mild to critical COVID-19. 49 assigned to Zinc 220mg twice a day and 56 assigned to SOC	NR	NR	High for mortality and mechanical ventilation; High for symptom resolution, infection and adverse events	Hospitalization: Very low certainty ⊕○○○



				Notes: Non-blinded
				study. Concealment of allocation probably inappropriate.
<u>COVIDAtoZ -Zinc</u> <u>trial</u> ; ²⁸⁵ Thomas et al; ; 2020	Patients with mild COVID-19. 58 assigned to Zinc 50mg a day and 50 assigned to SOC	Mean age 45.2 ± 14.6, male 38.3%, hypertension 32.7%, diabetes 13.6%, COPD %, asthma 15.4%	Steroids 8.4%,	Low for mortality and mechanical ventilation; Some Concerns for symptom resolution, infection and adverse events
				Notes: Non-blinded study which might have introduced bias to symptoms and adverse events outcomes results.
ZINC COVID trial; ²⁹⁴ Patel et al; Peer reviewed; 2020	Patients with severe to critical COVID-19. 15 assigned to Zinc 0.24 mg/kg a day for 7 days and 18 assigned to SOC	Mean age 61.8 ± 16.9, male 63.6%, hypertension 48.4%, diabetes 18.2%, COPD 6%, CHD 21.2%,	Steroids 75.8%, remdesivir 30.3%,	Low for mortality and mechanical ventilation; Low for symptom resolution, infection and adverse events
Seet et al; ¹²⁹ peer reviewed; 2021	Patients exposed to COVID-19 infection. 634 assigned to zinc 80 mg and 500mg a day for 42 days and 619 assigned to SOC (vitamin C)	Mean age 33 , male 100%, hypertension 1%, diabetes 0.3%	NR	Low for mortality and mechanical ventilation; High for symptom resolution, infection and adverse events Notes: Non-blinded study which might have introduced bias to
				symptoms and adverse events outcomes results.





	α-Lipoic acid Uncertainty in potential benefits and harms. Further research is needed.					
Study; publication status	Patients and interventions analyzed	Comorbidities	Additional interventions	Risk of bias and study limitations	Interventions effects vs standard of care and GRADE certainty of the evidence	
RCT	•					
Zhong et al; ²⁹⁵ preprint; 2020	Patients with critical COVID-19 infection. 8 assigned to α-Lipoic acid 1200 mg infusion once daily for 7 days and 9 assigned to standard of care	hypertension 47%,	NR	Low for mortality and invasive mechanical ventilation; high for symptom resolution, infection and adverse events Notes: Non-blinded study which might have introduced bias to symptoms and adverse events outcomes results.	Mortality: Very low certainty ⊕○○○ Invasive mechanical ventilation: No information Symptom resolution or improvement: No information Symptomatic infection (prophylaxis studies): No information Adverse events: No information Hospitalization: No information	





Appendix 1. Summary of findings tables

Summary of findings table 1.

Population: Patients with severe COVID-19 disease Intervention: Steroids Comparator: Standard of care

Outcome Timeframe	Study results and measurements	Absolute effect Standard of care	ct estimates Steroids	Certainty of the Evidence (Quality of evidence)	Plain text summary
Mortality 28 days	Relative risk: 0.9 (CI 95% 0.8 - 1.02) Based on data from 8000 patients in 12 studies	160 per 1000 Difference: 10 100 (CI 95% 32 fev	0	Moderate Due to serious imprecision ¹	Steroids probably decreases mortality
Mechanical ventilation 28 days	Relative risk: 0.87 (CI 95% 0.72 - 1.05) Based on data from 5942 patients in 6 studies Follow up 28	172 per 1000 Difference: 22 100 (CI 95% 48 few	0	Moderate Due to serious imprecision ²	Steroids probably decreases mechanical ventilation
Symptom resolution or improvement 28 days	Relative risk: 1.27 (CI 95% 0.98 - 1.65) Based on data from 646 patients in 5 studies	606 per 1000 Difference: 16 100 (CI 95% 12 few	0	Moderate Due to serious risk of bias ³	Steroids probably increases symptom resolution or improvement
Severe adverse events 28 days	Relative risk: 0.89 (CI 95% 0.68 - 1.17) Based on data from 833 patients in 6 studies	102 per 1000 Difference: 11 100 (CI 95% 33 few	0	Low Due to serious risk of bias, Due to serious imprecision ⁴	Steroids may have little or no difference on severe adverse events

1. Imprecision: Serious. 95%CI includes no mortality reduction;

2. Imprecision: Serious. 95%CI include no IVM reduction;

 Risk of bias: Serious. Inadequate/lack of blinding of participants and personnel, resulting in potential for performance bias, Inadequate/lack of blinding of outcome assessors, resulting in potential for detection bias;

4. **Risk of bias: Serious.** Inadequate/lack of blinding of participants and personnel, resulting in potential for performance bias, Inadequate/lack of blinding of outcome assessors, resulting in potential for detection bias; **Imprecision: Serious.** Low number of patients;





Summary of findings table 2.

Population: Patients with COVID-19 infection Intervention: Remdesivir Comparator: Standard of care

Outcome Timeframe	Study results and measurements	Absolute ef	fect estimates Remdesivir	Certainty of the Evidence (Quality of evidence)	Plain text summary
Mortality 28 days	Relative risk: 0.94 (CI 95% 0.82 - 1.08) Based on data from 7330 patients in 4 studies Follow up Median 28 days	1	150 per 1000 10 fewer per 000 iewer - 13 more)	Low Due to serious imprecision, Due to serious risk of bias ¹	Remdesivir may decrease mortality slightly
Mechanical ventilation 28 days	Relative risk: 0.65 (CI 95% 0.39 - 1.11) Based on data from 6551 patients in 4 studies Follow up Median 28 days	1	112 per 1000 61 fewer per 000 fewer - 19 more)	Low Due to serious risk of bias, Due to serious imprecision ²	Remdesivir may decrease mechanical ventilation requirements
Symptom resolution or improvement 28 days	Relative risk: 1.17 (CI 95% 1.03 - 1.33) Based on data from 1873 patients in 3 studies Follow up 28 days	1	709 per 1000 103 more per 000 nore - 200 more)	Low Due to serious risk of bias, Due to serious imprecision ³	Remdesivir may improve symptom resolution or improvement
Severe adverse events	Relative risk: 0.8 (CI 95% 0.48 - 1.33) Based on data from 1869 patients in 3 studies	1	82 per 1000 20 fewer per 000 ewer - 34 more)	Low Due to serious risk of bias, Due to serious imprecision ⁴	Remdesivir may have little or no difference on severe adverse events

1. **Risk of bias: Serious.** Inadequate/lack of blinding of participants and personnel, resulting in potential for performance bias, Inadequate/lack of blinding of outcome assessors, resulting in potential for detection bias; **Imprecision: Serious.** 95%CI includes significant mortality reduction and increase

 Risk of bias: Serious. Inadequate/lack of blinding of participants and personnel, resulting in potential for performance bias, Inadequate/lack of blinding of outcome assessors, resulting in potential for detection bias; Imprecision: Serious. 95% included significant mechanical ventilation requirement reduction and absence of reduction

 Risk of bias: Serious. Inadequate/lack of blinding of participants and personnel, resulting in potential for performance bias, Inadequate/lack of blinding of outcome assessors, resulting in potential for detection bias; Imprecision: Serious. 95%CI includes significant benefits and absence of benefits





4. Risk of bias: Serious. Inadequate/lack of blinding of participants and personnel, resulting in potential for performance bias, Inadequate/lack of blinding of outcome assessors, resulting in potential for detection bias; Imprecision: Serious. 95%ci included significant severe adverse events increase



Summary of findings table 3.

Population: Patients with COVID-19 infection or exposed to COVID-19 Intervention: Hydroxychloroquine Comparator: Standard of care

Outcome Timeframe	Study results and measurements	Absolute effe	ect estimates HCQ	Certainty of the Evidence (Quality of evidence)	Plain text summary
Mortality 15 days	Relative risk: 1.07 (CI 95% 0.98 - 1.17) Based on data from 8944 patients in 11 studies Follow up Median 15 days	160 per 1000 Difference: 1 100 (CI 95% 3 few)0	Moderate Due to serious risk of bias ¹	HCQ probably increases mortality
Mechanical ventilation 15 days	Relative risk: 1.07 (CI 95% 0.91 - 1.26) Based on data from 7255 patients in 8 studies Follow up Median 15 days	173 per 1000 Difference: 1 100 (CI 95% 16 few	00	Moderate Due to serious risk of bias ²	Hcq probably has little or no difference on mechanical ventilation
Symptom resolution or improvement 28 days	Relative risk: 1.05 (CI 95% 0.95 - 1.16) Based on data from 6305 patients in 7 studies Follow up 28 days	606 per 1000 Difference: 3 100 (CI 95% 30 fev	00	Moderate Due to serious inconsistency ³	Hcq probably has little or no difference on symptom resolution or improvement
COVID-19 infection (in exposed individuals) (Low risk of bias studies)	Relative risk: 0.97 (CI 95% 0.65 - 1.45) Based on data from 2566 patients in 4 studies	174 per 1000 Difference: 5 100 (CI 95% 61 fev	00	Low Due to very serious imprecision ⁴	Hcq may have little or no difference on covid- 19 infection (in exposed individuals)
	Relative risk: 0.82 (CI 95% 0.49 - 1.36)	74 per 1000	61 per 1000	Very Low	We are uncertain whether hcq increases





Hospitalizations (in patients with non-severe disease)	Based on data from 1195 patients in 4 studies	Difference: 13 fewer per 1000 (CI 95% 38 fewer - 27 more)	Due to serious risk of bias, Due to very serious imprecision ⁵	or decreases hospitalizations
Severe adverse events	Relative risk: 0.9 (CI 95% 0.59 - 1.37) Based on data from 6536 patients in 12 studies	102 92 per 1000 per 1000 Difference: 10 fewer per 1000 (CI 95% 42 fewer - 38 more)	Low Due to serious risk of bias, Due to serious imprecision ⁶	Hcq may have little or no difference on severe adverse events

 Risk of bias: Serious. Inadequate/lack of blinding of participants and personnel, resulting in potential for performance bias, Inadequate/lack of blinding of outcome assessors, resulting in potential for detection bias;

2. **Risk of bias: Serious.** Inadequate/lack of blinding of participants and personnel, resulting in potential for performance bias, Inadequate/lack of blinding of outcome assessors, resulting in potential for detection bias;

 Risk of bias: No serious. Inadequate/lack of blinding of participants and personnel, resulting in potential for performance bias, Inadequate/lack of blinding of outcome assessors, resulting in potential for detection bias; Inconsistency: Serious. 12 82%; Imprecision: No serious. Secondary to inconsistency;

4. Imprecision: Very Serious. 95%CI includes no infection reduction;

 Risk of bias: Serious. Inadequate/lack of blinding of participants and personnel, resulting in potential for performance bias, Inadequate/lack of blinding of outcome assessors, resulting in potential for detection bias; Imprecision: Very Serious. 95%CI includes significant benefits and harms;

 Risk of bias: Serious. Inadequate/lack of blinding of participants and personnel, resulting in potential for performance bias, Inadequate/lack of blinding of outcome assessors, resulting in potential for detection bias; Imprecision: Serious. Low number of patients;





Summary of findings table 4.

Population: Patients with COVID-19 infection Intervention: Lopinavir-Ritonavir Comparator: Standard of care

Outcome Timeframe	Study results and measurements	Absolute effe	ct estimates LPV	Certainty of the Evidence (Quality of evidence)	Plain text summary
Mortality 28 days	Relative risk: 1.02 (CI 95% 0.92 - 1.12) Based on data from 8010 patients in 3 studies Follow up Median 28 days	160 per 1000 Difference: 2 100 (CI 95% 13 few)0	Moderate Due to serious imprecision ¹	Lpv probably has little or no difference on mortality
Mechanical ventilation 28 days	Relative risk: 1.07 (CI 95% 0.98 - 1.17) Based on data from 7580 patients in 3 studies Follow up Median 28 days	173 per 1000 Difference: 1 100 (CI 95% 3 few	00	High	Lpv does not reduce mechanical ventilation
Symptom resolution or improvement 28 days	Relative risk: 1.03 (CI 95% 0.92 - 1.15) Based on data from 5239 patients in 2 studies Follow up 28 days	606 per 1000 Difference: 1 100 (CI 95% 48 few	00	Moderate Due to serious risk of bias ²	Lpv probably has little or no difference on symptom resolution or improvement
Severe adverse events	Relative risk: 0.6 (CI 95% 0.37 - 0.98) Based on data from 199 patients in 1 study	102 per 1000 Difference: 4 100 (CI 95% 64 fev	00	Low Due to serious risk of bias, Due to serious imprecision ³	Lpv may have little or no difference on severe adverse events
Hospitalization	Relative risk: 1.24 (CI 95% 0.6 - 2.56) Based on data from 471 patients in 1 study	74 per 1000 Difference: 1 100 (CI 95% 30 few)0	Very Low Due to very serious imprecision ⁴	We are uncertain whether lpv increases or decreases hospitalization

1. Imprecision: Serious. 95%CI includes significant mortality reduction and increase;





- Risk of bias: Serious. Inadequate/lack of blinding of participants and personnel, resulting in potential for performance bias, Inadequate/lack of blinding of outcome assessors, resulting in potential for detection bias; Imprecision: No serious. Secondary to inconsistency;
- Risk of bias: Serious. Inadequate/lack of blinding of participants and personnel, resulting in potential for performance bias, Inadequate/lack of blinding of outcome assessors, resulting in potential for detection bias; Imprecision: Serious. Low number of patients;
- 4. Imprecision: Very Serious. 95%CI includes significant benefits and harms;





BE AWARE. PREPARE. ACT.

www.paho.org/coronavirus

Summary of findings table 5.

Population: Patients with COVID-19 infection Intervention: Convalescent plasma Comparator: Standard of care

Outcome Timeframe	Study results and measurements	Absolute effe	ct estimates CP	Certainty of the Evidence (Quality of evidence)	Plain text summary
Mortality (Low RoB studies) ¹ 28 days	Relative risk: 1.0 (CI 95% 0.93 - 1.07) Based on data from 12111 patients in 4 studies Follow up Median 28 days	160 per 1000 Difference: (10((CI 95% 11 few	00	Moderate Due to serious imprecision ²	Convalescent plasma probably has little or no difference on mortality
Mechanical ventilation (Low RoB studies) ¹ 28 days	Relative risk: 0.91 (CI 95% 0.77 - 1.07) Based on data from 7558 patients in 4 studies Follow up Median 28 days	173 per 1000 Difference: 1 100 (CI 95% 40 few	00	Moderate Due to serious imprecision ³	Cp probably has little or no difference on mechanical ventilation
Symptom resolution or improvement 28 days	Relative risk: 1.03 (CI 95% 0.92 - 1.15) Based on data from 12554 patients in 5 studies Follow up 28 days	606 per 1000 Difference: 1 100 (CI 95% 48 few	0	Moderate Due to serious inconsistency ⁴	Cp probably has little or no difference on symptom resolution or improvement
Severe adverse events	Relative risk: 1.26 (CI 95% 0.83 - 1.9) Based on data from 81 patients in 1 study	102 per 1000 Difference: 2 100 (CI 95% 17 few	00	Very Low Due to serious risk of bias, Due to serious imprecision, Due to very serious imprecision ⁵	We are uncertain whether cp increases or decreases severe adverse events
Specific severe adverse events	Based on data from 20000 patients in 1 study	Observed ris adverse events 0.1%, TACO allergic reac	were: TRALI).1%, severe	Very Low Due to very serious risk of bias ⁶	We are uncertain whether lpv increases or decreases severe adverse events

Low risk of bias studies 1.

2. Inconsistency: No serious. Point estimates vary widely; Imprecision: Serious. 95%CI includes significant mortality reduction and increase;





- 3. Imprecision: Serious. Wide confidence intervals;
- 4. Inconsistency: Serious. Point estimates vary widely;
- Risk of bias: Serious. Inadequate/lack of blinding of participants and personnel, resulting in potential for performance bias, Inadequate/lack of blinding of outcome assessors, resulting in potential for detection bias; Imprecision: Very Serious. Low number of patients, Wide confidence intervals;
- 6. **Risk of bias: Very Serious.** Although adverse events were rare, we assume that some might have been missed and assumed as related to disease progression. RCT are needed to determine interventions safety. ;





Summary of findings table 6.

Population: Patients with COVID-19 infection Intervention: Tocilizumab Comparator: Standard of care

Outcome Timeframe	Study results and measurements	Absolute effe	ect estimates TCZ	Certainty of the Evidence (Quality of evidence)	Plain text summary
Mortality 28 days	Relative risk: 0.89 (CI 95% 0.77 - 1.03) Based on data from 6350 patients in 8 studies Follow up Median 28 days	160 per 1000 Difference: 1 10 (CI 95% 37 fe	00	Moderate Due to serious imprecision ¹	TCZ probably decreases mortality
Mechanical ventilation 28 days	Relative risk: 0.83 (CI 95% 0.77 - 0.89) Based on data from 5352 patients in 8 studies Follow up Median 28 days	173 per 1000 Difference: 2 10 (CI 95% 40 fev	00	High 2	TCZ decreases mechanical ventilation
Symptom resolution or improvement 28 days	Relative risk: 1.1 (CI 95% 0.99 - 1.22) Based on data from 4549 patients in 4 studies Follow up 28 days	606 per 1000 Difference: (10 (CI 95% 6 few	00	Low Due to serious imprecision, Due to serious risk of bias ³	TCZ may increase symptom resolution or improvement
Severe adverse events	Relative risk: 0.89 (CI 95% 0.75 - 1.07) Based on data from 2312 patients in 8 studies	102 per 1000 Difference: 1 10 (CI 95% 25 fe	00	Moderate Due to serious risk of bias ⁴	Tcz probably has little or no difference on severe adverse events

1. Imprecision: Serious. 95%CI includes absence of significant mortality reduction;

2. Imprecision: No serious. 95% included significant and trivial reduction mechanical ventilation requirement reduction;

3. **Risk of bias: Serious.** Inadequate/lack of blinding of participants and personnel, resulting in potential for performance bias; **Imprecision: Serious.** 95%CI includes significant benefits and absence of benefits;

4. Risk of bias: Serious. Imprecision: No serious. 95%ci included significant severe adverse events increase;





www.paho.org/coronavirus

BE AWARE. PREPARE. ACT.

Summary of findings table 7.

Population: Patients with COVID-19 infection

Intervention: Anticoagulants in intermediate (i.e enoxaparin 1mg/kg a day) or full dose (i.e enoxaparin 1m/kg twice a day) Comparator: Anticoagulants in prophylactic dose (i.e enoxaparin 40mg a day)

Outcome Timeframe	Study results and measurements	Absolute effe	ect estimates ACO	Certainty of the Evidence (Quality of evidence)	Plain text summary
Mortality	Relative risk: 1.04 (CI 95% 0.94 - 1.17) Based on data from 1656 patients in 3 studies	160 per 1000 Difference: 10 (CI 95% 10 few	00	Moderate Due to serious imprecision ¹	Anticoagulantes in intermediate or full dose probably has little or no difference on mortality in comparison with prophylactic dose
Venous thromboembolic events (intermediate dose)	Relative risk: 0.93 (CI 95% 0.38 - 2.26) Based on data from 563 patients in 1 study	70 per 1000 Difference: 4 10 (CI 95% 43 fev	00	Low Due to very serious imprecision ²	Anticoagulantes in intermediate dose may slightly reduce venous thromboembolic events
Venous thromboembolic events (full dose)	Relative risk: 0.58 (CI 95% 0.37 - 0.91) Based on data from 1110 patients in 1 study	70 per 1000 Difference: 2 10 (CI 95% 44 fer	00	Low Due to very serious imprecision ³	Anticoagulantes in full dose may reduce venous thromboembolic events
Major bleeding	Relative risk: 1.43 (CI 95% 0.76 - 2.71) Based on data from 1671 patients in 2 studies	19 per 1000 Difference: 10 (CI 95% 5 few	00	Low Due to very serious imprecision ⁴	Anticoagulantes in intermediate or full dose may increase major bleeding events

1. Imprecision: Serious. 95%CI includes small benefits and harms;

2. Imprecision: Very Serious. 95%CI includes significant benefits and harms;

World Health Organization

3. Imprecision: Very Serious. Few patients and events;

4. Imprecision: Very Serious. 95%CI includes benefits and harms;



Summary of findings table 8.

Population: Patients with COVID-19 infection Intervention: Non-steroids anti-inflammatory drugs Comparator: Standard of care

Outcome Timeframe	Study results and measurements	Absolute eff SOC	eet estimates NSAID	Certainty of the Evidence (Quality of evidence)	Plain text summary
Mortality 28 days	Odds Ratio: 0.83 (CI 95% 0.66 - 1.05) Based on data from 2465490 patients in 6 studies	10	137 per 1000 23 fewer per 000 ewer - 7 more)	Very Low Due to very serious risk of bias ¹	We are uncertain whether NSAID increases or decreases mortality

1. Risk of bias: Very Serious.





Summary of findings table 9.

Population: Patients with COVID-19 infection Intervention: Interferon Beta-1a Comparator: Standard of care

Outcome Timeframe	Study results and measurements	Absolute effe	ect estimates IFN	Certainty of the Evidence (Quality of evidence)	Plain text summary
Mortality 28 days	Relative risk: 1.04 (CI 95% 0.88 - 1.23) Based on data from 4242 patients in 3 studies Follow up Median 28 days	160 per 1000 Difference: 10 (CI 95% 19 fev	00	Moderate Due to serious imprecision ¹	IFN probably has little or no difference on mortality
Mechanical ventilation 28 days	Relative risk: 0.98 (CI 95% 0.83 - 1.16) Based on data from 3981 patients in 3 studies Follow up 28 days	173 per 1000 Difference: 3 10 (CI 95% 29 few	00	Moderate Due to serious imprecision ²	IFN probably has little or no difference on mechanical ventilation
Symptom resolution or improvement 28 days	Hazard Ratio: 1.1 (CI 95% 0.64 - 1.87) Based on data from 121 patients in 2 studies Follow up 28 days	606 per 1000 Difference: 3 10 (CI 95% 157 few	00	Very Low Due to serious risk of bias, Due to very serious imprecision ³	We are uncertain whether IFN increases or decreases symptom resolution or improvement
Symptom resolution or improvement (inhaled) ⁴ 30 days	Hazard Ratio: 2.19 (CI 95% 1.03 - 4.69) Based on data from 81 patients in 1 study Follow up 28 days	606 per 1000 Difference: 2 10 (CI 95% 11 mo	00	Low Due to very serious imprecision ⁵	IFN (inhaled) may increase symptom resolution or improvement

1. Imprecision: Serious. 95%CI includes significant mortality reduction and increase;

 Risk of bias: No serious. Inadequate/lack of blinding of participants and personnel, resulting in potential for performance bias, Inadequate/lack of blinding of outcome assessors, resulting in potential for detection bias; Imprecision: Serious. 95% included significant mechanical ventilation requirement reduction and increase;

 Risk of bias: Serious. Inadequate/lack of blinding of participants and personnel, resulting in potential for performance bias, Inadequate/lack of blinding of outcome assessors, resulting in potential for detection bias, Inadequate concealment of allocation during randomization process, resulting in potential for selection bias; Imprecision: Very Serious. 95%CI includes significant benefits and absence of benefits;

4. Nebulizations

5. Imprecision: Very Serious. 95%CI includes significant benefits and absence of benefits





Summary of findings table 10.

Population: Patients with COVID-19 infection Intervention: Favipiravir Comparator: Standard of care

Outcome Timeframe	Study results and measurements	Absolute eff	fect estimates Favipravir	Certainty of the Evidence (Quality of evidence)	Plain text summary
Mechanical ventilation 28 days	Relative risk: 1.16 (CI 95% 0.25 - 5.35) Based on data from 525 patients in 3 studies Follow up Median 28 days	1	201 per 1000 28 more per 000 ewer - 753 more)	Low Due to very serious imprecision ¹	Favipravir may have little or no difference on mechanical ventilation
Mortality 28 days	Relative risk: 1.16 (CI 95% 0.7 - 1.94) Based on data from 672 patients in 4 studies Follow up Median 28 days	1	186 per 1000 26 more per 000 wer - 150 more)	Low Due to very serious imprecision ²	Favipravir may have little or no difference on mortality
Severe adverse events ³ 30 days	Relative risk: 1.02 (CI 95% 0.32 - 3.23) Based on data from 163 patients in 1 study Follow up 28 days	1	618 per 1000 12 more per 000 wer - 1351 more)	Very Low Due to very serious imprecision ⁴	We are uncertain whether favipravir increases or decreases severe adverse events
Symptom resolution or improvement 28 days	Relative risk: 0.99 (CI 95% 0.9 - 1.09) Based on data from 373 patients in 1 study Follow up 28 days	1	600 per 1000 6 fewer per 000 ewer - 55 more)	Moderate Due to serious imprecision ⁵	Favipravir probably has little or no difference on symptom resolution or improvement
	Relative risk: 0.75 (CI 95% 0.13 - 4.36)	606 per 1000	455 per 1000	Very Low	We are uncertain whether favipravir





Hospitalization (in patients with non- severe disease)	Based on data from 168 patients in 1 study Follow up 28 days	Difference: 151 fewer per 1000 (CI 95% 527 fewer - 2036 more)	Due to serious risk of bias, Due to very serious imprecision ⁶	increases or decreases hospitalization (in patients with non- severe disease)	
--	--	---	---	--	--

1. Imprecision: Very Serious. 95%CI includes significant benefits and harms;

2. Imprecision: Very Serious. 95%CI includes significant mortality reduction and increase;

3. Nebulizations

4. Imprecision: Very Serious. 95%CI includes significant benefits and absence of benefits ;

5. Imprecision: Serious. 95%CI includes significant benefits and absence of benefits ;





^{6.} Risk of bias: Serious. Inadequate/lack of blinding of outcome assessors, resulting in potential for detection bias; Imprecision: Very Serious. 95%CI includes significant benefits and absence of benefits ;

Summary of findings table 11.

Population: Patients with COVID-19 infection Intervention: Ivermectin Comparator: Standard of care

Outcome Timeframe	Study results and measurements	Absolute ef SOC	fect estimates Ivermectin	Certainty of the Evidence (Quality of evidence)	Plain text summary
Mortality (Low risk of bias studies) ¹	Relative risk: 0.94 (CI 95% 0.51 - 1.73) Based on data from 747 patients in 4 studies	1	150 per 1000 10 fewer per 000 ewer - 117 more)	Low Due to very serious imprecision ²	Ivermectin may have little or no difference on mortality
Mechanical ventilation	Relative risk: 0.89 (CI 95% 0.38 - 2.07) Based on data from 312 patients in 3 studies	1	154 per 1000 19 fewer per 000 ewer - 185 more)	Very Low Due to serious indirectness, Due to serious publication bias, Due to very serious imprecision ³	We are uncertain whether ivermectin increases or decreases mortality
Symptom resolution or improvement (Low risk of bias studies)	Relative risk: 1.0 (CI 95% 0.9 - 1.11) Based on data from 508 patients in 2 studies	1	606 per 1000 : 0 fewer per 000 ewer - 67 more)	Moderate Due to serious imprecision ⁴	Ivermectin probably has little or no difference on symptom resolution or improvement
Symptomatic infection ⁵	Relative risk: 0.22 (CI 95% 0.09 - 0.53) Based on data from 1974 patients in 4 studies	1	38 per 1000 136 fewer per 000 èwer - 82 fewer)	Very Low Due to very serious risk of bias, Due to serious imprecision ⁶	We are uncertain whether ivermectin increases or decreases symptomatic infection
Severe adverse events	Relative risk: 1.04 (CI 95% 0.32 - 3.38) Based on data from 824 patients in 4 studies Follow up 28 days		106 per 1000 more per 1000 ewer - 243 more)	Very Low Due to very serious imprecision, Due to very serious risk of bias, Due to serious publication bias ⁷	We are uncertain whether ivermectin increases or decreases severe adverse events







Hospitalization (in non-severe patients)	Relative risk: 0.66 (CI 95% 0.19 - 2.3) Based on data from 398 patients in 1 study Follow up 28 days	1	67 per 1000 35 fewer per 000 wer - 133 more)	Very Low Due to very serious imprecision ⁸	We are uncertain whether ivermectin increases or decreases hospitalizations in non- severe patients
--	--	---	--	---	---

1. Base on low risk of bias studies

2. Imprecision: Very Serious. 95%CI includes significant benefits and harms;

3. Indirectness: Serious. Most events from studies that compared ivermectin against hydroxychloroquine; Imprecision: Very Serious. Wide confidence intervals; Publication bias: Serious.

4. Imprecision: Serious. Wide confidence intervals;

5. Symptomatic infection in persons at risk or exposed to SARS-COV2

- Risk of bias: Very Serious. Inadequate concealment of allocation during randomization process, resulting in potential for selection bias, Inadequate/lack of blinding of participants and personnel, resulting in potential for performance bias, Inadequate/lack of blinding of outcome assessors, resulting in potential for detection bias; Imprecision: Serious. Few events, optimal information size not met (n=86);
- Risk of bias: Very Serious. Inadequate concealment of allocation during randomization process, resulting in potential for selection bias, Inadequate/lack of blinding of participants and personnel, resulting in potential for performance bias, Inadequate/lack of blinding of outcome assessors, resulting in potential for detection bias; Imprecision: Very Serious. 95%CI includes significant benefits and absence of benefits; Publication bias: Serious.

8. Imprecision: Very Serious. 95%CI includes significant benefits and absence of benefits ; Publication bias: Serious.



Summary of findings table 12.

Population: Patients with COVID-19 infection Intervention: Baricitnib Comparator: Standard of care

Outcome Timeframe	Study results and measurements	Absolute effect estimates		Certainty of the Evidence (Quality of evidence)	Plain text summary
I		SOC B	aricitinib		
Mortality	Relative risk: 0.63 (CI 95% 0.48 - 0.81) Based on data from 2558 patients in 2 studies	160 per 1000 Difference: 59 f 1000 (CI 95% 83 fewer	•	Moderate Due to serious risk of bias ¹	Baricitinib probably decreases mortality
Invasive mechanical ventilation	Relative risk: 0.66 (CI 95% 0.46 - 0.93) Based on data from 922 patients in 1 study Follow up 30 days	173 per 1000 Difference: 59 f 1000 (CI 95% 93 fewer	-	Low Due to serious risk of bias, Due to serious imprecision ²	Baricitinib may decrease invasive mechanical ventilation
Symptom resolution or improvement	Relative risk: 1.25 (CI 95% 1.11 - 1.41) Based on data from 1797 patients in 2 studies Follow up 30 days	606 per 1000 Difference: 152 1000 (CI 95% 67 more -	-	Moderate Due to serious risk of bias ³	Baricitinib probably improves symptom resolution or improvement
Severe adverse events	Relative risk: 0.77 (CI 95% 0.63 - 0.95) Based on data from 2558 patients in 2 studies Follow up 30 days	102 per 1000 Difference: 23 f 1000 (CI 95% 38 fewer		Low Due to serious risk of bias, Due to serious imprecision ⁴	Baricitinib may have little or no difference on severe adverse events

1. Risk of bias: Serious. Incomplete data and/or large loss to follow up;

2. Risk of bias: Serious. Incomplete data and/or large loss to follow up; Imprecision: Serious. Low number of patients;

3. Risk of bias: Serious. Incomplete data and/or large loss to follow up;

4. Risk of bias: Serious. Incomplete data and/or large loss to follow up; Imprecision: Serious. Low number of events;



Summary of findings table 13.

Population: Patients with COVID-19 infection Intervention: Azithromycin Comparator: Standard of care

Outcome Timeframe	Study results and measurements	Absolute e	ffect estimates Azithromycin	Certainty of the Evidence (Quality of evidence)	Plain text summary
Mortality	Relative risk: 1.01 (CI 95% 0.92 - 1.1) Based on data from 8272 patients in 3 studies		162 per 1000 2 more per 1000 fewer - 16 more)	Moderate Due to serious imprecision ¹	Azithromycin probably has little or no difference on mortality
Invasive mechanical ventilation	Relative risk: 0.94 (CI 95% 0.78 - 1.13) Based on data from 8544 patients in 3 studies		163 per 1000 0 fewer per 1000 fewer - 22 more)	Moderate Due to serious imprecision ²	Azithromycin probably has little or no difference on invasive mechanical ventilation
Symptom resolution or improvement ³	Relative risk: 1.02 (CI 95% 0.99 - 1.04) Based on data from 9086 patients in 3 studies		618 per 1000 2 more per 1000 Tewer - 24 more)	High	Azithromycin has little or no difference on symptom resolution or improvement
Severe adverse events	Relative risk: 1.23 (CI 95% 0.51 - 2.96) Based on data from 439 patients in 1 study Follow up 28 days		125 per 1000 3 more per 1000 Sewer - 200 more)	Very Low Due to very serious imprecision, Due to very serious risk of bias ⁴	We are uncertain whether azithromycin increases or decreases severe adverse events

1. Imprecision: Serious. 95%CI includes significant benefits and harms;

2. Imprecision: Serious. 95%CI includes significant benefits and harms;

3. Symptomatic infection in persons at risk or exposed to SARS-COV2

4. Risk of bias: Serious. Inadequate concealment of allocation during randomization process, resulting in potential for selection bias, Inadequate/lack of blinding of participants and personnel, resulting in potential for performance bias, Inadequate/lack of blinding of outcome assessors, resulting in potential for detection bias; Imprecision: Very Serious. 95%CI includes significant benefits and absence of benefits;





Summary of findings table 14.

Population: Patients with COVID-19 infection Intervention: Colchicine Comparator: Standard of care

Outcome Timeframe	Study results and measurements	Absolute effe	ect estimates Colchicine	Certainty of the Evidence (Quality of evidence)	Plain text summary
Mortality	Relative risk: 0.45 (CI 95% 0.18 - 1.12) Based on data from 4665 patients in 3 studies	160 per 1000 Difference: 8 10 (CI 95% 131 fe	00	Low Due to serious imprecision, Due to very serious imprecision ¹	Colchicine may decrease mortality
Invasive mechanical ventilation	Relative risk: 0.48 (CI 95% 0.24 - 0.96) Based on data from 4593 patients in 2 studies Follow up 30 days	173 per 1000 Difference: 9 10 (CI 95% 131 fe	00	Low Due to very serious imprecision ²	Colchicine may decrease invasive mechanical ventilation
Severe adverse events	Relative risk: 0.78 (CI 95% 0.61 - 1.0) Based on data from 4488 patients in 1 studies Follow up 30 days	102 per 1000 Difference: 2 10 (CI 95% 40 fe	00	High 3	Colchicine has little or no difference on severe adverse events
Pulmonary embolism	Relative risk: 5.55 (CI 95% 1.23 - 25.0) Based on data from 4399 patients in 1 studies Follow up 30 days	0.9 per 1000 Difference: 4 10 (CI 95% 0.21 me	00	Low Due to very serious imprecision ⁴	Colchicine may have little or no difference on pulmonary embolism
Hospitalization (in patients with non- severe disease)	Relative risk: 0.8 (CI 95% 0.62 - 1.03) Based on data from 4488 patients in 1 studies Follow up 30 days	74 per 1000 Difference: 1 10 (CI 95% 28 fe	00	Low Due to very serious imprecision ⁵	Colchicine may decrease hospitalization in patients with non- severe disease

1. Imprecision: Very Serious. 95%CI includes significant benefits and harms;

2. Imprecision: Very Serious. Low number of patients, Wide confidence intervals;

3. Imprecision: No serious. 95%CI includes significant benefits and absence of benefits ;





- 4. Imprecision: Very Serious. 95%CI includes significant benefits and absence of benefits, Low number of patients, Wide confidence intervals;
- 5. Imprecision: Very Serious. Low number of patients, Wide confidence intervals;





BE AWARE. PREPARE. ACT.

www.paho.org/coronavirus

Summary of findings table 15.

Population: Patients with COVID-19 infection Intervention: Sofosbuvir +/- daclatasvir or ledipasvir Comparator: Standard of care

Outcome Timeframe	Study results and measurements	Absolute e	ffect estimates Sofosbuvir +/- daclatasvir or ledipasvir	Certainty of the Evidence (Quality of evidence)	Plain text summary
Mortality	Relative risk: 1.14 (CI 95% 0.82 - 1.57) Based on data from 1083 patients in 1 study	1	182 per 1000 :: 22 more per 1000 fewer - 91 more)	Low Due to serious imprecision, Due to very serious imprecision ¹	Sofosbuvir alone or in combination may have little or no difference on mortality
Invasive mechanical ventilation	Relative risk: 1.5 (CI 95% 0.73 - 3.09) Based on data from 1083 patients in 1 study Follow up 30 days	1	260 per 1000 :: 87 more per 1000 ?ewer - 362 more)	Low Due to very serious imprecision ²	Sofosbuvir alone or in combination may have little or no difference on invasive mechanical ventilation
Symptom resolution or improvement	Relative risk: 1.0 (CI 95% 0.94 - 1.07) Based on data from 1343 patients in 5 studies Follow up 7 days		606 per 1000 9 fewer per 1000 fewer - 42 more)	Moderate Due to serious inconsistency ³	Sofosbuvir alone or in combination probably has little or no difference on symptom resolution or improvement

1. Imprecision: Very Serious. 95%CI includes significant benefits and harms;

2. Imprecision: Very Serious. 95%CI includes significant benefits and harms;

3. Risk of bias: No serious. Inadequate concealment of allocation during randomization process, resulting in potential for selection bias, Inadequate/lack of blinding of participants and personnel, resulting in potential for performance bias, Inadequate/lack of blinding of outcome assessors, resulting in potential for detection bias; Inconsistency: Serious. The confidence interval of some of the studies do not overlap with those of most included studies/ the point estimate of some of the included studies.;





References

- World Health Organization. Commentaries: Off-label use of medicines for COVID-19 (Scientific brief, 31 March 2020) [Internet]. Geneva: World Health Organization; 2020 [cited 7 December 2020]. Available from: https://www.who.int/newsroom/commentaries/detail/off-label-use-of-medicines-for-covid-19
- The L·OVE Platform. Methods for the special L·OVE of coronavirus infection [Internet] Santiago: Epistemonikos Foundation; 2020 [cited 7 December 2020]. Available from: https://app.iloveevidence.com/covid-19
- World Health Organization. WHO R&D Blueprint novel Coronavirus: outline of trial designs for experimental therapeutics. WHO reference number WHO/HEO/R&D Blueprint (nCoV)/2020.4. Geneva: World Health Organization; 2020. Available at: https://apps.who.int/iris/bitstream/handle/10665/330694/WHO-HEO-RDBlueprintnCoV-2020.4-eng.pdf?ua=1
- Schünemann HJ, Cuello C, Akl EA, Mustafa RA, Meerpohl JJ, Thayer K, et al. GRADE Guidelines: 18. How ROBINS-I and other tools to assess risk of bias in nonrandomized studies should be used to rate the certainty of a body of evidence. J Clin Epidemiol 2019;111(July):105–14. Available from: <u>https://doi.org/10.1016/j.jclinepi.2018.01.012</u>.
- 5. Docherty AB, Mulholland RH, Lone NI, Cheyne CP, De Angelis D, Diaz-Ordaz K, et al. Changes in UK hospital mortality in the first wave of COVID-19: the ISARIC WHO Clinical Characterisation Protocol prospective multicentre observational cohort study. MedRxiv 2020. Available from:

http://medrxiv.org/lookup/doi/10.1101/2020.12.19.20248559

- International Severe Acute Respiratory and emerging Infections Consortium, Hall M, Pritchard M, Dankwa EA, Baillie JK, Carson G, et al. ISARIC Clinical Data Report 20 November 2020 [Internet]. MedRxiv 2020. Available from: http://medrxiv.org/lookup/doi/10.1101/2020.07.17.20155218
- Chu DK, Akl EA, Duda S, Solo K, Yaacoub S, Schünemann HJ, et al. Physical distancing, face masks, and eye protection to prevent person-to-person transmission of SARS-CoV-2 and COVID-19: a systematic review and meta-analysis. Lancet 2020;395:1973-1987. Available from: https://doi.org/10.1016/S0140-6736(20)31142-9.
- Sterne JAC, Savović J, Page MJ, Elbers RG, Blencowe NS, Boutron I, et al. RoB 2: A revised tool for assessing risk of bias in randomised trials. BMJ 2019;366:14898. Available from: <u>https://doi.org/10.1136/bmj.14898</u>.
- 9. Guyatt GH, Oxman AD, Vist GE, et al. GRADE: an emerging consensus on rating quality of evidence and strength of recommendations. BMJ 2008; 336: 924–26.





- Axfors C, Schmitt AM, Janiaud P, van 't Hooft J, Abd-Elsalam S, Abdo EF, et al.. Mortality outcomes with hydroxychloroquine and chloroquine in COVID-19: an international collaborative meta-analysis of randomized trials [Preprint]. MedRxiv 2020. Available from: https://doi.org/10.1101/2020.09.16.20194571.
- 11. Fontana P, Casini A, Robert-Ebadi H, Glauser F, Righini M, Blondon M. Venous thromboembolism in COVID-19: systematic review of reported risks and current guidelines. Swiss Med Wkly 2020;150:w20301. Available from: https://doi.org/10.4414/smw.2020.20301.
- Pan-American Health Organization. Guidelines for critical care of seriously ill adult patients with coronavirus (COVID-19) in the Americas: short version v-1. Washington DC: PAHO;2020. Available from: https://iris.paho.org/handle/10665.2/52184
- Yuan X, Yi W, Liu B, Tian S, Cao F, Wang R, et al. Pulmonary radiological change of COVID-19 patients with 99mTc-MDP treatment [Preprint]. MedRxiv 2020. Available from: <u>https://doi.org/10.1101/2020.04.07.20054767</u>.
- 14. Siami Z, Aghajanian S, Mansouri S, Mokhames Z, Pakzad R, Kabir K, et al. Effect of Ammonium Chloride in addition to standard of care in outpatients and hospitalized COVID-19 patients: a randomized clinical trial. International Journal of Infectious Diseases. 2021 Apr;S1201971221003544.
- 15. Cohen JB, Hanff TC, William P, Sweitzer N, Rosado-Santander NR, Medina C, et al. Continuation versus discontinuation of renin-angiotensin system inhibitors in patients admitted to hospital with COVID-19: a prospective, randomised, open-label trial. Lancet Respir Med. 2021 Jan 7.
- 16. Lopes RD, Macedo AVS, de Barros E Silva PGM, Moll-Bernardes RJ, dos Santos TM, Mazza L, et al. Effect of Discontinuing vs Continuing Angiotensin-Converting Enzyme Inhibitors and Angiotensin II Receptor Blockers on Days Alive and Out of the Hospital in Patients Admitted With COVID-19: A Randomized Clinical Trial. JAMA. 2021 Jan 19;325(3):254.
- 17. Tornling G, Batta R, Porter J, Bengtsson T, Parmar K, Kashiva R, et al. The angiotensin type 2 receptor agonist C21 restores respiratory function in COVID19 a double-blind, randomized, placebo-controlled Phase 2 trial [Internet]. Respiratory Medicine; 2021 Jan.
- 18. Nouri-Vaskeh M, Kalami N, Zand R, Soroureddin Z, Varshochi M, Ansarin K, et al. Comparison of Losartan and Amlodipine Effects on the Outcomes of Patient with COVID-19 and Primary Hypertension: A Randomized Clinical Trial. International Journal of Clinical Practice [Internet]. 2021 Mar [cited 2021 Mar 4]; Available from: <u>https://onlinelibrary.wiley.com/doi/10.1111/ijcp.14124</u>
- 19. Puskarich M, Cummins NW, Ingraham N, Wacker DA, Reilkoff R, Driver BE, et al. Effect of Losartan on Symptomatic Outpatients with COVID-19: A Randomized Clinical



www.paho.org/coronavirus

Trial. SSRN Journal [Internet]. 2021 [cited 2021 Mar 24]; Available from: https://www.ssrn.com/abstract=378746

- 20. Bureau S, Dougados M, Tibi A, Azoulay E, Cadranel J, Emmerich J, et al. Effect of anakinra versus usual care in adults in hospital with COVID-19 and mild-to-moderate pneumonia (CORIMUNO-ANA-1): a randomised controlled trial. The Lancet Respiratory Medicine. 2021 Jan;S2213260020305567.
- 21. Bertoldi Lemos AC, do Espírito Santo DA, Salvetti MC, Gilio RN, Agra LB, Pazin-Filho A, Miranda CH. Therapeutic versus prophylactic anticoagulation for severe COVID-19: a randomized phase II clinical trial (HESACOVID). Thromb Res 2020;196:359-366. Available from: <u>https://doi.org/10.1016/j.thromres.2020.09.026</u>.
- 22. The REMAP-CAP, ACTIV-4a, ATTACC Investigators, Zarychanski R. Therapeutic Anticoagulation in Critically III Patients with Covid-19 – Preliminary Report [Internet]. Intensive Care and Critical Care Medicine; 2021 Mar [cited 2021 Mar 22]. Available from: <u>http://medrxiv.org/lookup/doi/10.1101/2021.03.10.21252749</u>
- 23. INSPIRATION Investigators, Sadeghipour P, Talasaz AH, Rashidi F, Sharif-Kashani B, Beigmohammadi MT, et al. Effect of Intermediate-Dose vs Standard-Dose Prophylactic Anticoagulation on Thrombotic Events, Extracorporeal Membrane Oxygenation Treatment, or Mortality Among Patients With COVID-19 Admitted to the Intensive Care Unit: The INSPIRATION Randomized Clinical Trial. JAMA [Internet]. 2021 Mar 18 [cited 2021 Mar 22]; Available from:

https://jamanetwork.com/journals/jama/fullarticle/2777829

- 24. Mehboob R, Ahmad F, Qayyum A, Rana MA, Tariq MA, Akram J. Aprepitant as a combinant with dexamethasone reduces the inflammation via neurokinin 1 receptor antagonism in severe to critical COVID-19 patients and potentiates respiratory recovery: a novel therapeutic approach [Preprint]. MedRxiv 2020. Available from: https://doi.org/10.1101/2020.08.01.20166678.
- 25. Trieu V, Saund S, Rahate PV, Barge VB, Nalk KS, Windlass H, et al. Targeting TGF-β pathway with COVID-19 Drug Candidate ARTIVeda/PulmoHeal Accelerates Recovery from Mild-Moderate COVID-19 [Internet]. Infectious Diseases (except HIV/AIDS); 2021 Feb [cited 2021 Feb 16]. Available from: http://medrxiv.org/lookup/doi/10.1101/2021.01.24.21250418
- 26. Nirmal Ghati, Siddharthan Deepti, Sushma Bhatnagar, Manjit Mahendran, Abhishek Thakur, Kshitij Prasad, et al. A Randomised Control Trial of Statin and Aspirin as Adjuvant Therapy in Patients with SARS-CoV-2 Infection (RESIST Trial). SSRN





[Internet]. 2021; Available from:

http://www.epistemonikos.org/documents/c4906fcf67c193fafde08db4a6b78514f12c192f

- 27. Miller J, Bruen C, Schnaus M, Zhang J, Ali S, Lind A, et al. Auxora versus standard of care for the treatment of severe or critical COVID-19 pneumonia: results from a randomized controlled trial. Crit Care 2020;24(1):502. Available from: https://doi.org/10.1186/s13054-020-03220-x.
- 28. Youssef JG, Lee R, Javitt J, Lavin P, Jayaweera D. Effectiveness of ZYESAMITM (Aviptadil) in Accelerating Recovery and Shortening Hospitalization in Critically-III Patients with COVID-19 Respiratory Failure: Interim Report from a Phase 2B/3 Multicenter Trial. SSRN Journal [Internet]. 2021 [cited 2021 Apr 8]; Available from: <u>https://www.ssrn.com/abstract=3794262</u>
- Sekhavati E, Jafari F, SeyedAlinaghi S, Jamali Moghadam Siahkali S, Sadr S, Tabarestani M, et al. Safety and effectiveness of azithromycin in patients with COVID-19: an open-label randomized trial. Int Journal Antimicrob Ag 2020;56(4):106143. Available from: https://doi.org/10.1016/j.ijantimicag.2020.106143.
- 30. Guvenmez O, Keskin H, Ay B, Birinci S, Kanca MF. The comparison of the effectiveness of lincocin® and azitro® in the treatment of COVID-19-associated pneumonia: a prospective study. J Popul Ther Clin Pharmacol 2020;27(S Pt1):e5–10. Available from : https://doi.org/10.15586/jptcp.v27iSP1.684.
- 31. Furtado RHM, Berwanger O, Fonseca HA, Corrêa TD, Ferraz LR, Lapa MG, et al. Azithromycin in addition to standard of care versus standard of care alone in the treatment of patients admitted to the hospital with severe COVID-19 in Brazil (COALITION II): a randomised clinical trial. Lancet 2020;396:959-67. Available from: https://doi.org/10.1016/S0140-6736(20)31862-6.
- 32. Horby PW, Roddick A, Spata E, Staplin N, Emberson JR, Pessoa-Amorim G, Peto L, et al. 2020. Azithromycin in Hospitalised Patients with COVID-19 (RECOVERY): A Randomised, Controlled, Open-Label, Platform Trial. Preprint. Infectious Diseases (except HIV/AIDS). <u>https://doi.org/10.1101/2020.12.10.20245944</u>.
- 33. Rashad A, Nafady A, Hassan M, Mansour H, Taya U, Bazeed S, et al. Therapeutic efficacy of macrolides in management of patients with mild COVID-19. ResearchSquare [Internet]. 2021
- 34. Butler CC, Dorward J, Yu L-M, Gbinigie O, Hayward G, Saville BR, et al. Azithromycin for community treatment of suspected COVID-19 in people at increased risk of an adverse clinical course in the UK (PRINCIPLE): a randomised, controlled, open-label, adaptive platform trial. The Lancet. 2021 Mar;S014067362100461X.





- 35. Hinks TS, Cureton L, Knight R, Wang A, Cane JL, Barber VS, et al. A randomised clinical trial of azithromycin versus standard care in ambulatory COVID-19 – the ATOMIC2 trial [Internet]. Infectious Diseases (except HIV/AIDS); 2021 Apr [cited 2021 May 3]. Available from: http://medrxiv.org/lookup/doi/10.1101/2021.04.21.21255807
- 36. Ren Z, Luo H, Yu Z, Song J, Liang L, Wang L, et al. A randomized, open-label, controlled clinical trial of azvudine tablets in the treatment of mild and common COVID-19, a pilot study. Adv Sci 2020;7:2001435. Available from: https://doi.org/10.1002/advs.202001435.
- 37. Kalil AC., Patterson TF, Mehta AK, Tomashek KM, Wolfe CR, Ghazaryan V, Marconi VC, et al. 2020. Baricitinib plus Remdesivir for Hospitalized Adults with Covid-19. New England Journal of Medicine, December, NEJMoa2031994. <u>https://doi.org/10.1056/NEJMoa2031994.</u>
- 38. Marconi VC, Ramanan AV, de Bono S, Kartman CE, Krishnan V, Liao R, et al. Baricitinib plus Standard of Care for Hospitalized Adults with COVID-19 [Internet]. Infectious Diseases (except HIV/AIDS); 2021 May [cited 2021 May 5]. Available from: http://medrxiv.org/lookup/doi/10.1101/2021.04.30.21255934
- Lou Y, Liu L, Qiu Y. Clinical outcomes and plasma concentrations of baloxavir marboxil and favipiravir in COVID-19 patients: an exploratory randomized, controlled trial [Preprint]. MedRxiv 2020. Availble from: https://doi.org/10.1101/2020.04.29.20085761.
- 40. Chen P, Nirula A, Heller B, Gottlieb RL, Boscia J, Morris J, et al. SARS-CoV-2 neutralizing antibody LY-CoV555 in outpatients with COVID-19. N Engl J Med 2020; NEJMoa2029849. Available from: <u>https://doi.org/10.1056/NEJMoa2029849</u>.
- 41. ACTIV-3/TICO LY-CoV555 Study Group. A Neutralizing Monoclonal Antibody for Hospitalized Patients with Covid-19. N Engl J Med. 2020 Dec 22;NEJMoa2033130.
- 42. Gottlieb RL, Nirula A, Chen P, Boscia J, Heller B, Morris J, et al. Effect of Bamlanivimab as Monotherapy or in Combination With Etesevimab on Viral Load in Patients With Mild to Moderate COVID-19: A Randomized Clinical Trial. JAMA [Internet]. 2021
- Padmanabhan U, Mukherjee S, Borse R, Joshi S, Deshmukh R. Phase II clinical trial for evaluation of BCG as potential therapy for COVID-19 [Preprint]. MedRxiv 2020. Available from: <u>https://doi.org/10.1101/2020.10.28.20221630</u>.
- 44. Rybakov AR, Zhebelenko YG, Dubrov SO, Vdovenko DV, Kavardakova NV, Matsibokh SV, et al. The Results of the Clinical Study: An Open-Label Multicenter Randomized Trial to Evaluate the Efficacy of Bioven, Manufactured by Biopharma Plasma, LLC, in Complex Therapy of Patients with Pneumonia Induced by COVID-19/SARS-COV-2 / РЕЗУЛЬТАТИ КЛІНІЧНОГО ДОСЛІДЖЕННЯ «ВІДКРИТЕ



ion

БАГАТОЦЕНТРОВЕ РАНДОМІЗОВАНЕ ДОСЛІДЖЕННЯ З ОЦІНКИ ЕФЕКТИВНОСТІ ПРЕПАРАТУ БІОВЕН, ВИРОБНИЦТВА ТОВ «БІОФАРМА ПЛАЗМА», В КОМПЛЕКСНІЙ ТЕРАПІЇ ПАЦІЄНТІВ З ПНЕВМОНІЄЮ, ЩО ВИКЛИКАНА КОРОНАВІРУСНОЮ ІНФЕКЦІЄЮ COVID-19. Pain, Anaesthesia and Intensive Care. 2020;4(93):9–21.

- 45. Li T, Sun L, Zhang W, Zheng C, Jiang C, Chen M, et al. Bromhexine hydrochloride tablets for the treatment of moderate COVID-19: an open-label randomized controlled pilot study. Clin Transl Sci 2020;13(6):1096-1102. Available from: https://doi.org/10.1111/cts.12881.
- 46. Ansarin K, Tolouian R, Ardalan M, Taghizadieh A, Varshochi M, Teimouri S, et al. 2020. Effect of bromhexine on clinical outcomes and mortality in COVID-19 patients: a randomized clinical trial. Bioimpacts 2020;10(4):209–15. Available from: <u>https://doi.org/10.34172/bi.2020.27</u>.
- 47. Mikhaylov EN, Lyubimtseva TA, Vakhrushev AD, Stepanov D, Lebedev DS, Vasilieva EYu, et al. Bromhexine Hydrochloride Prophylaxis of COVID-19 for Medical Personnel: A Randomized Open-Label Study [Internet]. Infectious Diseases (except HIV/AIDS); 2021 Mar [cited 2021 Mar 11]. Available from: http://medrxiv.org/lookup/doi/10.1101/2021.03.03.21252855
- 48. Tolouian R, Mulla ZD, Jamaati H, Babamahmoodi A, Marjani M, Eskandari R, et al. Effect of bromhexine in hospitalized patients with COVID-19. J Investig Med. 2021 Mar 15;jim-2020-001747.
- 49. Gunst JD, Staerke NB, Pahus MH, Kristensen LH, Bodilsen J, Lohse N, et al. Efficacy of the TMPRSS2 inhibitor camostat mesilate in patients hospitalized with Covid-19-a double-blind randomized controlled trial. EClinicalMedicine. 2021 Apr;100849.
- 50. Perlin DS, Neil GA, Anderson C, Zafir-Lavie I, Roadcap L, Raines S, et al. CERC-002, a human anti-LIGHT mAb reduces respiratory failure and death in hospitalized COVID-19 ARDS patients [Internet]. Pharmacology and Therapeutics; 2021 Apr [cited 2021 Apr 12]. Available from: <u>http://medrxiv.org/lookup/doi/10.1101/2021.04.03.21254748</u>
- 51. Thakar A, Panda S, Sakthivel P, Brijwal M, Dhakad S, Choudekar A, et al. Chloroquine nasal drops in asymptomatic & mild COVID-19: An exploratory randomized clinical trial. Indian J Med Res. 2021;0(0):0.
- 52. Cruz LR, Baladron I, Rittoles A, Diaz PA, Valenzuela C, Santana R, et al. Treatment with an anti-CK2 synthetic peptide improves clinical response in COVID-19 patients with pneumonia: a randomized and controlled clinical trial [Preprint]. MedRxiv 2020. Available from: https://doi.org/10.1101/2020.09.03.20187112.



- 53. Altay O, Yang H, Aydin M, Alkurt G, Altunal N, Kim W, et al. Combined metabolic cofactor supplementation accelerates recovery in mild-to-moderate COVID-19 [Preprint]. MedRxiv 2020. Available from: https://doi.org/10.1101/2020.10.02.20202614.
- 54. Deftereos SG, Giannopoulos G, Vrachatis DA, Siasos GD, Giotaki SG, Gargalianos P, et al. Effect of colchicine vs standard care on cardiac and inflammatory biomarkers and clinical outcomes in patients hospitalized with coronavirus disease 2019: The GRECCO-19 randomized clinical trial. JAMA Netw Open 2020;3(6):e2013136. Available from: https://doi.org/10.1001/jamanetworkopen.2020.13136.
- 55. Lopes MI, Bonjorno LP, Giannini MC, Amaral NB, Menezes PI, Dib SM, et al. Beneficial effects of colchicine for moderate to severe COVID-19: a randomised, doubleblinded, placebo-controlled clinical trial. RMD Open. 2021 Feb;7(1):e001455.
- 56. Farhad S, Pourfarzi F, Ataei S. The impact of colchicine on the COVID-19 patients: a clinical trial study [Preprint]. ResearchSquare 2020. Available from: <u>https://doi.org/10.21203/rs.3.rs-69374/v1</u>.
- 57. Tardif J-C, Bouabdallaoui N, L'Allier PL, Gaudet D, Shah B, Pillinger MH, et al. Efficacy of Colchicine in Non-Hospitalized Patients with COVID-19 [Internet]. Infectious Diseases (except HIV/AIDS); 2021 Jan [cited 2021 Jan 28]. Available from: http://medrxiv.org/lookup/doi/10.1101/2021.01.26.21250494
- 58. Li L, Zhang W, Hu Y, Tong X, Zheng S, Yang J, et al. Effect of convalescent plasma therapy on time to clinical improvement in patients with severe and life-threatening COVID-19: a randomized clinical trial. JAMA 2020;324(5):460-70. Available from: https://doi.org/10.1001/jama.2020.10044.
- 59. Gharbharan A, Jordans CCE, GeurtsvanKessel C, den Hollander JG, Karim F, Mollema PN, et al. Convalescent plasma for COVID-19: a randomized clinical trial [Preprint]. MedRxiv 2020. Available from: https://doi.org/10.1101/2020.07.01.20139857.
- 60. Avendano-Sola C, Ramos-Martinez A, Munez-Rubio E, Ruiz-Antoran B, de Molina RM, Torres F, et al. Convalescent plasma for COVID-19: a multicenter, randomized clinical trial [Preprint]. MedRxiv 2020. Available from: https://doi.org/10.1101/2020.08.26.20182444.
- 61. Agarwal A, Mukherjee A, Kumar G, Chatterjee P, Bhatnagar T, Malhotra P, et al. Convalescent plasma in the management of moderate COVID-19 in India: an open-label parallel-arm phase II multicentre randomized controlled trial (PLACID Trial) [Preprint]. MedRxiv 2020. Available from: https://doi.org/10.1101/2020.09.03.20187252.
- 62. Simonovich VA, Burgos Pratx LD, Scibona P, Beruto MV, Vallone MG, Vázquez C, et al. A randomized trial of convalescent plasma in COVID-19 severe pneumonia. N Engl J Med 2020; NEJMoa2031304. Available from: https://doi.org/10.1056/NEJMoa2031304.



- 63. Bajpai M, Kumar S, Maheshwari A, Chabra K, Kale P, Gupta A, et al. Efficacy of convalescent plasma therapy compared to fresh frozen plasma in severely ill COVID-19 patients: a pilot randomized controlled trial [Preprint]. MedRxiv 2020. Available from: https://doi.org/10.1101/2020.10.25.20219337.
- 64. AlQahtani M, Abdulrahman A, AlMadani A, Yousif AlAli S, Al Zamrooni AM, Hejab A, et al. Randomized controlled trial of convalescent plasma therapy against standard therapy in patients with severe COVID-19 disease [Preprint]. 2020 MedRxiv 2020. Available from: https://doi.org/10.1101/2020.11.02.20224303.
- 65. Libster R, Pérez Marc G, Wappner D, Coviello S, Bianchi A, Braem V, et al. Early High-Titer Plasma Therapy to Prevent Severe Covid-19 in Older Adults. N Engl J Med. 2021 Jan 6;NEJMoa2033700.
- 66. Ray Y, Paul SR, Bandopadhyay P, D'Rozario R, Sarif J, Lahiri A, Bhowmik D, et al. Clinical and Immunological Benefits of Convalescent Plasma Therapy in Severe COVID-19: Insights from a Single Center Open Label Randomised Control Trial. [Preprint]. 2020 Infectious Diseases (except HIV/AIDS). <u>https://doi.org/10.1101/2020.11.25.20237883</u>.
- 67. Horby PW, Estcourt L, Peto L, Emberson JR, Staplin N, Spata E, et al. Convalescent plasma in patients admitted to hospital with COVID-19 (RECOVERY): a randomised, controlled, open-label, platform trial [Internet]. Infectious Diseases (except HIV/AIDS); 2021 Mar [cited 2021 Mar 11]. Available from: http://medrxiv.org/lookup/doi/10.1101/2021.03.09.21252736
- 68. Baklaushev V, Averyanov AV, Sotnikova AG, Perkina AS, Ivanov A, Yusubalieva GM, et al. SAFETY AND EFFICACY OF CONVALESCENT PLASMA FOR COVID-19: THE FIRST RESULTS OF A CLINICAL STUDY. Journal of Clinical Practice [Internet]. 2020 Jul 17 [cited 2021 Feb 14]; Available from: <u>https://journals.ecovector.com/clinpractice/article/view/35168</u>
- 69. O'Donnell MR, Grinsztejn B, Cummings MJ, Justman J, Lamb MR, Eckhardt CM, et al. A randomized, double-blind, controlled trial of convalescent plasma in adults with severe COVID-19 [Internet]. Infectious Diseases (except HIV/AIDS); 2021 Mar [cited 2021 Mar 18]. Available from: <u>http://medrxiv.org/lookup/doi/10.1101/2021.03.12.21253373</u>
- 70. Gonzalez JLB, González Gámez M, Mendoza Enciso EA, Esparza Maldonado RJ, Palacios DH, Campos SD, et al. Efficacy and safety of convalescent plasma and intravenous immunoglobulin in critically ill COVID-19 patients. A controlled clinical trial [Internet]. Infectious Diseases (except HIV/AIDS); 2021 Mar [cited 2021 Apr 5]. Available from: <u>http://medrxiv.org/lookup/doi/10.1101/2021.03.28.21254507</u>
- 71. Pouladzadeh M, Safdarian M, Eshghi P, Abolghasemi H, Bavani AG, Sheibani B, et al. A randomized clinical trial evaluating the immunomodulatory effect of convalescent plasma on COVID-19-related cytokine storm. Internal and emergency medicine [Internet]. 2021;



Available from:

http://www.epistemonikos.org/documents/1996674ceda1dbb24d8246a2f7b3b4f65135369

- 72. Bennett-Guerrero E, Romeiser JL, Talbot LR, Ahmed T, Mamone LJ, Singh SM, et al. Severe Acute Respiratory Syndrome Coronavirus 2 Convalescent Plasma Versus Standard Plasma in Coronavirus Disease 2019 Infected Hospitalized Patients in New York: A Double-Blind Randomized Trial. Critical Care Medicine [Internet]. 2021 Apr 16 [cited 2021 Apr 27];Publish Ahead of Print. Available from: <u>https://journals.lww.com/10.1097/CCM.00000000005066</u>
- 73. Balcells ME, Rojas L, Le Corre N, Martínez-Valdebenito C, Ceballos ME, Ferrés M, et al. Early versus deferred anti-SARS-CoV-2 convalescent plasma in patients admitted for COVID-19: A randomized phase II clinical trial. PLoS Med. 2021 Mar;18(3):e1003415.
- 74. Joyner MJ, Bruno KA, Klassen SA, Kunze KL, Johnson PW, Lesser ER, et al. Safety update: COVID-19 convalescent plasma in 20,000 hospitalized patients. Mayo Clin Proc 2020;95(9):1888–97. Available from: https://doi.org/10.1016/j.mayocp.2020.06.028
- 75. Chen J, Xia L, Liu L, Xu Q, Ling Y, Huang D, et al. Antiviral activity and safety of darunavir/cobicistat for the treatment of COVID-19. Open Forum Infect Dis 2020;7(7):ofaa241. Available from: https://doi.org/10.1093/ofid/ofaa241.
- 76. Cadegiani FA, McCoy J, Wambier CG, Goren A. 5-alpha-reductase inhibitors reduce remission time of COVID-19: results from a randomized double blind placebo controlled interventional trial in 130 SARS-CoV-2 positive men [Preprint]. MedRxiv 2020. Available from: https://doi.org/10.1101/2020.11.16.20232512.
- 77. Cadegiani FA, McCoy J, Gustavo Wambier C, Goren A. Early Antiandrogen Therapy With Dutasteride Reduces Viral Shedding, Inflammatory Responses, and Time-to-Remission in Males With COVID-19: A Randomized, Double-Blind, Placebo-Controlled Interventional Trial (EAT-DUTA AndroCoV Trial – Biochemical). Cureus [Internet]. 2021 Feb 1 [cited 2021 Feb 14]
- 78. Delgado-Enciso I, Paz-Garcia J, Barajas-Saucedo CE, Mokay-Ramírez KA, Meza-Robles C, Lopez-Flores R, et al. Patient-reported health outcomes after treatment of COVID-19 with nebulized and/or intravenous neutral electrolyzed saline combined with usual medical care versus usual medical care alone: a randomized, open-label, controlled trial [Preprint]. ResearchSquare 2020. Available from: <u>https://doi.org/10.21203/rs.3.rs-68403/v1</u>.





- 79. Olha Holubovska, Denisa Bojkova, Stefano Elli, Marco bechtel, David Boltz, Miguel Muzzio, et al. Enisamium is an inhibitor of the SARS-CoV-2 RNA polymerase and shows improvement of recovery in COVID-19 patients in an interim analysis of a clinical trial. medRxiv [Internet]. 2021.
- 80. Samimagham H, Azad M, Haddad M, Arabi M, Hooshyar D, KazemiJahromi M. The Efficacy of Famotidine in improvement of outcomes in Hospitalized COVID-19 Patients: A phase III randomised clinical trial. ResearchSquare [Internet]. 2021; Available from: http://www.epistemonikos.org/documents/a38a60b031b058f125e2d5572d2bc7678b6764 98
- 81. Chen C, Huang J, Cheng Z, Wu J, Chen S, Zhang Y, et al. Favipiravir versus arbidol for COVID-19: a randomized clinical trial [Preprint]. MedRxiv 2020. Available from: https://doi.org/10.1101/2020.03.17.20037432.
- 82. Ivashchenko AA, Dmitriev KA, Vostokova NV, Azarova VN, Blinow AA, Egorova AN, et al. Interim results of a phase II/III multicenter randomized clinical trial of AVIFAVIR in hospitalized patients with COVID-19. MedRxiv 202. Available from: https://doi.org/10.1101/2020.07.26.20154724.
- 83. Doi Y, Hibino M, Hase R, Yamamoto M, Kasamatsu Y, Hirose M, et al. A prospective, randomized, open-label trial of early versus late favipiravir in hospitalized patients with COVID-19. Antimicrob Agents Chemother 2020; 64:e01897-20. Available from: https://doi.org/10.1128/AAC.01897-20.
- 84. Dabbous HM, El-Sayed MH, El Assal G, Elghazaly H, Ebeid FFS, Sherief AF, et al. A randomized controlled study of favipiravir vs hydroxychloroquine in COVID-19 management: what have we learned so far? [Preprint]. ResearchSquare 2020. Available from: https://doi.org/10.21203/rs.3.rs-83677/v1.
- 85. Zhao H, Zhu Q, Zhang C, Li J, Wei M, Qin Y, et al. Tocilizumab combined with favipiravir in the treatment of COVID-19: a multicenter trial in a small sample size. Biomed Pharmacother 2021; 133:110825. Available from: https://doi.org/10.1016/j.biopha.2020.110825.
- 86. Khamis F, Al Naabi H, Al Lawati A, Ambusaidi Z, Al Sharji M, Al Barwani U, et al. Randomized controlled open label trial on the use of favipiravir combined with inhaled interferon beta-1b in hospitalized patients with moderate to severe COVID-19



pneumonia. Int J Infect Dis 2020; 102:538-43. Available from: https://doi.org/10.1016/j.ijid.2020.11.008.

- Ruzhentsova T, Chukhliaev P, Khavkina D, Garbuzov A, Oseshnyuk R, Soluyanova T, et al. Phase 3 trial of coronavir (favipiravir) in patients with mild to moderate COVID-19 [Preprint]. 2020. Available from SSRN: https://doi.org/10.2139/ssrn.3696907.
- 88. Udwadia ZF, Singh P, Barkate H, Patil S, Rangwala S, Pendse A, et al. Efficacy and safety of favipiravir, an oral RNA-dependent RNA polymerase inhibitor, in mild-tomoderate COVID-19: a randomized, comparative, open-label, multicenter, phase 3 clinical trial [Preprint]. Int J Infect Dis 2020. Available from: <u>https://doi.org/10.1016/j.ijid.2020.11.142</u>.
- 89. Ogarev Mordovia State University, Saransk, Russian Federation, Balykova LA, Govorov AV, A.I.Evdokimov Moscow State University of Medicine and Dentistry, Moscow, Russian Federation, Vasilyev AO, A.I.Evdokimov Moscow State University of Medicine and Dentistry, Moscow, Russian Federation, et al. Characteristics of COVID-19 and possibilities of early causal therapy. Results of favipiravir use in clinical practice. Infekc bolezni. 2020;18(3):30–40.
- 90. Solaymani-Dodaran M, Ghanei M, Bagheri M, Qazvini A, Vahedi E, Hassan Saadat S, et al. Safety and efficacy of Favipiravir in moderate to severe SARS-CoV-2 pneumonia. International Immunopharmacology. 2021 Jun;95:107522.
- 91. Zhao H, Zhang C, Zhu Q, Chen X, Chen G, Sun W, et al. Favipiravir in the treatment of patients with SARS-CoV-2 RNA recurrent positive after discharge: A multicenter, openlabel, randomized trial. International Immunopharmacology. 2021 Aug;97:107702.
- 92. Bosaeed M, Mahmoud E, Alharbi A, Altayeib H, Albayat H, Alharbi F, et al. Favipiravir and Hydroxychloroquine Combination Therapy in Patients with Moderate to Severe COVID-19 (FACCT): An Open-Label, Multicentre, Randomised, Controlled Trial. SSRN Journal [Internet]. 2021 [cited 2021 May 5]; Available from: https://www.ssrn.com/abstract=3829663
- 93. Davoodi L, Abedi SM, Salehifar E, Alizadeh-Navai R, Rouhanizadeh H, Khorasani G, Hosseinimehr SJ. Febuxostat therapy in outpatients with suspected COVID-19: a clinical trial. Int J Clin Pract 2020; 74:e13600. Available from: https://doi.org/10.1111/ijcp.13600.



tion

- 94. Lenze EJ, Mattar C, Zorumski CF, Stevens A, Schweiger J, Nicol GE, et al. Fluvoxamine vs placebo and clinical deterioration in outpatients with symptomatic COVID-19: a randomized clinical trial. JAMA 2020 Published online November 12, 2020. Available from: <u>https://doi.org/10.1001/jama.2020.22760</u>.
- 95. Shogenova LV, Petrikov SS, Zhuravel SV, Gavrilov PV, Utkina II, Varfolomeev SD, et al. Thermal Helium-Oxygen Mixture as Part of a Treatment Protocol for Patients with COVID-19. Annals RAMS. 2020 Dec 4;75(5S):353–62.
- 96. Ashraf S, Ashraf S, Ashraf M, Imran MA, Kalsoom L, Siddiqui UN, et al. Honey and Nigella sativa against COVID-19 in Pakistan (HNS-COVID-PK): A multi-center placebo-controlled randomized clinical trial [Internet]. Infectious Diseases (except HIV/AIDS); 2020 Nov [cited 2021 May 4]. Available from: http://medrxiv.org/lookup/doi/10.1101/2020.10.30.20217364
- 97. Borba MGS, Val FFA, Sampaio VS, Alexandre MAA, Melo GC, Brito M, et al. Effect of high vs low doses of chloroquine diphosphate as adjunctive therapy for patients hospitalized with severe acute respiratory syndrome coronavirus 2 (SARS-CoV-2) infection: a randomized clinical trial. JAMA Netw Open 2020;3(4):e208857. Available from: https://doi.org/10.1001/jamanetworkopen.2020.8857.
- 98. Huang M, Tang T, Pang P, Li M, Ma R, Lu J, et al. Treating COVID-19 with chloroquine. J Mol Cell Biol 2020;12(4):322–25. Available from: https://doi.org/10.1093/jmcb/mjaa014.
- 99. The RECOVERY Collaborative Group. Effect of hydroxychloroquine in hospitalized patients with COVID-19. N Engl J Med 2020;383:2030-40. Available from: https://doi.org/10.1056/NEJMoa2022926.
- 100. Mitja O, Ubals M, Corbacho M, Alemany A, Suner C, Tebe C, et al. A clusterrandomized trial of hydroxychloroquine as prevention of COVID-19 transmission and disease [Preprint]. MedRxiv 2020. Available from: https://doi.org/10.1101/2020.07.20.20157651.
- Boulware DR, Pullen MF, Bangdiwala AS, Pastick KA, Lofgren SM, Okafor EC, et al. A randomized trial of hydroxychloroquine as postexposure prophylaxis for COVID-19. N Engl J Med 2020;383:517-25. Available from: https://doi.org/10.1056/NEJMoa2016638.





- 102. Cavalcanti AB, Zampieri FG, Rosa RG, Azevedo LCP, Veiga VC, Avezum A, et al. Hydroxychloroquine with or without azithromycin in mild-to-moderate COVID-19. N Engl J Med 2020;383:2041-52. Available from: https://doi.org/10.1056/NEJMoa2019014.
- 103. Kamran SM, Mirza ZH, Naseem A, Saeed F, Azam R, Ullah N, et al. Clearing the fog: is HCQ effective in reducing COVID-19 progression: a randomized controlled trial [Preprint]. MedRxiv 2020. Available from: https://doi.org/10.1101/2020.07.30.20165365.
- 104. Skipper CP, Pastick KA, Engen NW, Bangdiwala AS, Abassi M, Lofgren SM, et al. Hydroxychloroquine in nonhospitalized adults with early COVID-19: a randomized trial. Ann Int Med 2020;173(8):623-31. Available from: https://doi.org/10.7326/M20-4207.
- 105. Mitjà O, Corbacho-Monné M, Ubals M, Tebe C, Peñafiel J, Tobias A, et al. Hydroxychloroquine for early treatment of adults with mild COVID-19: a randomizedcontrolled trial. Clin Infect Dis 2020; ciaa1009. Available from: https://doi.org/10.1093/cid/ciaa1009.
- 106. Tang W, Cao Z, Han M, Wang Z, Chen J, Sun W, et al. Hydroxychloroquine in patients with mainly mild to moderate coronavirus disease 2019: open label, randomised controlled trial. BMJ 2020;369:m1849. Available from: https://doi.org/10.1136/bmj.m1849.
- 107. Chen Z, Hu J, Zhang Z, Jiang SS, Han S, Yan D, et al. Efficacy of hydroxychloroquine in patients with COVID-19: results of a randomized clinical trial [Preprint]. MedRxiv 2020. Available from: https://doi.org/10.1101/2020.03.22.20040758.
- 108. Chen L, Zhang Z-y, Fu J-g, Feng Z-p, Zhang S-z, Han Q-y, et al. Efficacy and safety of chloroquine or hydroxychloroquine in moderate type of COVID-19: a prospective open-label randomized controlled study [Preprint]. MedRxiv 2020. Available from: https://doi.org/10.1101/2020.06.19.20136093.
- 109. Chen C-P, Lin Y-C, Chen T-C, Tseng T-Y, Wong H-L, Kuo C-Y, et al. A multicenter, randomized, open-label, controlled trial to evaluate the efficacy and tolerability of hydroxychloroquine and a retrospective study in adult patients with mild to moderate coronavirus disease 2019 (COVID-19) [Preprint]. MedRxiv 2020. Available from: https://doi.org/10.1101/2020.07.08.20148841.



an World Health Organization Americas

- Chen J, Liu D, Liu L, Liu P, Xu Q, Xia L, et al. A pilot study of hydroxychloroquine in treatment of patients with moderate COVID-19. □□□学学报 (医学版) (Journal of Zhejiang University. Medical Sciences) 2020; 49(2):215–19. Available from: https://doi.org/10.3785/j.issn.1008-9292.2020.03.03.
- 111. Abd-Elsalam S, Esmail ES, Khalaf M, Abdo EF, Medhat MA, Abd El Ghafar MS, et al. Hydroxychloroquine in the treatment of COVID-19: a multicenter randomized controlled study. Am J Trop Med Hyg 2020; 13(4):635-39. Available from: https://doi.org/10.4269/ajtmh.20-0873.
- 112. Rajasingham R, Bangdiwala AS, Nicol MR, Skipper CP, Pastick KA, Axelrod ML, et al. Hydroxychloroquine as pre-exposure prophylaxis for COVID-19 in healthcare workers: a randomized trial. Clin Infect Dis 2020; ciaa1571. Available from: https://doi.org/10.1093/cid/ciaa1571.
- 113. Ulrich RJ, Troxel AB, Carmody E, Eapen J, Bäcker M, DeHovitz JA, et al. Treating COVID-19 with hydroxychloroquine (TEACH): a multicenter, double-blind, randomized controlled trial in hospitalized patients. Open Forum Infect Dis 2020;7(10): ofaa446. Available from: https://doi.org/10.1093/ofid/ofaa446.
- 114. Grau-Pujol B, Camprubí D, Marti-Soler H, Fernández-Pardos M, Carreras-Abad C, et al. Pre-exposure prophylaxis with hydroxychloroquine for COVID-19: initial results of a double-blind, placebo-controlled randomized clinical trial [Preprint]. ResearchSquare 2020. Available from: https://doi.org/10.21203/rs.3.rs-72132/v1.
- 115. Abella BS, Jolkovsky EL, Biney BT, Uspal JE, Hyman MC, Frank I, et al. Efficacy and safety of hydroxychloroquine vs placebo for pre-exposure SARS-CoV-2 prophylaxis among health care workers: a randomized clinical trial. JAMA Int Med 2020 published online September 30. Available from: https://doi.org/10.1001/jamainternmed.2020.6319.
- WHO Solidarity Trial Consortium, Pan H, Peto R, Abdool Karim Q, Alejandria M, Henao Restrepo AM, Hernandez Garcia C, et al. Repurposed antiviral drugs for COVID-19; interim WHO SOLIDARITY trial results [Preprint]. MedRxiv 2020. Available at: https://doi.org/10.1101/2020.10.15.20209817.
- 117. Barnabas RV, Brown ER, Bershteyn A, Stankiewicz Karita HC, Johnston C, Thorpe LE, Kottkamp A, et al. Hydroxychloroquine as Postexposure Prophylaxis to



Prevent Severe Acute Respiratory Syndrome Coronavirus 2 Infection : A Randomized Trial. Annals of Internal Medicine 2020. <u>https://doi.org/10.7326/M20-6519</u>.

- 118. Self WH, Semler MW, Leither LM, Casey JD, Angus DC, Brower RG, et al. Effect of hydroxychloroquine on clinical status at 14 days in hospitalized patients with COVID-19: a randomized clinical trial. JAMA 2020;324(21):2165-76. Available from: https://doi.org/10.1001/jama.2020.22240.
- Brown SM, Peltan I, Kumar N, Leither L, Webb BJ, Starr N, et al. Hydroxychloroquine vs. azithromycin for hospitalized patients with COVID-19 (HAHPS): results of a randomized, active comparator trial. Ann Am Thor Soc 2020; published online 9 November 2020. Available from: https://doi.org/10.1513/AnnalsATS.202008-940OC.
- 120. Dubée V, Roy P-M, Vielle B, Parot-Schinkel E, Blanchet O, Darsonval A, et al. Hydroxychloroquine in mild-to-moderate COVID-19: a placebo-controlled double blind trial. Clinical Microbiology and Infection. 2021 Apr;S1198743X21001403.
- 121. Omrani AS, Pathan SA, Thomas SA, Harris TRE, Coyle PV, Thomas CE, et al. Randomized double-blinded placebo-controlled trial of hydroxychloroquine with or without azithromycin for virologic cure of non-severe COVID-19. EClinicalMedicine 2020;29: 100645. Available from: <u>https://doi.org/10.1016/j.eclinm.2020.100645</u>.
- 122. Dabbous HM, El-Sayed MH, Assal GE, Elghazaly H, Ebeid FF, Sherief AF, et al. A Randomized Controlled Study Of Favipiravir Vs Hydroxychloroquine In COVID-19 Management: What Have We Learned So Far? [Internet]. In Review; 2020 Sep [cited 2020 Oct 1]. Available from: <u>https://www.researchsquare.com/article/rs-83677/v1</u>
- 123. Hernandez-Cardenas C, Thirion-Romero I, Rivera-Martinez NE, Meza-Meneses P, Remigio-Luna A, Perez-Padilla R. Hydroxychloroquine for the Treatment of Severe Respiratory Infection by COVID-19: A Randomized Controlled Trial. medRxiv [Internet]. 2021; Available from:

http://www.epistemonikos.org/documents/0881ad73607247595bdf210de533bbd94651b0 b4

- 124. Johnston C, Brown ER, Stewart J, Karita HCS, Kissinger PJ, Dwyer J, et al. Hydroxychloroquine with or without azithromycin for treatment of early SARS-CoV-2 infection among high-risk outpatient adults: A randomized clinical trial. EClinicalMedicine. 2021 Feb;100773.
- 125. Purwati, Budiono, Rachman BE, Yulistiani, Miatmoko A, Nasronudin, et al. A Randomized, Double-Blind, Multicenter Clinical Study Comparing the Efficacy and Safety of a Drug Combination of Lopinavir/Ritonavir-Azithromycin, Lopinavir/Ritonavir-Doxycycline, and Azithromycin-Hydroxychloroquine for Patients





Diagnosed with Mild to Moderate COVID-19 Infections. Huyut Z, editor. Biochemistry Research International. 2021 Feb 9;2021:1–12.

- 126. Gonzalez JLB, González Gámez M, Enciso EAM, Maldonado RJE, Hernández Palacios D, Dueñas Campos S, et al. Efficacy and safety of Ivermectin and Hydroxychloroquine in patients with severe COVID-19. A randomized controlled trial [Internet]. Infectious Diseases (except HIV/AIDS); 2021 Feb [cited 2021 Mar 1]. Available from: <u>http://medrxiv.org/lookup/doi/10.1101/2021.02.18.21252037</u>
- 127. Amaravadi RK, Giles L, Carberry M, Hyman MC, Frank I, Nasta SD, et al. Hydroxychloroquine for SARS-CoV-2 positive patients quarantined at home: The first interim analysis of a remotely conducted randomized clinical trial [Internet]. Infectious Diseases (except HIV/AIDS); 2021 Feb [cited 2021 Mar 4]. Available from: <u>http://medrxiv.org/lookup/doi/10.1101/2021.02.22.21252228</u>
- 128. Galan LEB, Santos NM dos, Asato MS, Araújo JV, de Lima Moreira A, Araújo AMM, et al. Phase 2 randomized study on chloroquine, hydroxychloroquine or ivermectin in hospitalized patients with severe manifestations of SARS-CoV-2 infection. Pathogens and Global Health. 2021 Mar 8;1–8.
- Seet RCS, Quek AML, Ooi DSQ, Sengupta S, Lakshminarasappa SR, Koo CY, et al. Positive impact of oral hydroxychloroquine and povidone-iodine throat spray for COVID-19 prophylaxis: an open-label randomized trial. International journal of infectious diseases : IJID : official publication of the International Society for Infectious Diseases [Internet]. 2021; Available from:

http://www.epistemonikos.org/documents/f0a6f1dede7897794397549169853a5d5c7c6c0 e

- 130. Reis G, Moreira Silva EADS, Medeiros Silva DC, Thabane L, Singh G, Park JJH, et al. Effect of Early Treatment With Hydroxychloroquine or Lopinavir and Ritonavir on Risk of Hospitalization Among Patients With COVID-19: The TOGETHER Randomized Clinical Trial. JAMA network open. 2021;4(4):e216468.
- 131. Réa-Neto Á, Bernardelli RS, Câmara BMD, Reese FB, Queiroga MVO, Oliveira MC. An open-label randomized controlled trial evaluating the efficacy of chloroquine/hydroxychloroquine in severe COVID-19 patients. Sci Rep. 2021 Dec;11(1):9023.
- 132. Hadanny A, Finci S, Catalogna M, Abu Hamed R, Korin C, Gabriella L, et al. Hyperbaric Oxygen Therapy for COVID-19 Patients: A Prospective, Randomized Controlled Trial. SSRN Journal [Internet]. 2020 [cited 2021 Apr 19]; Available from: <u>https://www.ssrn.com/abstract=3745115</u>
- 133. Mansour E, Palma AC, Ulaf RG, Ribeiro LC, Bernardes AF, Nunes TA, et al. Pharmacological inhibition of the kinin-kallikrein system in severe COVID-19: a proof-





of-concept study [Preprint]. MedRxiv 2020. Available from: https://doi.org/10.1101/2020.08.11.20167353.

- 134. Vlaar APJ, e Bruin S, Busch M, Timmermans SAMEG, van Zeggeren IE, Koning R, et al. Anti-C5a antibody IFX-1 (vilobelimab) treatment versus best supportive care for patients with severe COVID-19 (PANAMO): an exploratory, open-label, phase 2 randomised controlled trial. Lancet Rheumatol 2020;2(12):E764-73. Available from: https://doi.org/10.1016/S2665-9913(20)30341-6.
- 135. Lopardo G, Belloso WH, Nannini E, Colonna M, Sanguineti S, Zylberman V, et al. RBD-specific polyclonal F(ab')2 fragments of equine antibodies in patients with moderate to severe COVID-19 disease: A randomized, multicenter, double-blind, placebo-controlled, adaptive phase 2/3 clinical trial. EClinicalMedicine. 2021 Apr;100843.
- 136. Esquivel-Moynelo I, Perez-Escribano J, Duncan-Robert Y, Vazque-Blonquist D, Bequet-Romero M, Baez-Rodriguez L, et al. Effect and safety of combination of interferon alpha-2b and gamma or interferon alpha-2b for negativization of SARS-CoV-2 viral RNA: preliminary results of a randomized controlled clinical trial [Preprint]. MedRxiv 2020. Available from: https://doi.org/10.1101/2020.07.29.20164251
- 137. Davoudi-Monfared E, Rahmani H, Khalili H, Hajiabdolbaghi M, Salehi M, Abbasian L, et al. Efficacy and safety of interferon beta-1a in treatment of severe COVID-19: a randomized clinical trial [Preprint] MedRxiv 2020. Available from: <u>https://doi.org/10.1101/2020.05.28.20116467</u>.
- 138. Darazam I, Pourhoseingholi M, Shokouhi S, Irvani S, Mokhtari M, Shabani M, et al. Role of Interferon Therapy in Severe COVID-19: The COVIFERON Randomized Controlled Trial. ResearchSquare [Internet]. 2021.
- 139. Darazam I, Hatami F, Rabiei M, Pourhoseingholi M, Shabani M, Shokouhi S, et al. An Investigation Into the Beneficial Effects of High-Dose Interferon beta 1-a, Compared to Low-Dose Interferon Beta 1-a (the base therapeutic regimen) in moderate to severe COVID-19. ResearchSquare [Internet]. 2021.
- 140. Monk PD, Marsden RJ, Tear VJ, Brookes J, Batten TN, Mankowski M, et al. Safety and efficacy of inhaled nebulised interferon beta-1a (SNG001) for treatment of SARS-CoV-2 infection: a randomised, double-blind, placebo-controlled, phase 2 trial. Lancet Respir Med 2020; published online 12 November 2020. Available from: https://doi.org/10.1016/S2213-2600(20)30511-7.
- Rahmani H, Davoudi-Monfared E, Nourian A, Khalili H, Hajizadeh N, Jalalabadi NZ, et al. Interferon β-1b in treatment of severe COVID-19: a randomized clinical trial. Int Immunopharmacol 2020;88:106903. Available from: https://doi.org/10.1016/j.intimp.2020.106903.

PAHO (S) Pan American Health Organization

ation

- 142. Myasnikov AL, Berns SA, Talyzin PA, Ershov FI. Interferon gamma in the treatment of patients with moderate COVID-19. Voprosy virusologii. 2021 Mar 7;66(1):47–54.
- 143. Fu W, Yan L, Liu L, Hu H, Cheng X, Liu P, et al. An open-label, randomized trial of the combination of IFN-κ plus TFF2 with standard care in the treatment of patients with moderate COVID-19. EclinicalMedicine 2020;27:100547. Available from: https://doi.org/10.1016/j.eclinm.2020.100547.
- 144. Chahla RE, Medina Ruiz L, Ortega ES, Morales MF, Barreiro F, George A, et al. A Randomized Trial - Intensive Treatment Based in Ivermectin and Iota-Carrageenan as Pre-Exposure Prophylaxis for COVID-19 in Healthcare Agents [Internet]. Infectious Diseases (except HIV/AIDS); 2021 Mar [cited 2021 Apr 2]. Available from: <u>http://medrxiv.org/lookup/doi/10.1101/2021.03.26.21254398</u>
- 145. Figueroa JM, Lombardo M, Dogliotti A, Flynn LP, Giugliano RP, Simonelli G, et al. Efficacy of a nasal spray containing Iota-Carrageenan in the prophylaxis of COVID-19 in hospital personnel dedicated to patients care with COVID-19 disease A pragmatic multicenter, randomized, double-blind, placebo-controlled trial (CARR-COV-02) [Internet]. Infectious Diseases (except HIV/AIDS); 2021 Apr [cited 2021 Apr 20]. Available from: <u>http://medrxiv.org/lookup/doi/10.1101/2021.04.13.21255409</u>
- 146. Kumar S, de Souza R, Nadkar M, Guleria R, Trikha A, Joshi SR, Loganathan S, Vaidyanathan S, Marwah A, and Athalye S. A Two-Arm, Randomized, Controlled, Multi-Centric, Open-Label Phase-2 Study to Evaluate the Efficacy and Safety of Itolizumab in Moderate to Severe ARDS Patients Due to COVID-19. [Preprint]. Allergy and Immunology 2020. <u>https://doi.org/10.1101/2020.12.01.20239574</u>.
- 147. Shouman W., Nafae M., Awad Hegazy A., et al. Use of Ivermectin as a potential chemoprophylaxis for COVID-19 in Egypt : A Randomised clinical trial Journal of Clinical and Diagnostic Research, doi:10.7860/JCDR/2020/46795.0000
- 148. Chowdhury ATMM, Shahbaz M, Karim MR, Islam J, Guo D, He S. A randomized trial of ivermectin-doxycycline and hydroxychloroquine-azithromycin therapy on COVID19 patients [Preprint]. ResearchSquare 2020. Available from: https://doi.org/10.21203/rs.3.rs-38896/v1.
- Podder C, Chowdhury N, Sina M, Haque W. Outcome of ivermectin treated mild to moderate COVID-19 cases: a single-centre, open-label, randomised controlled study [Internet]. IMC J Med Sci 2020;14(2):002. Available from: http://www.imcjms.com/registration/journal_abstract/353



on

- 150. Hashim HA, Maulood MF, Rasheed AM, Fatak DF, Kabah KK, Abdulamir AS. Controlled randomized clinical trial on using ivermectin with doxycycline for treating COVID-19 patients in Baghdad, Iraq [Preprint]. MedRxiv 2020. Available from: https://doi.org/10.1101/2020.10.26.20219345.
- Elgazzar A, Hany B, Youssef SA, Hafez M, Moussa H. Efficacy and safety of ivermectin for treatment and prophylaxis of COVID-19 pandemic [Preprint].
 ResearchSquare 2020. Available from: https://doi.org/10.21203/rs.3.rs-100956/v1.
- 152. Krolewiecki A, Lifschitz A, Moragas M, Travacio M, Valentini R, Alonso DF, et al. Antiviral effect of high-dose ivermectin in adults with COVID-19: a pilot randomised, controlled, open label, multicentre trial [Preprint]. 2020 Available from SSRN: https://doi.org/10.2139/ssrn.3714649.
- 153. Niaee MS, Gheibi N, Namdar P, Allami A, Zolghadr L, Javadi A, Amin Karampour, et al. 2020. Ivermectin as an adjunct treatment for hospitalized adult COVID-19 patients: a randomized multi-center clinical trial [Preprint]. ResearchSquare 2020. https://doi.org/10.21203/rs.3.rs-109670/v1.
- 154. Sabeena A, Karim MM, Ross ag, Hossain ms, Clemens jd, Sumiya MK, Phru CS, et al. A Five Day Course of Ivermectin for the Treatment of COVID-19 May Reduce the Duration of Illness. International Journal of Infectious Diseases 2020. S1201971220325066. https://doi.org/10.1016/j.ijid.2020.11.191.
- 155. Chaccour C, Casellas A, Blanco-Di Matteo A, Pineda I, Fernandez-Montero A, Ruiz-Castillo P, et al. The effect of early treatment with ivermectin on viral load, symptoms and humoral response in patients with non-severe COVID-19: A pilot, doubleblind, placebo-controlled, randomized clinical trial. EClinicalMedicine. 2021 Jan;100720.
- 156. Zeeshan Khan Chachar A, Ahmad Khan K, Asif M, Tanveer K, Khaqan A, Basri R. Effectiveness of Ivermectin in SARS-CoV-2/COVID-19 Patients. ijSciences. 2020;9(09):31–5.
- 157. Babalola OE, Bode CO, Ajayi AA, Alakaloko FM, Akase IE, Otrofanowei E, et al. Ivermectin shows clinical benefits in mild to moderate Covid19 disease: A randomised controlled double blind dose response study in Lagos. [Internet]. Infectious Diseases (except HIV/AIDS); 2021 Jan [cited 2021 Jan 7]. Available from: http://medrxiv.org/lookup/doi/10.1101/2021.01.05.21249131



BE AW

- 158. Kirti R, Roy R, Pattadar C, Raj R, Agarwal N, Biswas B, et al. Ivermectin as a potential treatment for mild to moderate COVID-19: A double blind randomized placebo-controlled trial [Internet]. Infectious Diseases (except HIV/AIDS); 2021 Jan [cited 2021 Jan 11]. Available from: http://medrxiv.org/lookup/doi/10.1101/2021.01.05.21249310
- 159. Hill A, Abdulamir A, Ahmed S, Asghar A, Babalola OE, Basri R, et al. Metaanalysis of randomized trials of ivermectin to treat SARS-CoV-2 infection [Internet]. In Review; 2021 Jan [cited 2021 Jan 29]. Available from: https://www.researchsquare.com/article/rs-148845/v1
- 160. Shah Bukhari KH, Asghar A, Perveen N, Hayat A, Mangat SA, Butt KR, et al. Efficacy of Ivermectin in COVID-19 Patients with Mild to Moderate Disease [Internet]. Infectious Diseases (except HIV/AIDS); 2021 Feb [cited 2021 Mar 9]. Available from: http://medrxiv.org/lookup/doi/10.1101/2021.02.02.21250840
- 161. Okumuş N, Demirtürk N, ÇetiNkaya RA, Güner R, Avcı İY, Orhan S, et al. Evaluation of the Effectiveness and Safety of Adding Ivermectin to Treatment in Severe COVID-19 Patients [Internet]. In Review; 2021 Feb [cited 2021 Mar 9]. Available from: <u>https://www.researchsquare.com/article/rs-224203/v1</u>
- 162. López-Medina E, López P, Hurtado IC, Dávalos DM, Ramirez O, Martínez E, et al. Effect of Ivermectin on Time to Resolution of Symptoms Among Adults With Mild COVID-19: A Randomized Clinical Trial. JAMA [Internet]. 2021 Mar 4 [cited 2021 Mar 9]; Available from: <u>https://jamanetwork.com/journals/jama/fullarticle/2777389</u>
- 163. Pott-Junior H, Bastos Paoliello MM, de Queiroz Constantino Miguel A, da Cunha AF, de Melo Freire CC, Neves FF, et al. Use of ivermectin in the treatment of Covid-19: a pilot trial. Toxicology Reports. 2021 Mar;S2214750021000445.
- 164. Kishoria N, Mathur SL, Parmar V, Kaur RJ, Agarwal H, Parihar BS, et al. Ivermectin as Adjuvant to Hydroxycholoroquine in Patients Resistant to Standard Treatment for SARS-COV-2: Results of an Open-Label Randomized Clinical Study. PIJR. 2020 Aug 15;1–4.
- 165. Sakoulas G, Geriak M, Kullar R, Greenwood K, Habib M, Vyas A, et al. Intravenous immunoglobulin (IVIG) significantly reduces respiratory morbidity in COVID-19 pneumonia: a prospective randomized trial [Preprint]. MedRxiv 2020. Available from: https://doi.org/10.1101/2020.07.20.20157891.



- 166. Gharebaghi N, Nejadrahim R, Mousavi SJ, Sadat-Ebrahimi S-R, Hajizadeh R. The use of intravenous immunoglobulin gamma for the treatment of severe coronavirus disease 2019: a randomised placebo-controlled double-blind clinical trial [Preprint]. ResearchSquare 2020. Available from: https://doi.org/10.21203/rs.3.rs-40899/v2.
- 167. Tabarsi P, Barati S, Jamaati H, Haseli S, Marjani M, Moniri A, et al. Evaluating the effects of intravenous immunoglobulin (IVIG) on the management of severe COVID-19 cases: a randomized controlled trial [Internet]. Int Immunopharmacol 2020:107205. Available from: <u>https://doi.org/10.1016/j.intimp.2020.107205</u>.
- 168. R S R, Barge VB, Darivenula AK, Dandu H, Kartha RR, Bafna V, et al. A Phase II Safety and Efficacy Study on Prognosis of Moderate Pneumonia in COVID-19 patients with Regular Intravenous Immunoglobulin Therapy. The Journal of Infectious Diseases. 2021 Feb 15;jiab098.
- 169. Haran JP, Zheng Y, Knobil K, Palma NA, Lawrence JF, Wingertzahn MA. Targeting the Microbiome With KB109 in Outpatients with Mild to Moderate COVID-19 Reduced Medically Attended Acute Care Visits and Improved Symptom Duration in Patients With Comorbidities [Internet]. Infectious Diseases (except HIV/AIDS); 2021 Mar [cited 2021 Apr 5]. Available from: http://medrxiv.org/lookup/doi/10.1101/2021.03.26.21254422
- 170. Endam LM, Tremblay C, Filali A, Desrosiers MY. Intranasal Application of Lactococcus Lactis W 136 Bacteria Early in SARS-COV-2 Infection May Have a Beneficial Immunomodulatory Effect: A Proof-of-Concept Study [Internet]. Infectious Diseases (except HIV/AIDS); 2021 Apr [cited 2021 May 3]. Available from: http://medrxiv.org/lookup/doi/10.1101/2021.04.18.21255699
- 171. Hu K, Wang M, Zhao Y, Zhang Y, Wang T, Zheng Z, et al. A small-scale medication of leflunomide as a treatment of COVID-19 in an open-label blank-controlled clinical trial [Internet]. Virol Sin 2020. Available from: https://doi.org/10.1007/s12250-020-00258-7.
- Wang M, Zhao Y, Hu W, Zhao D, Zhang Y, Wang T, et al. Treatment of COVID-19 patients with prolonged post-symptomatic viral shedding with leflunomide -- a singlecenter, randomized, controlled clinical trial [Internet]. Clin Infect Dis 2020; ciaa1417. Available from: <u>https://doi.org/10.1093/cid/ciaa1417</u>.



- 173. Zelalem Temesgen, Charles D. Burger, Jason Baker, Christopher Polk, Claudia Libertin, Colleen Kelley, et al. Lenzilumab Efficacy and Safety in Newly Hospitalized COVID-19 Subjects: Results from the Live-Air Phase 3 Randomized Double-Blind Placebo-Controlled Trial. medRxiv [Internet]. 2021; Available from: http://www.epistemonikos.org/documents/73286a51e37cadf3c26d795dbfffda4125c0f6c0
- 174. Roostaei A, Meybodi Z, Mosavinasab S, Karimzadeh I, Sahebnasagh A, Gholinataj M, et al. Efficacy and Safety of Levamisole Treatment in Clinical Presentations of Patients With COVID-19: A Double-Blind, Randomized, Controlled Trial. ResearchSquare [Internet]. 2021.
- 175. Cao B, Wang Y, Wen D, Liu W, Wang J, Fan G, et al. A trial of lopinavirritonavir in adults hospitalized with severe Covid-19. N Engl J Med 2020; 382(19): 1787–99. Available from: https://doi.org/10.1056/NEJMoa2001282.
- 176. Li Y, Xie Z, Lin W, Cai W, Wen C, Guan Y, et al. Efficacy and safety of lopinavir/ritonavir or arbidol in adult patients with mild/moderate COVID-19: an exploratory randomized controlled trial [Internet]. Clin Advance 2020, published online 4 May 2020. Available from: https://doi.org/10.1016/j.medj.2020.04.001.
- 177. RECOVERY Collaborative Group. Lopinavir–ritonavir in patients admitted to hospital with COVID-19 (RECOVERY): a randomised, controlled, open-label, platform trial. Lancet 2020; 396 (10259): 1345-52. Available from: https://doi.org/10.1016/S0140-6736(20)32013-4.
- 178. Zheng F, Zhou Y, Zhou Z, Ye F, Huang B, Huang Y, et al. A novel protein drug, novaferon, as the potential antiviral drug for COVID-19 [Preprint]. MedRxiv 2020. Available from: https://doi.org/10.1101/2020.04.24.20077735.
- 179. Chen Y-K, Huang Y-Q, Tang S-Q, Xu X-L, Zeng Y-M, He X-Q, et al. Comparative effectiveness and safety of ribavirin plus interferon-alpha, lopinavir/ritonavir plus interferon-alpha and ribavirin plus lopinavir/ritonavir plus interferon-alpha in patients with mild to moderate novel coronavirus pneumonia: results of a randomized, open-labeled prospective study [Preprint]. 2020. Available from SSRN: <u>https://doi.org/10.2139/ssrn.3576905</u>.
- 180. Shahnaz Sali, Davood Yadegarinia, Sara Abolghasemi, Shabnam Tehrani, Babak Gharaei, Neda Khabiri, et al. Comparison of the Efficacy of Sofosbuvir and Kaletra on





Outcome of Covid-19. Is Sofosbuvir A Potential Treatment For COVID-19? Novelty in Biomedicine [Internet]. 2021

- 181. Purwati, Budiono, Rachman BE, Yulistiani, Miatmoko A, Nasronudin, et al. A Randomized, Double-Blind, Multicenter Clinical Study Comparing the Efficacy and Safety of a Drug Combination of Lopinavir/Ritonavir-Azithromycin, Lopinavir/Ritonavir-Doxycycline, and Azithromycin-Hydroxychloroquine for Patients Diagnosed with Mild to Moderate COVID-19 Infections. Huyut Z, editor. Biochemistry Research International. 2021 Feb 9;2021:1–12.
- 182. Kasgari HA, Moradi S, Shabani AM, Babamahmoodi F, Badabi ARD, Davoudi L, et al. Evaluation of the efficacy of sofosbuvir plus daclatasvir in combination with ribavirin for hospitalized COVID-19 patients with moderate disease compared with standard care: a single-centre, randomized controlled trial. J Antimicrob Chemother 2020; 75(11):3373-78. Available from: <u>https://doi.org/10.1093/jac/dkaa332</u>.
- 183. Yadollahzadeh M, Eskandari M, Roham M, Zamani F, Laali A, Kalantari S, et al. Evaluation of Sovodak (Sofosbuvir/Daclatasvir) Treatment Outcome in COVID-19 Patient's Compared with Kaletra (Lopinavir/ritonavir): a Randomized Clinical Trial [Internet]. In Review; 2021 Mar [cited 2021 Mar 25]. Available from: <u>https://www.researchsquare.com/article/rs-257762/v1</u>
- 184. Cremer PC, Abbate A, Hudock K, McWilliams C, Mehta J, Chang SY, et al. Mavrilimumab in patients with severe COVID-19 pneumonia and systemic hyperinflammation (MASH-COVID): an investigator initiated, multicentre, double-blind, randomised, placebo-controlled trial. The Lancet Rheumatology. 2021 Mar;S2665991321000709.
- 185. Farnoosh G, Akbariqomi M, Badri T, Bagheri M, Izadi M, Saeedi-Boroujeni A, et al. Efficacy of a Low Dose of Melatonin as an Adjunctive Therapy in Hospitalized Patients with COVID-19: A Randomized, Double-blind Clinical Trial [Internet]. Preprints; 2020 Dec [cited 2021 Feb 14]. Available from: https://www.authorea.com/users/381612/articles/497517-efficacy-of-a-low-dose-ofmelatonin-as-an-adjunctive-therapy-in-hospitalized-patients-with-covid-19-arandomized-double-blind-clinicaltrial?commit=5be3e7266256468d59e81ff82a1b125710ba7459



- 186. Shu L, Niu C, Li R, Huang T, Wang Y, Huang M, et al. Treatment of severe COVID-19 with human umbilical cord mesenchymal stem cells. Stem Cell Res Ther 2020;11(1):361. Available from: https://doi.org/10.1186/s13287-020-01875-5.
- 187. Shi L, Huang H, Lu X, Yan X, Jiang X, Xu R, et al. Treatment with human umbilical cord-derived mesenchymal stem cells for COVID-19 patients with lung damage: a randomised, double-blind, placebo controlled phase 2 trial [Preprint]. MedRxiv 2020. Available from: https://doi.org/10.1101/2020.10.15.20213553.
- 188. Lanzoni G, Linetsky E, Correa D, Cayetano SM, Marttos AC, Alvarez RA, et al. Umbilical cord mesenchymal stem cells for COVID-19 ARDS: a double blind, phase 1/2a, randomized controlled trial [Preprint]. 2020. Available from SSRN: <u>https://doi.org/10.2139/ssrn.3696875</u>.
- Borges M, Borges M, Borges J, Bastidas R. Estudio Experimental: Manejo Del Metisoprinol en Pacientes con COVID-19. uct. 2020 Aug 10;24(103):41–50.
- 190. Painter WP, Holman W, Bush JA, Almazedi F, Malik H, Eraut NCJE, et al. Human Safety, Tolerability, and Pharmacokinetics of a Novel Broad-Spectrum Oral Antiviral Compound, Molnupiravir, with Activity Against SARS-CoV-2 [Internet]. Infectious Diseases (except HIV/AIDS); 2020 Dec [cited 2020 Dec 30]. Available from: http://medrxiv.org/lookup/doi/10.1101/2020.12.10.20235747
- 191. Mukhtar K, Qassim S, DanJuma MI, Mohamedali M, Al Farhan H, Khudair MF, El Tayeh AR, et al. On the Possible Beneficial Role for the Regular Use of Potent Mouthwash Solutions as a Preventive Measure for COVID19 Transmission; Invoking the Evolutionary Biology and Game Theory. [Preprint] 2020. https://doi.org/10.1101/2020.11.27.20234997.
- 192. Azmawati MN, Baharom N, Wan Sulaiman W, Rashid ZZ, Wong KK, Ali UK, Othman SN, et al. Early viral clearance among COVID-19 patients when gargling with povidone-iodine and essential oils: A pilot clinical trial. [Preprint] 2020. <u>https://doi.org/10.1101/2020.09.07.20180448</u>.
- 193. Guenezan J, Garcia M, Strasters D, Jousselin C, Lévêque N, Frasca D, et al. Povidone Iodine Mouthwash, Gargle, and Nasal Spray to Reduce Nasopharyngeal Viral Load in Patients With COVID-19: A Randomized Clinical Trial. JAMA Otolaryngol Head Neck Surg [Internet]. 2021 Feb 4 [cited 2021 Feb 14]; Available from: <u>https://jamanetwork.com/journals/jamaotolaryngology/fullarticle/2775984</u>



World Health Organization

- 194. Elzein R, Abdel-Sater F, Fakhreddine S, Hanna PA, Feghali R, Hamad H, et al. In vivo evaluation of the virucidal efficacy of Chlorhexidine and Povidone-iodine mouthwashes against salivary SARS-CoV-2 [Internet]. Infectious Diseases (except HIV/AIDS); 2021 Mar [cited 2021 Mar 22]. Available from: http://medrxiv.org/lookup/doi/10.1101/2021.03.07.21252302
- 195. Santos PS da S, Orcina B da F, Machado RRG, Vilhena FV, Alves LM da C, Zangrando MSR, et al. Beneficial effects of a mouthwash containing an antiviral phthalocyanine derivative on the length of hospital stay for COVID-19 [Internet]. In Review; 2021 Mar [cited 2021 Mar 23]. Available from: <u>https://www.researchsquare.com/article/rs-330173/v1</u>
- 196. Carrouel, Valette, Gadea, Esparcieux, Illes, Langlois, et al. Use of an antiviral mouthwash as an additional barrier measure in the SARS-CoV-2 transmission in adults with asymptomatic to mild COVID-19: A multicenter, randomized, double-blind controlled trial [Internet]. In Review; 2021 Mar [cited 2021 Mar 25]. Available from: https://www.researchsquare.com/article/rs-315468/v1
- Huang YH, Huang JT. Use of chlorhexidine to eradicate oropharyngeal SARS-CoV-2 in COVID-19 patients. J Med Virol. 2021 Apr;jmv.26954.
- 198. Alencar JCG de, Moreira CdL, Müller AD, Chaves CE, Fukuhara MA, Silva EA da, Miyamoto MdFS, et al. Double-blind, randomized, placebo-controlled trial with N-acetylcysteine for treatment of Severe Acute Respiratory Syndrome caused by COVID-19. Clin Infect Dis 2020: ciaa1443. Available from: https://doi.org/10.1093/cid/ciaa1443.
- 199. Gaynitdinova VV, Avdeev SN, Merzhoeva ZM, Berikkhanov ZG-M, Medvedeva IV, Gorbacheva TL. N-acetylcysteine as a part of complex treatment of moderate COVID-associated pneumonia. Pul'monologiâ (Mosk). 2021 Feb 19;31(1):21–9.
- 200. Kimura KS, Freeman MH, Wessinger BC, Gupta V, Sheng Q, Huang LC, et al. Interim analysis of an open-label randomized controlled trial evaluating nasal irrigations in non-hospitalized patients with COVID-19. Int Forum Allergy Rhinol 2020;10(12):1325-28. Available from: <u>https://doi.org/10.1002/alr.22703</u>.
- 201. Nesari TM, Bhardwaj A, ShriKrishna R, Ruknuddin G, Ghildiyal S, Das A, et al. Neem (Azadirachta Indica A. Juss) Capsules for Prophylaxis of COVID-19 Infection: A Pilot, Double-Blind, Randomized Controlled Trial. Altern Ther Health Med. 2021 Apr 23;
- 202. Rocco PRM, Silva PL, Cruz FF, Junior MACM, Tierno PFGMM, Moura MA, et al. Early use of nitazoxanide in mild COVID-19 disease: randomized, placebo-controlled



on World Health

trial [Preprint]. MedRxiv 2020. Available from: https://doi.org/10.1101/2020.10.21.20217208.

- 203. Vinicius Fontanesi Blum, Sérgio Cimerman, James R. Hunter, Paulo Tierno, Acioly Lacerda, Alexandre Soeiro, et al. Nitazoxanide In Vitro Efficacy Against SARS CoV-2 and In Vivo Superiority to Placebo to Treat Moderate COVID-19 – A Phase 2 Randomized Double-Blind Clinical Trial. SSRN [Internet]. 2021
- 204. Silva M, Espejo A, L Pereyra M, Lynch M, Thompson M, Taconelli H, et al. Efficacy of Nitazoxanide in reducing the viral load in COVID-19 patients. Randomized, placebo-controlled, single-blinded, parallel group, pilot study. [Internet]. Infectious Diseases (except HIV/AIDS); 2021 Mar [cited 2021 Mar 8]. Available from: <u>http://medrxiv.org/lookup/doi/10.1101/2021.03.03.21252509</u>
- 205. Rossignol J-F, Bardin MC, Oaks JB, Bostick BG, Vora KN, Fulgencio J, et al. Early treatment with nitazoxanide prevents worsening of mild and moderate COVID-19 and subsequent hospitalization [Internet]. Infectious Diseases (except HIV/AIDS); 2021 Apr [cited 2021 Apr 29]. Available from:

http://medrxiv.org/lookup/doi/10.1101/2021.04.19.21255441

- 206. Moni M, Madathil T, Sathyapalan DT, Menon V, Gutjahr G, Edathadathil F, et al. A Feasibility Trial to Evaluate the Composite Efficacy of Inhaled Nitric Oxide in the Treatment of Covid 19 Pneumonia : Impact on Viral Load and Clinical Outcomes [Internet]. Infectious Diseases (except HIV/AIDS); 2021 Apr [cited 2021 May 5]. Available from: http://medrxiv.org/lookup/doi/10.1101/2021.04.15.21255300
- 207. Eilidh B, Barlow-Pay F, Short R, Vilches-Moraga A, Price A, McGovern A, et al. Prior routine use of non-steroidal anti-inflammatory drugs (NSAIDs) and important outcomes in hospitalised patients with COVID-19. J Clin Med 2020;9(8):2586. Available from: https://doi.org/10.3390/jcm9082586.
- 208. Jeong HE, Lee H, Shin HJ, Choe YJ, Filion KB, Shin J-Y. Association between NSAIDs use and adverse clinical outcomes among adults hospitalised with COVID-19 in South Korea: a nationwide study [Preprint] MedRxiv 2020. Available from: https://doi.org/10.1101/2020.06.01.20119768.
- 209. Lund LC, Kristensen KB, Reilev M, Christensen S, Thomsen RW, Christiansen CF, et al. Adverse outcomes and mortality in users of non-steroidal anti-inflammatory drugs who tested positive for SARS-CoV-2: a Danish nationwide cohort study. PLOS Med 2020;17(9):e1003308. Available from: https://doi.org/10.1371/journal.pmed.1003308.
- 210. Rinott E, Kozer E, Shapira Y, Bar-Haim A, Youngster I. Ibuprofen use and clinical outcomes in COVID-19 patients. Clin Microbiol Infect 2020;26(9):1259.e5-1259.e7. Available from: https://doi.org/10.1016/j.cmi.2020.06.003.



World Health Organization

- 211. Wong AYS, MacKenna B, Morton C, Schultze A, Walker AJ, Bhaskaran K, et al. OpenSAFELY: do adults prescribed non-steroidal anti-inflammatory drugs have an increased risk of death from COVID-19? [Preprint]. MedRxiv 2020. Available from: https://doi.org/10.1101/2020.08.12.20171405.
- 212. Imam Z, Odish F, Gill I, O'Connor D, Armstrong J, Vanood A, et al. Older age and comorbidity are independent mortality predictors in a large cohort of 1305 COVID-19 patients in Michigan, United States. J Intern Med 2020;288(4):469–76. Available from: https://doi.org/10.1111/joim.13119.
- Esba LCA, Alqahtani RA, Thomas A, Shamas N, Alswaidan L, Mardawi G.
 Ibuprofen and NSAIDs use in COVID-19 infected patients is not associated with worse outcomes [Preprint]. ResearchSquare 2020. Available from: https://doi.org/10.21203/rs.3.rs-85148/v1.
- 214. Mohsen Sedighiyan, Hamed Abdollahi, Elmira Karimi, Mostafa Badeli, Reza Erfanian, Shima Raeesi, et al. Omega-3 polyunsaturated fatty acids supplementation improve clinical symptoms in patients with covid-19: A randomized clinical trial. Authorea [Internet]. 2021.
- 215. Doaei S, Gholami S, Rastgoo S, Gholamalizadeh M, Bourbour F, Bagheri SE, et al. The effect of omega-3 fatty acid supplementation on clinical and biochemical parameters of critically ill patients with COVID-19: a randomized clinical trial. J Transl Med. 2021 Dec;19(1):128.
- 216. Patel J, Beishuizen A, Ruiz XB, Boughanmi H, Cahn A, Criner GJ, et al. A Randomized Trial of Otilimab in Severe COVID-19 Pneumonia (OSCAR) [Internet]. Intensive Care and Critical Care Medicine; 2021 Apr [cited 2021 Apr 28]. Available from: http://medrxiv.org/lookup/doi/10.1101/2021.04.14.21255475
- 217. Araimo F, Imperiale C, Tordiglione P, Ceccarelli G, Borrazzo C, Alessandri F, et al. Ozone as adjuvant support in the treatment of COVID-19: a preliminary report of probiozovid trial [Preprint] J Med Virol 2020: jmv.26636. Available from: https://doi.org/10.1002/jmv.26636.
- 218. Shah M, Captain J, Vaidya V, Kulkarni A, Valsangkar K, Nair PMK, et al. Safety and efficacy of ozone therapy in mild to moderate COVID-19 patients: A phase 1/11 randomized control trial (SEOT study). International Immunopharmacology. 2021 Feb;91:107301.
- 219. Pandit A, Bhalani N, Bhushan BLS, Koradia P, Gargiya S, Bhomia V, et al. Efficacy and Safety of Pegylated Interferon alfa-2b in Moderate COVID-19: A phase II, randomized, controlled, open-label study. International Journal of Infectious Diseases. 2021 Mar;S1201971221002320.





- 220. Feld JJ, Kandel C, Biondi MJ, Kozak RA, Zahoor MA, Lemieux C, et al. Peginterferon-lambda for the treatment of COVID-19 in outpatients [Preprint]. MedRxiv 2020. Available from: https://doi.org/10.1101/2020.11.09.20228098.
- Jagannathan P, Andrews J, Bonilla H, Hedlin H, Jacobson K, Balasubramanian V, et al. Peginterferon lambda-1a for treatment of outpatients with uncomplicated COVID-19: a randomized placebo-controlled trial [Preprint]. MedRxiv 2020. Available from: https://doi.org/10.1101/2020.11.18.20234161.
- 222. Maldonado V, Hernandez-Ramírez C, Oliva-Pérez EA, Sánchez-Martínez CO, Pimentel-González JF, Molina-Sánchez JR, Jiménez-Villalba YZ, Chávez-Alderete J, and Loza-Mejía MA. Pentoxifylline Decreases Serum LDH Levels and Increases Lymphocyte Count in COVID-19 Patients: Results from an External Pilot Study. *International Immunopharmacology 2020.* 90 (January): 107209. <u>https://doi.org/10.1016/j.intimp.2020.107209</u>.
- 223. Lattmann E, Bhalerao P, ShashiBhushan B, Nargundkar N, Lattmann P, Pillai KS, et al. Randomized, Comparative, Clinical Trial to Evaluate Efficacy and Safety of PNB001 in Moderate COVID-19 Patients [Internet]. Infectious Diseases (except HIV/AIDS); 2021 Apr [cited 2021 May 3]. Available from: http://medrxiv.org/lookup/doi/10.1101/2021.04.16.21255256
- 224. Ghandehari S, Matusov Y, Pepkowitz S, Stein D, Kaderi T, Narayanan D, et al. Progesterone in addition to standard of care versus standard of care alone in the treatment of men admitted to the hospital with moderate to severe COVID-19: a randomised control phase 1 trial [Preprint]. 2020. Available from SSRN: https://doi.org/10.2139/ssrn.3709835.
- 225. Sigamani A, Shetty Madhavi S, Sudhishma RM, Chugani A, Chen-Walden H, Kutty T, and Platt D. Galectin Antagonist Use in Mild Cases of SARS-CoV-2 Cases; Pilot Feasibility Randomised, Open Label, Controlled Trial. [Preprint] 2020. <u>https://doi.org/10.1101/2020.12.03.20238840</u>.
- 226. Marcelo Augusto Duarte Silveira, David De Jong, Erica Batista dos Santos Galvao, Juliana Caldas Ribeiro, Thiago Cerqueira Silva, Andresa Aparecida Berretta, et al. Efficacy of propolis as an adjunct treatment for hospitalized COVID-19 patients: a randomized, controlled clinical trial. medRxiv [Internet]. 2021.
- 227. Cadegiani F, McCoy J, Wambier C, Kovacevic M, Shapiro J, Sinclair R, et al. Proxalutamide (GT0918) Reduces the Rate of Hospitalization and Death in COVID-19





Male Patients: A Randomized Double-Blinded Placebo-Controlled Trial. ResearchSquare [Internet]. 2020.

- 228. Cadegiani FA, McCoy J, Gustavo Wambier C, Vaño-Galván S, Shapiro J, Tosti A, et al. Proxalutamide Significantly Accelerates Viral Clearance and Reduces Time to Clinical Remission in Patients with Mild to Moderate COVID-19: Results from a Randomized, Double-Blinded, Placebo-Controlled Trial. Cureus [Internet]. 2021 Feb 22 [cited 2021 Mar 4]
- 229. Fragoso-Saavedra S, Núñez I, Audelo-Cruz BM, Arias-Martínez S, Manzur-Sandoval D, Quintero-Villegas A, et al. Pyridostigmine in adults with severe SARS-CoV-2 infection: the PISCO trial [Internet]. Infectious Diseases (except HIV/AIDS); 2021 Apr [cited 2021 May 4]. Available from:

http://medrxiv.org/lookup/doi/10.1101/2021.04.28.21255834

- 230. Onal H, Arslan B, Ergun NU, Topuz S, Semerci SY, Kurnaz M, et al. Treatment of COVID-19 Patients with Quercetin: A Prospective, Single - Centre, Randomized, Controlled Trial [Internet]. Preprints; 2021 Jan [cited 2021 Jan 27].
- 231. Amat-Santos IJ, Santos-Martinez S, López-Otero D, Nombela-Franco L, Gutiérrez-Ibanes E, Del Valle R, et al. Ramipril in high risk patients with COVID-19. J Am Coll Cardiol 2020;76(3):268–76. Available from: https://doi.org/10.1016/j.jacc.2020.05.040.
- 232. Li C, Luo F, Liu C, Xiong N, Xu Z, Zhang W, et al. Effect of a genetically engineered interferon-alpha versus traditional interferon-alpha in the treatment of moderate-to-severe COVID-19: a randomised clinical trial. Annals of Medicine. 2021 Jan 1;53(1):391–401.
- 233. Weinreich DM, Sivapalasingam S, Norton T, Ali S, Gao H, Bhore R, et al. REGN-COV2, a Neutralizing Antibody Cocktail, in Outpatients with Covid-19. N Engl J Med. 2020 Dec 17;NEJMoa2035002.
- 234. Eom JS, Ison M, Streinu-Cercel A, Săndulescu O, Preotescu L-L, Kim Y-S, et al. Efficacy and safety of CT-P59 plus standard of care: a phase 2/3 randomized, doubleblind, placebo-controlled trial in outpatients with mild-to-moderate SARS-CoV-2 infection [Internet]. In Review; 2021 Mar [cited 2021 Mar 24]. Available from: https://www.researchsquare.com/article/rs-296518/v1



- 235. Beigel JH, Tomashek KM, Dodd LE, Mehta AK, Zingman BS, Kalil AC, et al. Remdesivir for the treatment of COVID-19 — final report. N Engl J Med 2020;383:1813-26. Available from: https://doi.org/10.1056/NEJMoa2007764.
- 236. Goldman JD, Lye DCB, Hui DS, Marks KM, Bruno R, Montejano R, et al. Remdesivir for 5 or 10 days in patients with severe COVID-19. N Engl J Med 2020;383:1827-37. Available from: https://doi.org/10.1056/NEJMoa2015301.
- 237. Wang Y, Zhang D, Du G, Du R, Zhao J, Jin Y, et al. Remdesivir in adults with severe COVID-19: a randomised, double-blind, placebo-controlled, multicentre trial. Lancet 2020;395(10236):1569–78. Available from: https://doi.org/10.1016/S0140-6736(20)31022-9.
- 238. Spinner CD, Gottlieb RL, Criner GJ, Arribas López JR, Cattelan AM, Viladomiu AS, et al. Effect of remdesivir vs standard care on clinical status at 11 days in patients with moderate COVID-19: a randomized clinical trial. JAMA 2020;324(11):1048-57. Available from: <u>https://doi.org/10.1001/jama.2020.16349</u>.
- 239. Mahajan L, Singh A, Gifty. Clinical outcomes of using remdesivir in patients with moderate to severe COVID-19: A prospective randomised study. Indian J Anaesth. 2021;65(13):41.
- 240. Cheng L-l, Guan W-j, Duan C-y, Zhang N-f, Lei C-l, Hu Y, et al. Effect of recombinant human granulocyte colony–stimulating factor for patients with coronavirus disease 2019 (COVID-19) and lymphopenia: a randomized clinical trial. JAMA Intern Med 2020; published online 10 September 2020. Available from: https://doi.org/10.1001/jamainternmed.2020.5503.
- 241. Hung IF, Lung KC, Tso EY, Liu R, Chung TW, Chu MY, et al. Triple combination of interferon beta-1b, lopinavir-ritonavir, and ribavirin in the treatment of patients admitted to hospital with COVID-19: an open-label, randomised, phase 2 trial. Lancet 2020;395(10238):1695–1704. Available from: https://doi.org/10.1016/S0140-6736(20)31042-4.
- 242. Cao Y, Wei J, Zou L, Jiang T, Wang G, Chen L, et al. Ruxolitinib in treatment of severe coronavirus disease 2019 (COVID-19): a multicenter, single-blind, randomized controlled trial. J Allergy Clin Immunol 2020;146(1):137-46.E3. Available from: <u>https://doi.org/10.1016/j.jaci.2020.05.019</u>.



- 243. The REMAP-CAP Investigators. Interleukin-6 Receptor Antagonists in Critically Ill Patients with Covid-19. N Engl J Med. 2021 Feb 25;NEJMoa2100433.
- 244. Lescure F-X, Honda H, Fowler RA, Lazar JS, Shi G, Wung P, et al. Sarilumab in patients admitted to hospital with severe or critical COVID-19: a randomised, doubleblind, placebo-controlled, phase 3 trial. The Lancet Respiratory Medicine. 2021 Mar;S2213260021000990.
- 245. Sadeghi A, Asgari AA, Norouzi A, Kheiri Z, Anushirvani A, Montazeri M, et al. Sofosbuvir and daclatasvir compared with standard of care in the treatment of patients admitted to hospital with moderate or severe coronavirus infection (COVID-19): a randomized controlled trial. J Antimicrob Chemother 2020;75(11):3379-85. Available from: https://doi.org/10.1093/jac/dkaa334.
- 246. Yakoot M, Eysa B, Gouda E, Hill A, Helmy SA, Elsayed MR, et al. Efficacy and safety of sofosbuvir/daclatasvir in the treatment of COVID-19: a randomized, controlled study [Preprint]. 2020. Available from SSRN: <u>https://doi.org/10.2139/ssrn.3705289</u>.
- 247. Roozbeh F, Saeedi M, Alizadeh-Navaei R, Hedayatizadeh-Omran A, Merat S, Wentzel H, et al. Sofosbuvir and daclatasvir for the treatment of COVID-19 outpatients: a double-blind, randomized controlled trial. Journal of Antimicrobial Chemotherapy. 2020 Dec 18;dkaa501.
- 248. Mobarak S, Salasi M, Hormati A, Khodadadi J, Ziaee M, Abedi F, et al. Evaluation of the Effect of Sofosbuvir and Daclatasvir in Hospitalised COVID-19 Patients: A Randomized Double-Blind Clinical Trial (DISCOVER). SSRN Journal [Internet]. 2021 [cited 2021 Mar 24]; Available from: https://www.ssrn.com/abstract=3792895
- 249. Alavi-moghaddam M, Haghighi M, Sabaghian T, Soroureddin Z, Chaboki BG. Safety and Efficacy of Sofosbuvir in Hospitalized Adult Patients with SARS-CoV-2: A Preliminary Report. SSRN Journal [Internet]. 2021 [cited 2021 Mar 24]; Available from: https://www.ssrn.com/abstract=3790463
- 250. Khalili H, Nourian A, Ahmadinejad Z, Emadi Kouchak H, Jafari S, Dehghan Manshadi SA, et al. Efficacy and safety of sofosbuvir/ ledipasvir in treatment of patients with COVID-19; A randomized clinical trial. Acta Biomed. 2020 Nov 10;91(4):e2020102.





- 251. GLUCOCOVID investigators, Corral-Gudino L, Bahamonde A, Arnaiz-Revillas F, Gómez-Barquero J, Abadía-Otero J, et al. Methylprednisolone in adults hospitalized with COVID-19 pneumonia: An open-label randomized trial (GLUCOCOVID). Wien Klin Wochenschr [Internet]. 2021 Feb 3 [cited 2021 Feb 11]; Available from: http://link.springer.com/10.1007/s00508-020-01805-8
- 252. Jeronimo CMP, Farias MEL, Almeida Val FF, Sampaio VS, Alexandre MAA, Melo GC, et al. Methylprednisolone as adjunctive therapy for patients hospitalized with COVID-19 (metcovid): a randomised, double-blind, phase IIb, placebo-controlled trial. Clin Infect Dis 2020: ciaa1177. Available from: https://doi.org/10.1093/cid/ciaa1177.
- 253. Horby P, Lim WS, Emberson J, Mafham M, Bell J, Linsell L, et al. Effect of dexamethasone in hospitalized patients with COVID-19: preliminary report [Preprint] MedRxiv 2020. Available from: https://doi.org/10.1101/2020.06.22.20137273.
- 254. The WHO Rapid Evidence Appraisal for COVID-19 Therapies (REACT) Working Group. Association between administration of systemic corticosteroids and mortality among critically ill patients with COVID-19: a meta-analysis. JAMA 2020;324:1330-41. Available from: https://doi.org/10.1001/jama.2020.17023.
- 255. Tomazini BM, Maia IS, Cavalcanti AB, Berwanger O, Rosa RG, Veiga VC, et al. Effect of dexamethasone on days alive and ventilator-free in patients with moderate or severe acute respiratory distress syndrome and COVID-19: the CoDEX randomized clinical trial. JAMA 2020; 324(13):1307-16. Available from: https://doi.org/10.1001/jama.2020.17021.
- 256. The Writing Committee for the REMAP-CAP Investigators, et al. Effect of hydrocortisone on mortality and organ support in patients with severe COVID-19: the REMAP-CAP COVID-19 corticosteroid domain randomized clinical trial. JAMA 2020; 324(13):1317-29. https://doi.org/10.1001/jama.2020.17022.
- 257. Dequin P-F, Heming N, Meziani F, Plantefève G, Voiriot G, Badié J, et al. Effect of hydrocortisone on 21-day mortality or respiratory support among critically ill patients with COVID-19: a randomized clinical trial. JAMA 2020;324(13):1298-1306. Available from: https://doi.org/10.1001/jama.2020.16761.
- 258. Farahani RH, Mosaed R, Nezami-Asl A, Chamanara N, Soleiman-Meigooni S, Kalantar S, et al. Evaluation of the efficacy of methylprednisolone pulse therapy in treatment of Covid-19 adult patients with severe respiratory failure: randomized, clinical



trial [Preprint]. ResearchSquare 2020. Available from: https://doi.org/10.21203/rs.3.rs-66909/v1.

- 259. Edalatifard M, Akhtari M, Salehi M, Naderi Z, Jamshidi A, Mostafaei S, et al. Intravenous methylprednisolone pulse as a treatment for hospitalised severe COVID-19 patients: results from a randomised controlled clinical trial [Preprint]. Eur Respir J 2020; published online 17 September 2020. Available from: https://doi.org/10.1183/13993003.02808-2020.
- 260. Tang X, Feng Y-M, Ni J-X, Zhang J-Y, Liu L-M, Hu K, et al. Early Use of Corticosteroid May Prolong SARS-CoV-2 Shedding in Non-Intensive Care Unit Patients with COVID-19 Pneumonia: A Multicenter, Single-Blind, Randomized Control Trial. Respiration. 2021 Jan 22;1–11.
- 261. Jamaati H, Hashemian SM, Farzanegan B, Malekmohammad M, Tabarsi P, Marjani M, et al. No clinical benefit of high dose corticosteroid administration in patients with COVID-19: A preliminary report of a randomized clinical trial. European Journal of Pharmacology. 2021 Apr;897:173947.
- 262. Rashad A, Mousa S, Nafady-Hego H, Nafady A, Elgendy H. Short term survival of critically ill COVID-19 Egyptian patients on assisted ventilation treated by either Dexamethasone or Tocilizumab. Sci Rep. 2021 Dec;11(1):8816.
- 263. Ranjbar K, Shahriarirad R, Erfani A, Khodamoradi Z, Saadi MHG, Mirahmadizadeh A, et al. Methylprednisolone or Dexamethasone, Which One Is the Superior Corticosteroid in the Treatment of Hospitalized COVID-19 Patients: A Triple-Blinded Randomized Controlled Trial [Internet]. In Review; 2021 Feb [cited 2021 Feb 14]. Available from: <u>https://www.researchsquare.com/article/rs-148529/v1</u>
- 264. Ramakrishnan S, Nicolau DV, Langford B, Mahdi M, Jeffers H, Mwasuku C, et al. Inhaled budesonide in the treatment of early COVID-19 (STOIC): a phase 2, openlabel, randomised controlled trial. The Lancet Respiratory Medicine. 2021 Apr;S2213260021001600.
- 265. PRINCIPLE Collaborative Group, Yu L-M, Bafadhel M, Dorward J, Hayward G, Saville BR, et al. Inhaled budesonide for COVID-19 in people at higher risk of adverse outcomes in the community: interim analyses from the PRINCIPLE trial [Internet]. Primary Care Research; 2021 Apr [cited 2021 Apr 14]. Available from: http://medrxiv.org/lookup/doi/10.1101/2021.04.10.21254672



- 266. Gonzalez Ochoa AJ, Raffetto JD, Hernandez AG, Zavala NA, Gutierrez O, Vargas A, and Loustaunau J. Sulodexide in the Treatment of Patients with Early Stages of COVID-19: A Randomised Controlled Trial. *MedRxiv 2020*. <u>https://doi.org/10.1101/2020.12.04.20242073</u>.
- Singh D, Bogus M, Moskalenko V, Lord R, Moran EJ, Crater GD, et al. A phase
 2 study of the inhaled pan-JAK inhibitor TD-0903 in severe COVID-19: Part 1 [Internet].
 Respiratory Medicine; 2021 Mar [cited 2021 Mar 24]. Available from: http://medrxiv.org/lookup/doi/10.1101/2021.03.09.21252944
- 268. Duarte M, Pelorosso FG, Nicolosi L, Salgado MV, Vetulli H, Aquieri A, et al. Telmisartan for treatment of COVID-19 patients: an open randomized clinical trial – preliminary report [Preprint]. MedRxiv 2020. Available from: <u>https://doi.org/10.1101/2020.08.04.20167205</u>.
- 269. Amra B, Ashrafi F, Soltaninejad F, Feizi A, Salmasi M. Thalidomide for the treatment of severe Covid-19: A randomized clinical trial [Internet]. In Review; 2021 Apr [cited 2021 Apr 8]. Available from: <u>https://www.researchsquare.com/article/rs-379635/v1</u>
- 270. Rosas IO, Bräu N, Waters M, Go RC, Hunter BD, Bhagani S, et al. Tocilizumab in Hospitalized Patients with Severe Covid-19 Pneumonia. N Engl J Med. 2021 Feb 25;NEJMoa2028700.
- 271. Wang D, Fu B, Peng Z, Yang D, Han M, Li M, et al. Tocilizumab ameliorates the hypoxia in COVID-19 moderate patients with bilateral pulmonary lesions: a randomized, controlled, open-label, multicenter trial [Preprint]. 2020. Available from SSRN: https://doi.org/10.2139/ssrn.3667681.
- 272. Salvarani C, Dolci G, Massari M, Merlo DF, Cavuto S, Savoldi L, et al. Effect of tocilizumab vs standard care on clinical worsening in patients hospitalized with COVID-19 pneumonia: a randomized clinical trial [Preprint]. JAMA Int Med 2020; published online 20 October 2020. Available from:

https://doi.org/10.1001/jamainternmed.2020.6615.

273. Stone JH, Frigault MJ, Serling-Boyd NJ, Fernandes AD, Harvey L, Foulkes AS, et al. Efficacy of tocilizumab in patients hospitalized with COVID-19 [Preprint]. N Engl J Med 2020; published online 21 October 2020. Available from: https://doi.org/10.1056/NEJMoa2028836.



- 274. Hermine O, Mariette X, Tharaux P-L, Resche-Rigon M, Porcher R, Ravaud P, and the CORIMUNO-19 Collaborative Group. Effect of tocilizumab vs usual care in adults hospitalized with COVID-19 and moderate or severe pneumonia: a randomized clinical trial [Preprint]. JAMA Int Med 2020; published online 20 October 2020. Available from: https://doi.org/10.1001/jamainternmed.2020.6820.
- 275. Salama C, Han J, Yau L, Reiss WG, Kramer B, Neidhart JD, et al. Tocilizumab in Patients Hospitalized with Covid-19 Pneumonia. N Engl J Med. 2020 Dec 17;NEJMoa2030340.
- 276. Veiga VC, Prats JAGG, Farias DLC, Rosa RG, Dourado LK, Zampieri FG, et al. Effect of tocilizumab on clinical outcomes at 15 days in patients with severe or critical coronavirus disease 2019: randomised controlled trial. BMJ. 2021 Jan 20;n84.
- 277. Horby PW, Campbell M, Staplin M, et al. Tocilizumab in patients admitted to hospital with COVID-19 (RECOVERY): a randomised, controlled, open-label, platform trial. The Lancet. 2021 May;397(10285):1637–45.
- 278. Wu X, Yu K, Wang Y, Xu W, Ma H, Hou Y, et al. Efficacy and safety of triazavirin therapy for coronavirus disease 2019: a pilot randomized controlled trial. Engineering 2020;6(10):1185-91. Available from: https://doi.org/10.1016/j.eng.2020.08.011.
- 279. Nojomi M, Yasin Z, Keyvani H, Makiani MJ, Roham M, Laali A, et al. Effect of arbidol on COVID-19: a randomized controlled trial [Preprint]. ResearchSquare 2020. Available from: https://doi.org/10.21203/rs.3.rs-78316/v1.
- 280. Yethindra V, Tagaev T, Uulu MS, Parihar Y. Efficacy of umifenovir in the treatment of mild and moderate COVID-19 patients. Int J Res Pharm Sci 2020;11(SPL1):506–09. Available from: https://doi.org/10.26452/ijrps.v11iSPL1.2839.
- 281. Ghaderkhani S, Khaneshan AS, Salami A, Alavijeh PE, Kouchak HE, Khalili H, et al. Efficacy and safety of arbidol in treatment of patients with COVID-19 infection: a randomized clinical trial [Preprint]. ResearchSquare 2020. Available from: https://doi.org/10.21203/rs.3.rs-91430/v1.
- 282. Zhang J, Rao X, Li Y, Zhu Y, Liu F, Guo G, et al. High-dose vitamin C infusion for the treatment of critically ill COVID-19 [Preprint]. ResearchSquare 2020. Available from: <u>https://doi.org/10.21203/rs.3.rs-52778/v1</u>.





- 283. Kumari P, Dembra S, Dembra P, Bhawna F, Gul A, Ali B, et al. The Role of Vitamin C as Adjuvant Therapy in COVID-19. Cureus [Internet]. 2020 Nov 30 [cited 2021 Jan 11]; Available from: <u>https://www.cureus.com/articles/45284-the-role-ofvitamin-c-as-adjuvant-therapy-in-covid-19</u>
- 284. Jamali Moghadam Siahkali S, Zarezade B, Koolaji S, Alinaghi S, Zendehdel A, Tabarestani M, et al. Safety and Effectiveness of High-Dose Vitamin C in Patients with COVID-19; A Randomized Controlled open-label Clinical Trial . ResearchSquare [Internet]. 2021.
- 285. Thomas S, Patel D, Bittel B, Wolski K, Wang Q, Kumar A, et al. Effect of High-Dose Zinc and Ascorbic Acid Supplementation vs Usual Care on Symptom Length and Reduction Among Ambulatory Patients With SARS-CoV-2 Infection: The COVID A to Z Randomized Clinical Trial. JAMA Netw Open. 2021 Feb 12;4(2):e210369.
- 286. Castillo ME, Costa LME, Barrios JMV, Díaz JFA, Miranda JL, Bouillon R, Gomez JMQ. Effect of calcifediol treatment and best available therapy versus best available therapy on intensive care unit admission and mortality among patients hospitalized for COVID-19: a pilot randomized clinical study [Preprint]. J Steroid Biochem Mol Biol 2020;203:105751. Available from: https://doi.org/10.1016/j.jsbmb.2020.105751.
- 287. Rastogi A, Bhansali A, Khare N, Suri V, Yaddanapudi N, Sachdeva N, et al. Short term, high-dose vitamin D supplementation for COVID-19 disease: a randomised, placebo-controlled, study (SHADE Study) [Preprint]. Postgrad Med J 2020; published online 12 November 2020. Available from: https://doi.org/10.1136/postgradmedj-2020-139065.
- 288. Murai IH, Fernandes AL, Sales LP, Pinto AJ, Goessler KF, Duran CSC, et al. Effect of a Single High Dose of Vitamin D3 on Hospital Length of Stay in Patients With Moderate to Severe COVID-19: A Randomized Clinical Trial. JAMA. 2021 Feb 17
- 289. Lakkireddy M, Gadiga SG, Malathi RD, Karra ML, Raju ISSVPM, Ragini, et al. Impact of Pulse D Therapy on The Inflammatory Markers in Patients With COVID-19. [Internet]. In Review; 2021 Feb [cited 2021 Mar 8]. Available from: <u>https://www.researchsquare.com/article/rs-152494/v1</u>
- 290. Gaborit B, Dailly E, Vanhove B, Josien R, Lacombe K, Dubee V, et al. Pharmacokinetics and safety of XAV-19, a swine glyco-humanized polyclonal anti-



World Health Organization

SARS-CoV-2 antibody, for COVID-19-related moderate pneumonia: a randomized, double-blind, placebo-controlled, phase IIa study [Internet]. Infectious Diseases (except HIV/AIDS); 2021 Apr [cited 2021 Apr 28]. Available from: http://medrxiv.org/lookup/doi/10.1101/2021.04.15.21255549

- 291. Hassan M, Abdelmaksoud A, Ghweil A, Rashad A, Aref Z, Khodeary A, et al. Olfactory disturbances as presenting manifestation among Egyptian patients with COVID-19: possible role of zinc [Preprint]. ResearchSquare 2020. Available from: https://doi.org/10.21203/rs.3.rs-107577/v1.
- 292. Abd-Elsalam S, Soliman S, Esmail ES, Khalaf M, Mostafa EF, Medhat MA, Ahmed OA, El Ghafar MSA, Alboraie M, and Hassany SM. Do Zinc Supplements Enhance the Clinical Efficacy of Hydroxychloroquine?: A Randomized, Multicenter Trial. *Biological Trace Element Research 2020*. <u>https://doi.org/10.1007/s12011-020-02512-1</u>.
- 293. Abdelmaksoud AA, Ghweil AA, Hassan MH, Rashad A, Khodeary A, Aref ZF, et al. Olfactory Disturbances as Presenting Manifestation Among Egyptian Patients with COVID-19: Possible Role of Zinc. Biol Trace Elem Res [Internet]. 2021 Jan 7 [cited 2021 Jan 11]; Available from: <u>http://link.springer.com/10.1007/s12011-020-02546-5</u>
- 294. Patel O, Chinni V, El-Khoury J, Perera M, Neto AS, McDonald C, et al. A pilot double-blind safety and feasibility randomised controlled trial of high-dose intravenous zinc in hospitalised COVID-19 patients. J Med Virol. 2021 Feb 25;jmv.26895.
- 295. Zhong M, Sun A, Xiao T, Yao G, Sang L, Zheng X, Zhang J, et al. A randomized, single-blind, group sequential, active-controlled study to evaluate the clinical efficacy and safety of α-lipoic acid for critically ill patients with coronavirus disease 2019 (COVID-19) [Preprint]. MedRxiv 2020. Available from: https://doi.org/10.1101/2020.04.15.20066266.



